### **FORKLIFT TRUCK ATTACHMENTS 8.2**



**Tilting Containers** 



**Containers With Drop Away Base** 22-26



**Silo Containers** 

36-37















**Snow Clearing Equipment** 



**Tipping Equipment** 



**Equipment for Forklift Forks** 



47-51

Long Material Handling

**Access Safety Platforms** 



### **EMPTYING MECHANISMS - TILTING CONTAINERS**




These Tilting Containers roll gently forward to discharge, are easy on the forklift and the skip body automatically rolls back into the loading position. An optimised load centre facilitates maximum utilisation of the forklift load capacity. The release lever activated by a pull cable is operated from the driver's seat so containers can also be emptied at height.

### Roll forward mechanism - manually activated



As well as a rolling mechanism these Tilting Containers also have an automatic release feature, activated when contact is made with the receiving skip - the container can either be set down on the rim of the skip or driven against the side wall. No pull cable is required.

#### Roll forward mechanism - automatically activated



These Tilting Containers have a low overall height but are high capacity units thanks to the compact design. An ideal dumping angle ensures the load is always fully discharged. One pull on the cable and the container is emptied in the blink of an eye! However, if a more gentle method is preferred, the container can be set down on the edge of the skip before operating the pull cable. The load is discharged by slowly raising the mast.

**Dumping mechanism** 



These containers are an economical alternative as they do not have a built-in emptying mechanism. Any number of containers – providing they are the same width – can be picked up by one and the same traverse. Containers without pins must be discharged using a forklift rotator.

#### Containers emptied using a traverse or forklift rotator



Containers emptied via a trap door are compact in design but also high capacity. An optimised load centre means maximum utilisation of the forklift load capacity. A pull cable operates the base which opens wide; thanks to the large aperture the load is fully discharged every time - even bulky materials.

### **Bottom emptying - trap door**



Manual operation

Tipping Skips and Barrow Tippers are a good choice in confined spaces or when no forklift truck is available. However, there are some limitations: this type of construction is only suitable for light-weight materials as the load is discharged manually at ground level.

### **TILTING CONTAINER TYPE EXPO®**



#### Compact, roll forward mechanism

- optimised load centre
- can be emptied at any height by cable operated from the driver's seat
- body with all-round reinforced edging
- sturdy frame with fork sleeves
- can be secured to prevent slipping and unintentional emptying
- wheels can be fitted later

#### Accessories

- 2 swivel + 2 fixed polyamide castors
   Ø 180 mm, one swivel castor with brake
   construction height 225 mm
- EXPO 150: castors Ø 100 mm
- construction height 125 mm
   galvanized lid, can be opened from both sides
- welding, oil- and watertight
- welding, oil- and watertight
   trailer coupling and towing bar

Note

other sizes available (please refer to page 10 Mini Tilting Containers)





EXPO with castors









EXPO with lid

	Volume (approx.) in m <sup>3</sup>	<b>Dimensions</b> in mm (l x w x h)	<b>Load capacity</b> in kg	Weight in kg (painted/galv.)
EXPO 150	0,15	960 x 640 x 540	750	70 / 76
EXPO 300	0,30	1260 x 770 x 835	750	112 / 121
EXPO 600	0,60	1260 x 1070 x 835	1000	131 / 141
EXPO 900	0,90	1260 x 1570 x 835	1000	165 / 178
EXPO 1200	1,20	1720 x 1070 x 1095	1500	200 / 215
EXP0 1700	1,70	1720 x 1570 x 1095	1500	240 / 258
EXP0 2100	2,10	1720 x 1870 x 1095	1500	265 / 285

Fork sleeve inside dimensions in mm

 A
 B
 C

 EXP0 150
 170
 200
 80

 EXP0 300
 300
 200
 80

 EXP0 600-2100
 600
 200
 80

Finish:	RAL 2000	RAL 3000	RAL 5012	RAL 6011	RAL 7005	hot-dip galvanized

### **TILTING CONTAINER TYPE AK**



### Tilting Container, roll forward mechanism

- optimised load centre
- can be emptied at any height by cable operated from the driver's seat
- body with all-round reinforced edging
- sturdy frame with fork sleeves
- suitable for pallet trucks
- can be secured to prevent slipping and unintentional emptying
- wheels can be fitted later

### Accessories

- 2 swivel + 2 fixed polyamide castors
   Ø 180 mm, one swivel castor with brake
   construction height 225 mm
- galvanized lid, can be opened from both sides
- welding, oil- and watertight
- mesh extender frame to increase the volume
- trailer coupling and towing bar



AK with castors



AK with lid



AK with mesh extender frame



Load capacity Volume Weight Dimensions (approx.) in m<sup>3</sup> in mm (I x w x h) in kg in kg (painted/galv.) AK 50 169 / 182 0,50 1420 x 1008 x 1070 1000 AK 75 0,75 1420 x 1190 x 1070 1000 187 / 202 AK 100 1,00 1420 x 1560 x 1070 1000 218/235 B C A AK 150 1,50 1420 x 2280 x 1070 1000 262 / 282 AK 50-150 600 200 91

Finish:

### **AUTOMATIC TILTING CONTAINER TYPE 4A**



# Automatically activated roll forward mechanism

- 3 automatic release points mean the content can be emptied at 3 different positions over the container
- automatic locking feature to prevent the container from slipping forward
- safety feature to prevent unintentional emptying
- optimised load centre
- body with all-round reinforced edging
- sturdy frame with fork sleeves


### Accessories

- galvanized lid, can be opened from both sides
- welding, oil and watertight





... drive the forks in



Volume

(approx.) in m<sup>3</sup>

0,60

0,90

1,20

... 3 automatic release points

4A 600

4A 900

4A 1200



... automatic locking feature



Emptied by activating release point 1

Dimensions

in mm (I x w x h)

1485 x 1095 x 865

1485 x 1570 x 865

1920 x 1095 x 1125



4A with a lid



Emptied by activating release point 2

Weight

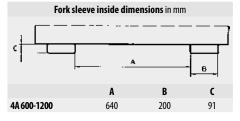
in kg (painted/galv.) 161 / 174

204 / 220

232/250



Emptied by activating release point 3



Finish:	RAL 2000	RAL 3000	RAL 5012	RAL 6011	RAL 7005	hot-dip galvanized

Load capacity

in kg

1000

1000

### **TILTING CONTAINER TYPE 3S**





/////

3S, ready to empty forwards

3S, ready to empty to the left



3S, ready to empty to the right



S3S with castors

Load capacity

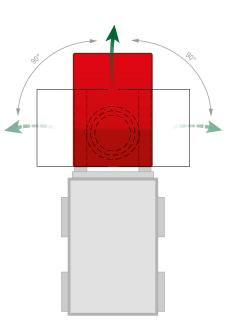
in kg

750

1000

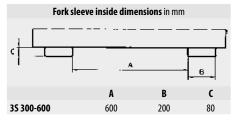
# A Tilting Container that can be emptied in three directions

- easy to set in the emptying direction required - forwards, to the left or to the right
- can be emptied at any height by cable operated from the driver's seat
- body with all-round reinforced edging
- sturdy frame with fork sleeves
- can be secured to prevent slipping and unintentional emptying
- wheels can be fitted later



### Accessories

- 2 swivel + 2 fixed polyamide castors
   Ø 180 mm, one swivel castor with brake
   construction height 225 mm
- galvanized lid, can be opened from both sides



Finish:		RAL 2000	RAL 3000
3S 600	0,60	1460 x 1	070 x 890

**External dimensions** 

in mm (l x w x h)

1460 x 1010 x 890

Volume

(approx.) in m<sup>3</sup>

0,30

RAL 2000	RAL 3000	RAL 5012	

Weight

in kg (painted/galv.)

195/210

228 / 245

### **TILTING CONTAINER TYPE BKM**







# A well proven tilting container with rolling mechanism

- optimised load centre
- can be emptied at any height by cable operated from the driver's seat
- body with all-round reinforced edging
- sturdy frame with fork sleeves
- can be secured to prevent slipping and unintentional emptying
- wheels can be fitted later

#### Accessories

- 2 swivel + 2 fixed polyamide castors
   Ø 180 mm, one swivel castor with brake
   construction height 225 mm
- galvanized lid, can be opened from both sides
- welding, oil- and watertight
- pick-up for a crane
- pick-up for a trolley jack
- trailer coupling and towing bar

### Individual construction on request e.g.

Fork sleeve (hoops) inside dimensions in mm

- stainless steel
- other sizes

BKM with castors

BKM with lid



BKM with castors, trailer coupling and towing bar

	<b>Volume</b> (approx.) in m <sup>3</sup>	<b>Dimensions</b> in mm (I x w x h)	Load capacity in kg	<b>Weight</b> in kg (painted/galv.)	:	A		
BKM 30	0,30	1160 x 820 x 825	1500	115 / 125		Other dimension	ns possible	- <u>-</u> B
BKM 50	0,50	1550 x 820 x 1045	2500	168 / 181				
BKM 75	0,75	1760 x 820 x 1270	3000	224 / 241		A	В	C
BKM 100	1,00	1760 x 1060 x 1270	3000	248 / 267	BKM 30-75	225	200	80
BKM 150	1,50	1760 x 1560 x 1270	3000	365 / 393	BKM 100	410	200	80
BKM 200	2,00	1810 x 1560 x 1480	3000	387 / 417	BKM 150-200	600	200	80

 Finish:
 RAL 2000
 RAL 3000
 RAL 5012
 RAL 6011
 RAL 7005
 hot-dip galvanized

### **HEAVY DUTY TIPPER TYPE SK**





1 automatic release

2 manual release

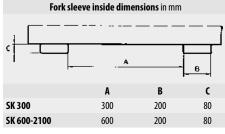


	<b>Volume</b> (approx.) in m <sup>3</sup>	<b>Dimensions</b> in mm (I x w x h)	Load capacity in kg	Weight in kg (painted/galv.)	
SK 300	0,30	1310 x 805 x 970	4000	244 / 263	
SK 600	0,60	1310 x 1105 x 970	4000	283 / 304	
SK 900	0,90	1310 x 1580 x 970	4000	328/353	
SK 1200	1,20	1755 x 1105 x 1230	4000	372 / 400	
SK 1700	1,70	1755 x 1580 x 1230	4000	431/464	
SK 2100	2,10	1755 x 1880 x 1230	4000	466 / 501	

**RAL 3000** 







#### Heavy duty tipper with automatic release

- sturdy steel construction with reinforced edging
- material strength: body wall 5 mm and fork sleeves 6 mm especially for heavy materials
- full-length fork sleeves, closed construction make the unit very sturdy
  - optimised load centre
- rolling mechanism
- emptying:

1 automatic release function activated when the release foot is set down on the container rim or



2 manual release using the pull cable

- can be secured to prevent slipping and unintentional emptying
- suitable for pallet trucks
- wheels can be fitted later

#### Accessories

2 swivel + 2 fixed polyamide castors, one swivel castor with brake – remember to check the load capacity!

Finish:

**RAL 2000** 

### **TILTING CONTAINER TYPE BK**



### The original! Roll forward mechanism

- optimised load centre
- can be emptied at any height by cable operated from the driver's seat
- body with all-round reinforced edging
- sturdy frame with fork sleeves
- can be secured to prevent slipping and unintentional emptying
- wheels can be fitted later (up to BK 120)

### **Opties**

- 2 swivel + 2 fixed polyamide castors
   Ø 180 mm, one swivel with brake
   construction height 225 mm
- galvanized lid, can be opened from both sides
- welding, oil- and watertight
- pick-up for a crane

### Individual construction on request e.g.

stainless steel





BK with castors



BK with lid



BK with pick-up for a crane

Fork sleeve (hoops) inside dimensions in mm							
	A Ather dimension	ns possible	- <u></u>				
	Α	В	C				
BK 30-50	420	200	80				
BK 80-200	600	200	80				

	Volume	Dimensions	Load capacity	Weight
	(approx.) in m <sup>3</sup>	in mm (l x w x h)	in kg	in kg (painted/galv.)
BK 30	0,30	1150 x 850 x 945	750	163 / 179
BK 50	0,50	1430 x 850 x 1070	1000	217 / 238
BK 80	0,80	1430 x 1150 x 1070	1500	245 / 269
BK 100	1,00	1430 x 1400 x 1070	2000	261 / 287
BK 120	1,20	1430 x 1650 x 1070	2000	279 / 307
BK 150	1,50	1430 x 1950 x 1070	2000	322 / 354
BK 200	2,00	1670 x 2150 x 1175	2000	391 / 430

Finish:	RAL 2000	RAL 3000	RAL 5012	RAL 6011	RAL 7005	hot-dip galvanized

### MINI TILTING CONTAINER TYPE EXPO®







EXPO 225 with castors



EXPO 150

	Volume	Dimensions	Height dumping edge	Load capacity	Weight
	(approx.) in m <sup>3</sup>	in mm (l x w x h)	in mm	in kg	in kg (painted/galv.)
EXPO 150	0,150	960 x 640x 540	455	750	70 / 76
EXPO 225	0,225	960 x 925 x 540	455	750	82 / 89
EXPO 275	0,275	960 x 1210 x 540	455	750	90 / 97

### MINI SWARF CONTAINER TYPE EXPO®-E







Perforated corner sieve

	<b>Volume</b> appr. in m <sup>3</sup>	<b>Dimensions</b> in mm (I x w x h)	Height dumping edge in mm	<b>Load capacity</b> in kg	Weight in kg (painted/galv.)
EXPO-E 150	0,150	960 x 640 x 540	455	750	72 /78
EXPO-E 225	0,225	960 x 925 x 540	455	750	84 / 91
EXPO-E 275	0,275	960 x 1210 x 540	455	750	92 / 99

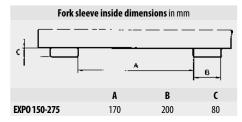
EXPO-E with castors

# Tilting Container with low structural height and rolling mechanism

- height dumping edge 455 mm
- optimised load centre
- can be emptied at any height by cable operated from the driver's seat
- body with all-round reinforced edging
- sturdy frame with fork sleeves
- can be secured to prevent slipping and unintentional emptying
- wheels can be fitted later

#### Accessories

- 2 swivel + 2 fixed polyamide castors
   Ø 100 mm, one swivel castor with brake
   construction height 125 mm
- galvanized lid, can be opened from both sides
- welding, oil- and watertight
- Note:
  - other sizes available (please refer to page 3, EXPO)



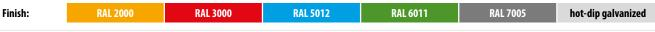
# Swarf Container, low construction height and with rolling mechanism

- perforated sieve and 1" drain-cock designed to separate liquids from solids and drain them
- welding, oil- and watertight
- height dumping edge 455 mm
- optimised load centre
- can be emptied at any height by cable operated from the driver's seat
- body with all-round reinforced edging
- sturdy frame with fork sleeves
- can be secured to prevent slipping and unintentional emptying

### Accessories

- 2 swivel + 2 fixed polyamide castors
   Ø 100 mm, one swivel castor with brake
   construction height 125 mm
- galvanized lid, can be opened from both sides

Fork sleeve inside dimensions Please see above (EXPO)



### MINI TILTING CONTAINER TYPE MGU






MGU with castors

MGU with lid

	Volume (approx.) in m <sup>3</sup>	<b>Dimensions</b> in mm (I x w x h)	Height dumping edge in mm	<b>Load capacity</b> in kg	Weight in kg (painted/galv.)
MGU 230	0,23	1385 x 680 x 450	350	750	84 / 90
MGU 270	0,27	1385 x 780 x 450	350	1000	96 / 103
MGU 460	0,46	1385 x 1280 x 450	350	1000	120 / 129
MGU 610	0,61	1385 x 1680 x 450	350	1000	138 / 148

### MINI SWARF CONTAINER TYPE SMGU







Perforated corner sieve

SMGU with castors

	Volume approx in m <sup>3</sup>	<b>Dimensions</b> in mm (I x w x h)	Height dumping edge in mm	<b>Load capacity</b> in kg	Weight in kg (painted/galv.))
SMGU 230	0,23	1385 x 680 x 450	350	750	85 / 91
SMGU 270	0,27	1385 x 780 x 450	350	1000	97 /104
SMGU 460	0,46	1385 x 1280 x 450	350	1000	121 / 130
SMGU 610	0,61	1385 x 1680 x 450	350	1000	139 / 149

### Extremely low construction height. Ideal for use under a machine.

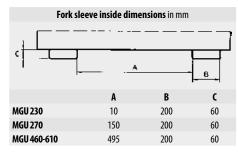
- height dumping edge 350 mm
- ideal angle for emptying
- can be emptied at any height by cable operated from the driver's seat
- body with all-round reinforced edging
- sturdy frame with fork sleeves
- can be secured to prevent slipping and unintentional emptying
- wheels can be fitted later

#### Accessories

- 2 swivel + 2 fixed polyamide castors Ø 100 mm, one swivel castor with brake
- construction height 125 mm galvanized lid, can be opened from both sides
- welding, oil- and watertight

Note:

other sizes available (please refer to pages 13 and 32, GU and SGU)



### Extremely low construction height. Ideal for use under cutting machines that create swarf.

- perforated sieve and 1" drain-cock designed to separate liquids from solids and drain them
- welding, oil- and watertight
- height dumping edge 350 mm
- ideal angle for emptying
- can be emptied at any height by cable operated from the driver's seat
- body with all-round reinforced edging
- sturdy frame with fork sleeves
- can be secured to prevent slipping and unintentional emptying

#### Accessories

- 2 swivel + 2 fixed polyamide castors Ø 100 mm, one swivel castor with brake - construction height 125 mm
- galvanized lid, can be opened from both sides

Fork sleeve inside dimensions Please see above (MGU)

11

Finish: **RAL 2000** RAL 3000 RAL 5012 RAL 6011 RAL 7005 hot-dip galvanized

### TILTING CONTAINER TYPE VD / VG





## A tilting container with a new innovative lever release mechanism

- sturdy frame with fork sleeves
- can be emptied at any height by cable operated from the driver's seat
- can be secured to prevent slipping and unintentional emptying

### Types available

### VD

- protected design
- Iow dumping edge
- profiles on both sides, running diagonally

### VG

profiles on both sides, running horizontally

### Accessories

- 2 swivel + 2 fixed polyamide castors
  - Ø 180 mm, one swivel castor with brake – construction height 225 mm
- galvanized 2-part lid, can be opened from one side
- welding, oil- and watertight
  - adjustable dumping brake






RAL 5012

VG with lid



VD with castors

### Fork sleeve inside dimensions in mm



	Volume (approx.) in m <sup>3</sup>	<b>Dimensions</b> in mm (I x w x h)	<b>Load capacity</b> in kg	Weight in kg (painted/galv.)	
VD 500	0,50	1375 x 800 x 730	750	117 / 126	•
VD 650	0,65	1445 x 800 x 890	1000	125 / 134	
VD 800	0,80	1375 x 1200 x 730	1000	137 / 147	
VD 1000	1,00	1445 x 1200 x 890	1500	151 / 162	
VG 550	0,55	1370 x 800 x 730	750	125 / 134	1
VG 700	0,70	1440 x 800 x 890	1000	133 / 143	١
VG 900	0,90	1370 x 1200 x 730	1000	150 / 161	١
VG 1100	1,10	1440 x 1200 x 890	1500	163 / 175	١

**RAL 3000** 

Finish:

**RAL 2000** 

VG

### **TILTING CONTAINER TYPE GU**



GU with castors



GU with adjustable dumping brake

### The Original - low structural height

- ideal angle for emptying
- can be emptied at any height by cable operated from the driver's seat
- body with all-round reinforced edging
- sturdy frame with fork sleeves
- can be secured to prevent slipping and unintentional emptying
- wheels can be fitted later

#### Accessories

- 2 swivel + 2 fixed polyamide castors Ø 180 mm, one swivel castor with brake - construction height 225 mm
- galvanized lid, can be opened from both sides
- pick-up for a crane, lever trolley or pallet truck
- trailer coupling and towing bar
- welding, oil- and watertight
- adjustable dumping brake (GU 500-2000)

#### Individual construction on request e.g.

- stainless steel
- adjustable dumping brake
- pick-up for bale gripper
- extender frame attached by screws to increase the volume (retrofit assembly)
- Note:

other sizes available (please refer to page 11, Mini Tilting Containers)

GU with extender frame



Trailer coupling and towing bar





Adjustable dumping brake

### Fork sleeve inside dimensions in mm

:	A Other dimension	ns possible	B
	Α	В	C
GU 300	10	200	60
GU 500	150	200	60
GU 750-2000	495	200	60

	Volume	Dimensions	Load capacity	Weight
	(approx.) in m <sup>3</sup>	in mm (l x w x h)	in kg	in kg (painted/galv.)
GU 300	0,30	1440 x 680 x 580	750	93 / 100
GU 500	0,50	1440 x 780 x 680	1000	111 / 120
GU 750	0,75	1440 x 1280 x 680	1000	139 / 150
GU 1000	1,00	1640 x 1280 x 780	1500	184 / 202
GU 1500	1,50	1640 x 1280 x 1090	1500	215 / 236
GU 2000	2,00	1640 x 1680 x 1090	1500	244 / 268

### **TILTING CONTAINER TYPE RD**



### sturdy frame, body with all-round reinforced edging

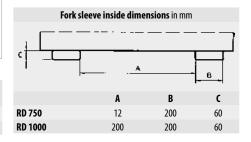
arched lid with 2 handles

Tilting Container with arched lid spring-loaded, watertight, galvanized

- can be emptied at any height by cable operated from the driver's seat
- can be secured to prevent slipping and unintentional emptying
- wheels can be fitted later

#### Accessories

- 2 swivel + 2 fixed polyamide castors
   Ø 180 mm, one swivel castor with brake
   construction height 225 mm
- welding, oil- and watertight
- adjustable dumping brake for type RD 1000
- trailer coupling and towing bar



### **TILTING CONTAINER TYPE DUO / TRIO**

1750 x 955 x 1220



1.00

RD 1000



228/250

1500



TRIO

#### Load capacity Volume Weight Dimensions (approx.) in m<sup>3</sup> in mm (I x w x h) in kg painted in kg DUO 2 x 0,9 1665 x 1610 x 1000 1500 258 TRIO 1500 1665 x 1675 x 1000 305 3 x 0,6

### The economic way to collect recycling materials or waste

- sturdy frame with fork sleeves
- body with all-round reinforced edging
- each compartment can be individually emptied
  - can be secured to prevent slipping and unintentional emptying

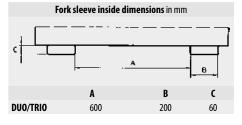
#### **Types** available

DUO container with 2 chambers à 0,9 m<sup>3</sup>

TRIO container with 3 chambers à 0,6 m<sup>3</sup>

#### Accessories

- 2 swivel + 2 fixed polyamide castors
   Ø 180 mm, one swivel castor with brake
   construction height 225 mm
- galvanized lid, can be opened from one side
   lettering



### TILTING CONTAINER TYPE BKC





BKC with extender frame



- can be emptied at any height by cable operated from the driver's seat
- body with all-round reinforced edging
- sturdy frame with fork sleeves
- can be secured to prevent slipping and unintentional emptying
- "uprighter" to return container to loading position
- 4 m<sup>3</sup> and 5 m<sup>3</sup> with extender frame

#### Accessories

- 2 swivel + 2 fixed polyamide castors
   Ø 180 mm, one swivel castor with brake
   construction height 225 mm
- galvanized lid, can be opened from both sides
- welding, oil- and watertight
- adjustable dumping brake
- hydraulic tilting aid

### Individual construction on request

other dimensions



BKC with hydraulic tilting aid





BKC with lid

	<b>V</b>				Fork sleeve inside dimensions in mm			
BKC 200	<b>Volume</b> (approx.) in m <sup>3</sup>	<b>Dimensions</b> in mm (l x w x h)	Load capacity in kg	Weight in kg (painted/galv.) 436 / 470	:	A		B
BKC 200 BKC 300	2,0 3,0	2310 x 1750 x 1220 2310 x 2280 x 1220	2500 2500	4367470		Other dimension	is possible	
BKC 400	4,0	2310 x 2280 x 1480	2500	571/615		Α	В	C
BKC 500	5,0	2310 x 2280 x 1740	2500	608 / 655	BKC 200-500	600	200	80

Finish:	RAL 2000	RAL 3000	RAL 5012	RAL 6011	RAL 7005	hot-dip galvanized

### **TILTING CONTAINER TYPE NK**





# Low structural height and scissor tilting mechanism

- optimised load centre
- can be emptied at any height by cable operated from the driver's seat
- body with all-round reinforced edging
- sturdy frame with fork sleeves
- can be secured to prevent slipping and unintentional emptying
- wheels can be fitted later

### Accessories

- 2 swivel + 2 fixed polyamide castors
   Ø 180 mm, one swivel castor with brake
   construction height 225 mm
- galvanized lid, can be opened from both sides
- pick-up for a crane or trolley jack
- welding, oil- and watertight
- trailer coupling and towing bar



RAL 2000

RAL 3000



RAL 7005

Fork sleeve inside dimensions in mm

hot-dip galvanized

NK with castors

Finish:

NK with lid

						1999 - 1999 - 1999 - 1999 - 1999 - 1999 - 1999 - 1999 - 1999 - 1999 - 1999 - 1999 - 1999 - 1999 - 1999 - 1999 -		
	Volume (approx.) in m <sup>3</sup>	<b>Dimensions</b> in mm (I x w x h)	Load capacity in kg	Weight painted in kg	: <u> </u>	۸ Other dimension	ns nossible	— <u> </u>
NK 30	0,30	1210 x 840 x 665	750	123 / 135				
NK 50	0,50	1450 x 840 x 760	1000	149/163		Α	В	C
NK 75	0,75	1700 x 1080 x 880	1500	195 / 214	NK 30-50	300	200	60
NK 100	1,00	1700 x 1430 x 880	1500	218 / 239	NK 75-100	600	200	60

RAL 5012

RAL 6011

### LATTICE CONTAINERS TYPE GU-G / BSK-G / SB-G





BSK-G 90 with BST 90



SB-G 1000

Finish:

RAL 2000

	<b>Volume</b> (approx.) in m <sup>3</sup>	<b>Dimensions</b> in mm (I x w x h)	Load capacity in kg	Weight painted in kg	
GU-G 1000	1,0	1620 x 1260 x 770	500	127 / 140	:
BSK-G 90	0,9	1200 x 1000 x 900	500	67 / 74	
SB-G 1000	1,0	1035 x 1310 x 1160	500	168 / 185	SB-G 1

RAL 3000

RAL 5012

RAL 6011

# Tilting containers for light materials, e.g. paper, plastics, wood and green waste

- floor made of steel sheet
- all walls made of wire mesh size 25 x 25 mm
- can be emptied at any height by cable operated from the driver's seat
- can be secured to prevent slipping and unintentional emptying / trap door operation

### **Types available**

### GU-G

Iow structural height

### **BSK-G**

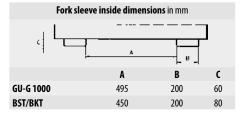
emptied by traverse

### SB-G

emptied via the trap door

#### Accessories

- 2 swivel + 2 fixed polyamide castors Ø 180 mm, one swivel castor with brake
  - construction height 225 mm
- galvanized lid



Fork sleeve (hoops) inside dimensions in mm							
Min.	Min. length of forks 1100 mm						
	A	В	C				
SB-G 1000	630	160	65				

RAL 7005

hot-dip galvanized

### **UNIVERSAL CONTAINER TYPE UC**







### Ideal for collection and transport of bulk goods, production waste and materials to be recycled

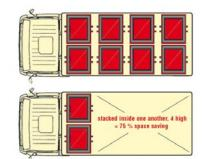
- conical construction
- can be stacked inside one another
- economical logistics thanks to space-saving transport
- can be transported on a pallet truck, by forklift, site dumper or crane

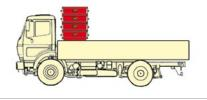
#### Accessories

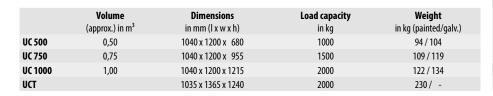
- pick-up profile for Hydraulic Traverse type UCT
- Hydraulic Traverse type UCT
- 2 swivel + 2 fixed polyamide castors
   Ø 180 mm, one swivel castor with brake
   construction height 225 mm
- galvanized lid, can be opened from both sides (stacking NOT possible)



UC and Hydraulic Traverse type UCT

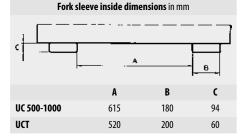









Emptying using a forklift rotator



Fork sleeve (hoops) inside dimensions in mm



### BIN TYPE C





### An economic choice - collect and transport bulk goods, production waste and materials to be recycled

- sturdy steel construction, smooth inside surface
- 100 mm ground leeway, also suitable for pallet trucks (C 80)
- fork pockets for fork rotator
- welding, oil and watertight
- 4 stacking corners, can be stacked 3 high





C 80

Emptying using a forklift rotator

	Volume	Dimensions	Load capacity	Weight
	(approx.) in m <sup>3</sup>	in mm (l x w x h)	in kg	in kg (painted/galv.)
C 30	0,30	620 x 840 x 800	500	47 / 51
C 80	0,80	840 x 1240 x 975	1000	80 / 87

### **COLLECTING SYSTEM TYPE SBS**



	Volume (approx.) in m <sup>3</sup>	<b>Dimensions</b> in mm (l x w x h)	Load capacity in kg	Weight in kg (painted/galv.)
SBS 500	0,50	600 x 1200 x 850	500	122 / 134
SBS 1000	1,00	1200 x 1200 x 850	1000	184 / 202
SBS 2000	2,00	1200 x 2400 x 850	2250	263 / 289

Fork	pocket inside dim	ensions in mr	n - — — – –
۰ <u>ــــــ</u>	A		
	Other dimensio	ns possible	<b>•</b>
	Α	В	C
C 30	260	150	60
C 80	616	150	60

### **Collection and transport system**

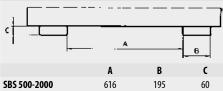
- sturdy steel sheet construction
- suitable for pick-up by a forklift or crane
- even different sizes can be stacked (max. 3 high)
- optimised stacking dimensions mean the whole loading surface of the truck can be used - stacking supports 600 mm apart, height 850 mm
- finish: please refer to the colour chart below

### Accessories

trolley with castors



Fork sleeve inside dimensions in mm



Finish:	RAL 2000	RAL 3000	RAL 5012	RAL 6011	RAL 7005	hot-dip galvanized

### **STACKING TIPPER TYPE BSK**



BSK with Traverse BST

### A Stacking Tipper made of distortion proof steel sheet for heavy duty use

- can be stacked when full (3 high)
- emptied by cable operated from the driver's seat using the traverse

#### Accessories

- 2 swivel + 2 fixed polyamide castors Ø 180 mm, one swivel castor with brake - construction height 225 mm (stacking NOT possible)
- galvanized 2-part lid, can be opened from one side (stacking NOT possible)
- welding, oil- and watertight
- crane eyes
- lettering/stickers



BSKs with lids and stickers

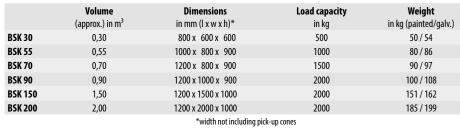




BSK with castors

Finish:

BSK with lid





### **TRAVERSES FOR STACKING TIPPERS TYPE BST / BKT**





BST-U





For stacking tipper Dimensions Load capacity Weight in mm (I x w x h) in kg volume (approx) in m<sup>3</sup> in kg BST 30 / BST-H 30 0,30 845 / 900 x 870 x 1035 500 71/135 945 x 730 x BST 55 / BST-H 55 0,55 945 x 930 x 980 / 900 x 1070 x 1035 1000 79/144 BST 70 / BST-H 70 0,70 945 x 930 x 980 / 900 x 1070 x 1035 1500 79/144 BST 90 / BST-H 90 0,90 945 x 1130 x 980 / 900 x 1270 x 1035 2000 85 / 150 BST 150 / BST-H 150 1,50 940 x 1630 x 1085 / 900 x 1770 x 1095 2000 148 / 220 BST 200 / BST-H 200 2,00 940 x 2130 x 1085 / 900 x 2270 x 1095 2000 164 / 239 BST-U 30 0.30 1185 x 1145 x 935 500 163 BST-U 55 1000 0,55 1185 x 1345x 1055 176 BST-U 70 0,70 1185 x 1345 x 1055 1500 177 **BST-U 90** 0,90 1185 x 1545x 1055 2000 182 500 91 **BKT 30** 0.30 1350 x 730 x 900 1000 99 **BKT 55** 0,55 1350 x 930 x 1030 **BKT 70** 0,70 1350 x 930 x 1030 1500 99 **BKT 90** 0,90 1350 x 1130 x 1030 2000 103 **BKT 150** 1,50 1450 x 1630 x 1090 2000 167 **BKT 200** 2000 2,00 1450 x 2130 x 1090 183

### **Traverses for emptying Stacking Tippers**

- empty BSKs at any height operated by pull cable from the driver's seat
- can be secured to prevent slipping

### **Types available**

### BST

- fork pockets for pick-up by a forklift
- pick-up arm engages with cones on the Stacking Tipper

### BST-H

similar to the type BST but hydraulic

### **BST-U**

fork sleeves at the base of the traverse ensure optimal use of the truck's lifting range

### BKT

for use with a forklift truck or crane, stacking tipper is picked up using the cones

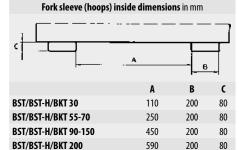
#### Accessories

Traverse Stand type TS

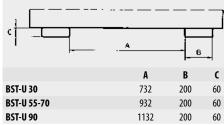


BST-H with Traverse Stand TS

RAL 6011



Fork sleeve inside dimensions in mm



RAL 2000

```
RAL 3000
```

### **CONTAINER WITH DROP AWAY BASE TYPE BKB**



### Conical container, bottom discharge

- can be stacked inside one another
- trap door operated by cable from the driver's seat
- trap door closes automatically when the container is set down on the ground, opening angle 90°
- sturdy construction with all-round reinforced edging
- suitable for pick-up by a forklift or crane
- 100 mm ground leeway, suitable for pallet trucks
- can be secured to prevent slipping and unintentional trap door operation
- wheels can be fitted later

### Accessories

- 2 swivel + 2 fixed polyamide castors
   Ø 180 mm, one swivel castor with brake
   construction height 225 mm
- galvanized lid, can be opened from both sides (stacking NOT possible)





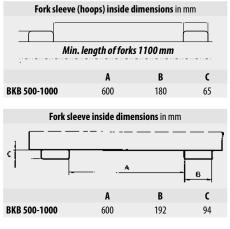
BKB with lid



	Volume (approx.) in m <sup>3</sup>	<b>Dimensions</b> in mm (I x w x h)	Load capacity in kg	<b>Weight</b> in kg (painted/galv.)
BKB 500	0,50	1040 x 1200 x 715	1000	126 / 136
BKB 700	0,70	1040 x 1200 x 970	1500	145 / 156
BKB 1000	1,00	1040 x 1200 x 1270	2000	169 / 182



BKB with castors



Finish:	RAL 2000	RAL 3000	RAL 5012	RAL 6011	RAL 7005	hot-dip galvanized

### **CONTAINER WITH DROP AWAY BASE TYPE FB**



### Ideal for collection, storage and transfer of materials to be recycled

- sturdy steel construction with smooth inside surface
- trap door operated by cable from the driver's seat
- rubber cushioning to lessen the impact when the trap door is opened
- trap door closes automatically when the container is set down on the ground
- can be secured to prevent slipping and unintentional trap door operation
- suitable for pick-up by a forklift or crane
- 100 mm ground leeway, suitable for pallet trucks
- 4 crane eyes
- can be stacked (3 high)

### Accessories

- 2 swivel + 2 fixed polyamide castors
   Ø 180 mm, one swivel castor with brake
   construction height 225 mm
- galvanized lid, can be opened from both sides
- galvanized guiding plates for trap door

FB with guiding plates



FB with castors



FB with lid







Fork sleeve (hoops) inside dimensions in mm					
		ſ			
Min. length of forks 1100 mm					
	Α	В	C		
FB 500-1000	415	185	75		
FB 1500-2000	615	185	75		

	<b>Volume</b> (approx.) in m <sup>3</sup>	<b>Dimensions</b> in mm (I x w x h)	Load capacity in kg	<b>Weight</b> in kg (painted/galv.)	Fork sleeve (ho
FB 500	0,50	840 x 1245 x 845	1000	125 / 135	
FB 750	0,75	840 x 1245 x 1145	1000	144 / 154	Min. le
FB 1000	1,00	1040 x 1245 x 1145	1250	158 / 173	
FB 1500	1,50	1040 x 1845 x 1145	1500	203 / 218	FB 500-1000
FB 2000	2,00	1040 x 1845 x 1445	1500	232 / 255	FB 1500-2000

### **CYLINDRICAL CONTAINER TYPE RB**



#### Cylindrical container, bottom discharge

- steel sheet construction
- handgrip for manual positioning or pick-up by a forklift truck or crane
- trap door operated by cable
- rubber cushioning lessens the impact when the trap door is opened, opening angle 90°
- trap door closes automatically when the container is set down on the ground
- can be secured to prevent slipping and unintentional trap door operation

#### Accessories

- 2 swivel + 2 fixed polyamide castors
   Ø 100 mm, one swivel castor with brake
   construction height 125 mm
  - aluminium lid, removable



RB with castors

	Volume	Dimensions	Load capacity	Weight
	(approx.) in m <sup>3</sup>	in mm (ØxH)	in kg	in kg (painted/galv.)
RB 300	0,30	865 x 775	500	60 / 64
RB 450	0,45	865 x 1085	500	70 / 74
	-,			

### **CONTAINER WITH DROP AWAY BASE TYPE HKB**



	Volume (approx.) in m <sup>3</sup>	External dimensions in mm (l x w x h)	<b>Load capacity</b> in kg	<b>Weight</b> in kg (painted/galv.)
HKB 60	0,6	1175 x 975 x 835	1500	140 / 151
HKB 70	0,7	1375 x 975 x 835	2000	170 / 183
HKB 90	0,9	1375 x 1175 x 835	2000	198 / 214

### Transport and storage container, controlled bottom discharge

- operated by an hydraulic accessory fitted to the forklift truck; enables trap door to be gradually opened
- made of profiled steel sheet with reinforced edging
- walls with vertical pleats for easy discharge - even for bulk materials which are difficult to handle
- smooth trap door with integrated side plates guarantee contents are discharged - even bulk materials that are difficult to handle
- can be stacked (3 high)
- suitable for pick-up by a pallet truck, forklift or crane

#### Dimensions for pick-up: lengthwise (A 1) / broadside (A 2) in mm

A 1		A 2
	A 1	A 2
HKB 60	600	675
HKB 70	800	675
HKB 90	800	875

Finish:

### **CONTAINER WITH DROP AWAY BASE TYPE SB**



The economical way to collect waste or to
commission solids using a minimum of space

- sturdy construction, trap door with reinforcement
- trap door closes automatically when skip touches the ground
- suitable for pick-up by a forklift or crane
- guiding plates for trap door
- trap door operated by cable
- can be secured to prevent slipping and unintentional trap door operation
- can be stacked (3 high)
- wheels can be fitted later

### Accessories

SB 500-2000

- 2 swivel + 2 fixed polyamide castors
   Ø 180 mm, one swivel castor with brake
   construction height 225 mm
- galvanized lid, can be opened from both sides

Fork sleeve (hoops) inside dimensions in mm

Min. length of forks 1100 mm

R

160

C

65


A

630

### Individual construction on request

	Volume (approx.) in m <sup>3</sup>	<b>Dimensions</b> in mm (I x w x h)	Load capacity in kg)	Weight in kg (painted/galv.)
SB 500	0,50	1035 x 1310 x 700	1000	168 / 181
SB 750	0,75	1035 x 1310 x 930	1500	192 / 207
SB 1000	1,00	1035 x 1310 x 1160	2000	215 / 231
SB 1500	1,50	1035 x 1910 x 1160	2000	281 / 302
SB 2000	2,00	1035 x 1910 x 1465	2000	320 / 344

### **BUILDING MATERIALS CONTAINER TYPE BC**



1035 x 1310 x 1160

BC 1000

1,00

# The best way to provide economical logistical support for building sites

- sturdy construction for heavy duty use
- bottom discharge
- reinforced trap door with 2 locks
- trap door operated by cable
- suitable for pick-up by a pallet truck, forklift or crane
- special edging on all sides for pick-up using a a brick clamp

#### Accessories

- 2 swivel + 2 fixed polyamide castors
   Ø 180 mm, one swivel castor with brake
   construction height 225 mm
- galvanized lid, can be opened from both sides
- brick clamp operated trap door

Fork sleeve (hoops) inside dimensions in mm								
Min. length of forks 1100 mm								
	Α	В	C					
BC 500-1000	630	160	65					

Finish:	RAL 2000	RAL 3000	RAL 5012	RAL 6011	RAL 7005	hot-dip galvanized

235 / 253

### CONTAINERS FOR TUGGER TRAIN SYSTEMS TYPE C / CS



C 30 and CS 30


C 30

C 80

CS 30

CS 80





Volume

(approx.) in m<sup>3</sup>

0,30

0,80

0,30

0,80

Dimensions

in mm (I x w x h)

620 x 840 x 800

840 x 1240 x 975

620 x 840 x 795

840 x 1240 x 975



Emptying using a forklift rotator

- sturdy steel construction with smooth inside surface
- 100 mm ground leeway, also suitable for pallet trucks (C / CS 80)
- welding, oil and watertight
- 4 stacking corners, can be stacked 3 high
- for trolley measuring 1200 x 800 mm (C 80 / CS 80 or 2 x C 30 / 2 x CS 30)
- for trolley measuring 600 x 800 mm (C 30 / CS 30)

### Type C

ideal for bulk solids

### Type CS

- especially designed to separate fluids from solids and collect them
- perforated sieve, perforation Ø 3 mm, separation 6 mm
- 1" drain-cock

Fork sleeve	(hoops) inside	dimensions i	n mm 
¢	A		- 8
	Other dimensio	ns possible	
	Α	В	C
C 30 / CS 30	260	150	60
C 80 / CS 80	600	150	60

### **CONTAINER WITH DROP AWAY BASE FOR TUGGER TRAIN SYSTEMS TYPE FB**

Load capacity

in ka

500

1000

500

1000

Weight in kg (painted/galv.)

47/51

80/87

53/58

88/95



FB with guiding plates

26





- sturdy steel construction with smooth inside surface
- trap door operated by cable from the driver's seat
- 4 crane lifting eyes Ø 40 mm
- can be stacked 3 high
- for trolley measuring 1200 mm x 800 mm (FB 500 / FB 750)
- for trolley measuring 1200 mm x 1000 mm (FB 1000)

### Accessories

- galvanized lid
- galvanized guiding plates for trap door

Fork sleeve (hoops) inside dimensions in mm

	<b>Volume</b> (approx.) in m <sup>3</sup>	<b>Dimensions</b> in mm (I x w x h)	Load capacity in kg	Weight in kg (painted/galv.)	¢	Α		
FB 500	0,50	840 x 1245 x 845	1000	125 / 135	Min	Min. length of forks 1100 mm		].
FB 750	0,75	840 x 1245 x 1145	1000	144 / 154		A	В	C
FB 1000	1,00	1040 x 1245 x 1145	1250	158 / 173	FB 500-1000	415	185	75

Finish:	PAL 2000	PAL 2000	PAL 5012	PAL 6011	RAL 7005	hot-dip galvanized
гшізіі.	NAL 2000	NAL JUUU	NAL JUIZ	NAL OUT I	NAL 7003	not-uip gaivailizeu



### TIPPING CONTAINER FOR TUGGER TRAIN SYSTEMS TYPE GU-RZ



- ideal angle for emptying
- can be emptied at any height using the cable operated from the driver's seat
- body with all-round reinforced edging
- sturdy frame with fork pockets
- can be secured to prevent slipping and unintentional emptying
- for trolley measuring 1200 mm x 800 mm

### Accessories

galvanized lid, can be opened from both sides

Fork slo	eeve inside di	mensions in n	nm
[			]
	5	A	
	Other dimens	ions possible	·
	A	В	C
GU-RZ 30-55	150	200	60

# SWARF TILTING CONTAINER FOR TUGGER TRAIN SYSTEMS TYPE SGU-RZ



	Volume (approx.) in m <sup>3</sup>	<b>Dimensions</b> in mm (l x w x h)	Load capacity in kg	<b>Weight</b> in kg (painted/galv.)
SGU-RZ 30	0,30	1230 x 875 x 530	750	123 / 131
SGU-RZ 55	0,55	1230 x 875 x 880	1000	143 / 153

- especially designed to separate fluids from solids and collect them
- perforated intermediate floor, sheet screwed in 100 mm above the container floor, perforation Ø 3 mm, separation 6 mm, 1" drain-cock
- welding, oil and watertight
- can be emptied at any height using the cable operated from the driver's seat
- body with all-round reinforced edging
- sturdy frame with fork pockets
- can be secured to prevent slipping and unintentional emptying
- for trolley measuring 1200 mm x 800 mm

### Accessories

galvanized lid, can be opened from both sides

Fork slee	eve inside dime	nsions in mm	1 — — — —
	A Other dimension	s possible	
	Α	В	C
SGU-RZ 30-55	150	200	60

	Finish:	RAL 2000	RAL 3000	RAL 5012	RAL 6011	RAL 7005	hot-dip galvanized
--	---------	----------	----------	----------	----------	----------	--------------------

### TIPPING SKIPS TYPE KK / KN









KN with castors (polyamide)

Finish:



KK with castors (solid rubber)

	Volume approx. in l	<b>Dimensions</b> in mm (I x w x h)	Height dumping edge in mm	<b>Load capacity</b> in kg	<b>Weight</b> in kg (painted/galv.)
KK 250	250	1115 x 590 x 740	430	300	59 / 63
KK 400	400	1320 x 670 x 840	485	300	73 / 79
KK 600	600	1390 x 840 x 905	520	300	114/123
KK 800	800	1420 x 910 x 975	560	300	125 / 134
KK 1000	1000	1420 x 1110 x 975	560	300	138 / 148
KN 250	250	1375 x 670 x 530	530	300	62 / 66
KN 400	400	1430 x 840 x 605	605	300	75 / 80

RAL 3000

### ldeal for collection and disposal of bulk solids and industrial waste

- sturdy steel sheet construction with reinforced edging
- tiltable skip with handle
- sturdy frame with fork sleeves
- easy to transport using a forklift truck
- welding, oil and watertight
- can be secured to prevent slipping and unintentional emptying
- wheels can be fitted later

### Types available

#### KK

box-shaped skip

### KN

Iow profile skip

### Accessories

- 2 swivel + 2 fixed solid rubber castors Ø 200 mm, 1 swivel castor with brake
  - construction height 235 mm
- 2 swivel + 2 fixed polyamide castors Ø 180 mm, one swivel castor with brake - construction height225 mm
- galvanized lid, can be opened from both sides
- Note:

available as a swarf container (please refer to page 31)



KN with castors (solid rubber)

Fork sleeve inside dimensions in mm

c	A		
	Α	В	C
KK 250	205	170	55
KK 400/KN 250	285	170	55
KK 600/KN 400	455	170	55
KK 800	525	170	55
KK 1000	725	170	55



RAL 6011

### **BARROW TIPPER TYPE KW**







KW-ET



Volume

(approx.) in I

250

400

600

1000

Dimensions

in mm (I x w x h)

1115 x 820 x 990

1320 x 900 x 1090

1395 x 1070 x 1155 (1220)

1420 x 1340 x 1225 (1290)

KW-ET with lid

KW (-ET) 250

KW (-ET) 400

KW (-ET) 600

KW (-ET) 1000



KW-ET

**Height dumping** 

edge in mm

680

740

770 (830)

810 (870)

KW

# For all kinds of bulk goods, is emptied at ground level

- sturdy steel sheet construction with reinforced edging
- frame made of steel tubing
- welding, oil and watertight
- spring safety fastening
- 2 wheels + 1 swivel castor (as of volume 600 litres upwards + 2 swivel castors) made of solid rubber Ø 250 mm, one swivel castor with brake
- handle

### Types available

#### KW

no fork sleeves

### KW-ET

fork sleeves can be secured to prevent slipping and unintentional emptying

### Accessories

- galvanized lid, can be opened from both sides
- Note available as a swarf container (please refer to page 31)

KW-ET - as of volume 600 litres upwards 2 swivel castors

# Fork sleeve inside dimensions in mm A Other dimensions possible A B C KW-ET 250-1000 465 170 55

Finish:	RAL 2000	RAL 3000	RAL 5012	RAL 6011	RAL 7005	RAL 7021	hot-dip galvanized

Weight in kg (painted/galv.)

KW

62/67

76/82

123 / 133

149 / 160

KW-ET

75/81

91/98

139/150

164 / 177

Load capacity

in ka

300

300

300

### **TIPPING SKIP TYPE KS**



### Highly versatile - used to transport and empty bulk materials

- castors and handle facilitate manual handling
- fork sleeves can be driven by a forklift
- is emptied at ground level or over a large volume skip when driven by a forklift
- sturdy steel construction
- sturdy frame with fork sleeves
- tiltable skip
- can be secured to prevent slipping and unintentional emptying
- 2 swivel + 2 fixed polyamide castors
   Ø 180 mm, one swivel castor with brake
   construction height 225 mm

Fork sleeve inside dimensions in mm						
	·					
	. <u>A</u>		6			
	Α	В	C			
KS 400	100	200	80			
KS 550	180	200	80			
KS 700	180	200	80			

	Volume (approx.) in l	<b>Dimensions</b> in mm (I x w x h)	Height dumping edge in mm	<b>Load capacity</b> in kg	Weight painted in kg
KS 400	400	1220 x 1050 x 1115	1020	1000	107
KS 550	550	1250 x 1200 x 1170	1055	1000	120
KS 700	700	1345 x 1200 x 1275	1175	1000	132

### SWARF TIPPING SKIP TYPE SKS

30



	<b>Volume</b> (approx.) in I	<b>Dimensions</b> in mm (I x w x h)	Height dumping edge in mm	<b>Load capacity</b> in kg	Weight painted in kg
SKS 400	400	1220 x 1050 x 1115	1020	1000	109
SKS 550	550	1250 x 1200 x 1170	1055	1000	122
SKS 700	700	1345 x 1200 x 1275	1175	1000	134

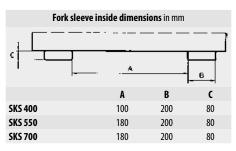
### Highly versatile - used to transport and discharge swarf

similar to type KS (please see above), welded oil and watertight, with perforated sieve and 1" drain- cock designed to separate liquids from solids and drain them





perforated corner sieve



### **SWARF TIPPING SKIPS TYPE SKK / SKN**





SKK with castors





1" drain-cock

Perforated sieve

	Volume	Dimensions	Height dumping edge	Load capacity	Weight
	(approx.) in I	in mm (l x w x h)	in mm	in kg	in kg (painted/galv.)
SKK 250	250	1115 x 590 x 740	430	300	61/66
SKK 400	400	1320 x 670 x 840	485	300	75 / 81
SKK 600	600	1390 x 840 x 905	520	300	116 / 125
SKK 800	800	1420 x 910 x 975	560	300	127 / 137
SKK 1000	1000	1420 x 1110 x 975	560	300	140 / 151
SKN 250	250	1375x 670 x 530	530	300	64 / 69
SKN 400	400	1430x 840 x 605	605	300	77 / 83

SKK

SKN

### **SWARF BARROW TIPPER TYPE SKW**



SKW-ET

	Volume (approx.) in l	<b>Dimensions</b> in mm (I x w x h)	Height dumping edge in mm	<b>Load capacity</b> in kg	Weight in kg SKW	(painted/galv.) <b>SKW-ET</b>
SKW (-ET) 250	250	1115 x 820 x 990	680	300	64 / 69	77 / 83
SKW (-ET) 400	400	1320 x 900 x 1090	740	300	78 / 84	93 / 101
SKW (-ET) 600	600	1395 x 1070 x 1155 (1220)	770 (830)	300	125 / 135	141 / 152
SKW (-ET) 1000	1000	1420 x 1340 x 1225 (1290)	810 (870)	300	151 / 163	167 / 180

### Low construction height, particularly well-suited for low-level swarf discharge

- perforated sieve and 1" drain-cock designed to separate liquids from solids and drain them
- tiltable skip with handle
- sturdy frame with fork sleeves
- welding, oil and watertight
- can be secured to prevent slipping and unintentional emptying

#### **Types available**

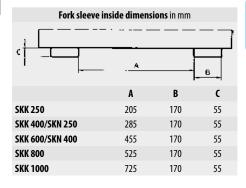
SKK box-shaped skip

### SKN

low profile skip

#### Accessories

- 2 swivel + 2 fixed solid rubber castors Ø 200 mm, 1 swivel castor with brake – construction height 235 mm
- 2 swivel + 2 fixed polyamide castors Ø 180 mm, one swivel castor with brake - construction height 225 mm
- galvanized lid, can be opened from both sides



### Specially designed to collect metal shavings, is emptied at ground level

- perforated sieve and 1" drain-cock designed to separate liquids from solids and drain them
- welding, oil and watertight
- spring safety fastening, handle
- 2 wheels + 1 swivel castor (as of volume 600 litres upwards + 2 swivel castors) made of solid rubber Ø 250 mm, one swivel castor with brake

#### **Types** available

#### **SKW**

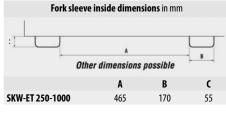
no fork sleeves

#### **SKW-ET**

with fork sleeves and safety chain

### Accessories

galvanized lid, can be opened from both sides




Finish:	RAL 2000	RAL 3000	RAL 5012	RAL 6011	RAL 7005	RAL 7021	hot-dip galvanized

### **SWARF CONTAINER TYPE SGU**









### Specially designed to separate liquids from solids and collect them

- perforated intermediate screen 100 mm above the floor, perforation Ø 3 mm, separation 6 mm
- 1" drain-cock for drainage of liquids
- can be emptied at any height by cable operated from the driver's seat
- body with all-round reinforced edging
- sturdy frame with fork sleeves
- can be secured to prevent slipping and unintentional emptying
- welding, oil and watertight

### Accessories

- 2 swivel + 2 fixed polyamide castors
   Ø 180 mm, one swivel castor with brake
   construction height 225 mm
- galvanized lid, can be opened from both sides
- pick-up for a crane, lever troller and pallet truck
- adjustable dumping brake from size SGU 50 upwards

### Individual construction on request e.g.

- pick-up for bale gripper
- supporting feet for use with a pallet truck



Dimensions

in mm (I x w x h)

1440 x 680 x 580

1440 x 780 x 680

1440 x 1280 x 680

1640 x 1280 x 780

1640 x 1280 x 1090

1640 x 1680 x 1090



SGU with castors

SGU 30

SGU 50

SGU 75

SGU 100

SGU 150

SGU 200

Finish:

Volume

(approx.) in m<sup>3</sup>

0,30

0,50

0,75

1,00

1,50

2,00

SGU with supporting feet

Weight in kg (painted/galv.)

112/121

130 / 140

169 / 182

220 / 237

250 / 270

287 / 308

Fork sleeve inside dimensions in mm

:	A Other dimension	ns possible	- <u>B</u>
	Α	В	C
SGU 30	10	200	60
SGU 50	150	200	60
SGU 75-200	495	200	60

Load capacity

in kg

750

1000

1000

1500

1500

### SWARF CONTAINER TYPE SKM

Volume

(approx.) in m<sup>3</sup>

0,30

0,50

0,75

**SKM 30** 

**SKM 50** 

**SKM 75** 

Finish:



# Specially designed to separate liquids from solids and collect them

- perforated sieve and 1" drain-cock designed to collect metal shavings
- 1" drain-cock for drainage of liquids
- optimised load centre
- can be emptied at any height by cable operated from the driver's seat
- body with all-round reinforced edging
- sturdy frame with fork sleeves
- can be secured to prevent slipping and unintentional emptying
- welding, oil and watertight
- with castors and handle

### Accessories

galvanized lid, can be opened from both sides

Fork s	leeve inside dimo	<b>ensions</b> in mm	
:	A Other dimension	ns possible	B
	A	В	C
SKM 30	280	200	70
SKM 50-75	30	200	70

# **AUTOMATIC SWARF TILTING CONTAINER TYPE S4A**

Dimensions

in mm (I x w x h)

1275 x 820 x 820

1275 x 1280 x 820

1620 x 1180 x 1060

Load capacity

in kg

1000

1000

1250

Weight

in kg (painted/galv.)

115/126

133/143

180/198



	Volume (approx.) in m <sup>3</sup>	<b>Dimensions</b> in mm (l x w x h)	Load capacity in kg	Weight in kg (painted/galv.)
S4A 600	0,60	1485 x 1095 x 865	1000	163 / 173
S4A 900	0,90	1485 x 1570 x 865	1000	206 / 222
S4A 1200	1,20	1920 x 1095 x 1125	1500	234 / 252

RAL 3000

RAL 5012

**RAL 2000** 

# Automatically activated roll forward mechanism

- perforated sieve and 1" drain-cock designed to collect metal shavings
- 3 automatic release points mean the content can be emptied at 3 different positions over the container
- automatic locking feature to prevent the container from slipping forward
- safety feature to prevent unintentional emptying
- optimised load centre
- body with all-round reinforced edging
- sturdy frame with fork sleeves

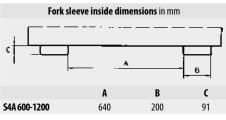
RAL 7005

welding, oil and watertight

#### Accessories

RAL 6011

galvanized lid, can be opened from both sides



hot-dip galvanized

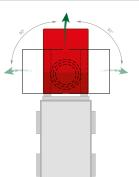
### **SWARF CONTAINER TYPE S3S**



S3S, ready to empty to the left





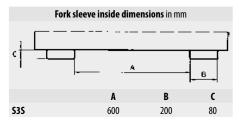


# A Tilting Container that can be emptied in three directions

- perforated sieve and 1" drain-cock designed to collect metal shavings
- easy to set in the emptying direction required - forwards, to the left or to the right
- can be emptied at any height using the pull cable
- body with all-round reinforced edging
- sturdy frame with fork sleeves
- can be secured to prevent slipping and unintentional emptying
- wheels can be fitted later
- welding, oil and watertight

### Accessories

- 2 swivel + 2 fixed polyamide castors Ø 180 mm, one swivel castor with brake
   - construction height 225 mm
- galvanized lid, can be opened from both sides



	Volume	External dimensions	Load capacity	Weight
	(approx.) in m <sup>3</sup>	in mm (l x w x h)	in kg	in kg (painted/galv.)
S3S 300	0,30	1460 x 1010 x 890	750	197 / 212
S3S 600	0,60	1460 x 1070 x 890	1000	230 / 248

### **SWARF STACKING TIPPERS TYPE BSL / BSS**



### Swarf stacking tippers made of distortion proof steel sheet for heavy duty use

- smooth floor (3 mm)
- welding, oil and watertight
- is emptied by cable operated from the driver's seat using the traverse
- can be stacked when full (3 high)

### Types available

### BSL

perforated intermediate floor and
 1" drain-cock fitted to the inclined wall

### BSS

perforated sieve and 1" drain-cock fitted to the inclined wall

### Accessories

- 2 swivel + 2 fixed polyamide castors Ø 180 mm, one swivel castor with brake - construction height 225 mm
  - (stacking NOT possible)
- galvanized 2-part lid, can be opened from one side (stacking NOT possible)
- traverses (please refer to page 21)

	Volume	Dimensions	Load capacity	Wei	aht
	(approx.) in m <sup>3</sup>	in mm (l x w x h)*	in kg	painted in kg	galv. in kg
BSL 30 / BSS 30	0,30	800 x 600 x 600	500	65 / 52	70/56
BSL 55 / BSS 55	0,55	1000 x 800 x 900	1000	95 / 85	102 / 92
BSL 70 / BSS 70	0,70	1200 x 800 x 900	1500	105 / 95	113/102
BSL 90 / BSS 90	0,90	1200 x 1000 x 900	2000	120 / 107	129/115
BSL 150 / BSS 150	1,50	1200 x 1500 x 1000	2000	180 / 164	194 / 176
BSL 200 / BSS 200	2,00	1200 x 2000 x 1000	2000	235 / 201	252/216
		*width not including pi	ck-up cones		

**RAL 3000** 

34

**RAL 2000** 

Finish:

RAL 6011



Perforated intermediate floor

1" drain-cock

### SILO CONTAINERS TYPE SR / SG / SRE





SR



Special manually operated scissor lock (SR, SG, SRE)



Sliding gate with a special seal on the hopper floor (SR-D, SG-D, SRE-D)



#### SRE-D with lid



SR-D with crane eyes

	Volume	Dimensions	Weig	jht
	(approx.) in I	in mm (l x w x h)	painted in kg	galv. in kg
SR / SR-D 375	375	1115 x 780 x 1230	92 / 109	99/119
SRE / SRE-D 375	375	1115 x 780 x 1300	102 / 123	110/135
SG / SG-D 375	375	1090 x 860 x 1170	102 / 116	110/127
SR / SR-D 600	600	1115 x 780 x 1610	116/135	125 / 148
SRE / SRE-D 600	600	1115 x 780 x 1680	128 / 151	138 / 165
SG / SG-D 600	600	1090 x 860 x 1550	128 / 143	137 / 157



SRE

### Controlled discharge of bulk solids

- special manually operated scissor lock
   300 x 300 mm
- frame made of steel tubing
- hopper made of steel plate with all-round edging

#### **Types available**

#### SR

- 2 swivel + 2 fixed polyamide castors Ø 180 mm, 1 swivel castor with brake
  - construction height 220 mm

### SG

- fork sleeves inside dimensions (wxh)
   = 175x65 mm, 565 mm apart
- stacking corners

### SRE

- 2 swivel + 2 fixed polyamide castors Ø 180 mm, 1 swivel castor with brake
  - construction height 220 mm
- fork sleeves inside dimensions (wxh) = 175x65 mm, 565 mm apart

### SR-D, SG-D, SRE-D

design as above but with a sliding gate and a special seal on the hopper floor, for manual use, opening 300x300 mm, primarily for fine-grained bulk materials

### Accessories

- galvanized lid, removable
- crane eyes

### Individual construction on request

Finish:	RAL 2000	RAL 3000	RAL 5012	RAL 6011	RAL 7005	hot-dip galvanized

### **SILO CONTAINERS TYPE SGK / SGS**





For collecting bulk solids, emptied at the front

- hopper made of steel sheet with reinforced edging
- angle of inclination (floor) 30°
- base frame with fork sleeves
- can be secured to prevent slipping
- suitable for pick-up by a forklift or crane
- suitable for pallet trucks
- can be stacked (3 high, both types together)

### **Types available**

### SGK

- with front flap operated by pull cable from the driver's seat
- opening (w x h) 1050 x 650 mm

### SGS

with a sliding gate at the front, can be locked in position, manually operated

C

80

opening (w x h) 250 x 250 mm



SGS






SGK

	Volume	Volume Dimensions		Weight	Fork sleeve (hoops) inside dimensions in mm			
	(approx.) in m <sup>3</sup>	in mm	in kg	in kg (painted/galv.)		· · · · ·		
SGK 50	0,50	1000 x 1200 x 935	750	103 / 113	1			
SGK 75	0,75	1000 x 1200 x 1170	1000	122 / 134			ļ	
SGK 100	1,00	1000 x 1200 x 1405	1500	141 / 153	I	. <u>A</u>		6
SGS 50	0,50	1000 x 1200 x 1025	750	92 / 101			I	
SGS 75	0,75	1000 x 1200 x 1260	1000	111 / 124		Α	В	
SGS 100	1,00	1000 x 1200 x 1495	1500	130 / 143	SGK, SGS 50-100	600	200	



Finish:	RAL 2000	RAL 3000	RAL 5012	RAL 6011	RAL 7005	hot-dip galvanized

## **CONTAINERS FOR BUILDING MATERIALS TYPE BBG / BBK / BBP**



### Indispensable for restoration, modernisation and building work

can be stacked (3 high)

#### BBG

sturdy steel construction made of smooth steel sheet

#### BBK

- sturdy construction made of smooth steel sheet
- with drop down hinged door, easy to load using a wheelbarrow
- cross beam strengthens bottom part of the drop down door
- drop down door locked in closed position by a catch on each side

#### BBP

sturdy construction made of distortion-proof steel sheet

#### Accessories

- galvanized lid, lockable
- cones for emptying using Tilting Traverse type BBT (for BBP)









BBP with cones



BBG with lid



	<b>Volume</b> (approx.) in m <sup>3</sup>	<b>Dimensions</b> in mm (I x w x h)	Superimposed load in kg	Load capacity in kg	<b>Weight</b> in kg (painted/galv.)
BBG 100	1,00	1515 x 1070 x 800	4500	1500	106 / 113
BBK 100	1,00	1515 x 1070 x 800	4500	1500	110 / 118
BBP 100	1,00	1580 x 1070 x 800	4500	1500	90 / 97

Finish:	RAL 2000	RAL 3000	RAL 5012	RAL 6011	RAL 7005	hot-dip galvanized	3

### **MATERIAL CONTAINER TYPE BBM**



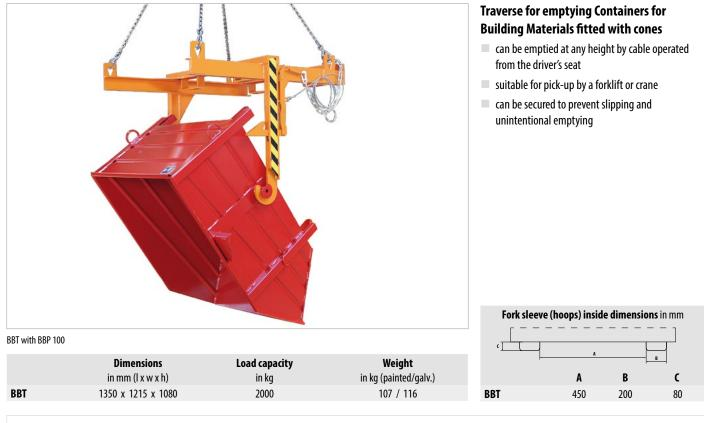
## **TILTING TRAVERSE FOR CONTAINERS FOR BUILDING MATERIALS TYPE BBT**

455

3 high

1000

57 / 61



Finish:	RAL 2000	RAL 3000	RAL 5012	RAL 6011	RAL 7005	hot-dip galvanized

**BBM 500** 

0,50

1070 x 890 x 760

### FILLING HOPPERS TYPE SBT / BTS / BTM



# The simple and safe way to discharge bulk solids in BIG-BAGS and containers

### SBT

- hopper made of steel sheet with all-round reinforced edging
- sturdy frame with full-length fork sleeves
- can be secured to prevent slipping
- with support legs
- with 4 hooks under the fork sleeves

#### BTS

- similar to the SBT but with supporting stand
- prepared for anchoring to the ground
- ground leeway 1190 mm

#### BTM

similar to the BTS but mobile

#### Individual construction on request e.g.

BTM with fixture for Traverse TBB-W

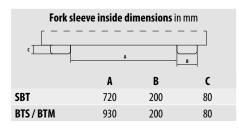
SBT







BTM with fixture for Traverse TBB-W



	<b>Dimensions</b> in mm (I x w x h)	Hopper opening (top) in mm (l x w)	Hopper opening (bottom) in mm (l x w)	<b>Weight</b> in kg
SBT	1320 x 1710 x 990	1200 x 1600	800 x 600	221
BTS	980 x 1980 x 2050	850 x 1875	500 x 700	312
BTM	1700 x 1980 x 2050	850 x 1875	500 x 700	342

	Finish:	RAL 2000	RAL 3000	RAL 5012	RAL 6011	RAL 7005
--	---------	----------	----------	----------	----------	----------

# **TRAVERSES FOR BIG BAGS TYPE TBB / TBB-E / TBB-W**



TBB



TBB-E



TBB-W

	<b>Dimensions</b> in mm (I x w x h)	Load capacity in kg	<b>Weight</b> in kg
TBB	1100 x 1100 x 215	2000	38
ТВВ-Е	650 x 610 x 145	1000	40
TBB-W	900 x 945 x 365	1250	46

The simple and safe way to transport filled big bags using a forklift or crane

#### TBB

- sturdy steel tube construction
- pick-up for cranes
- pick-up for the bag's lifting loops

#### TBB-E

- sturdy steel construction
- suitable for forklifts
- full-length fork sleeves
- can be secured to prevent slipping from the forks
- with bag stops to prevent the loops from slipping

#### **TBB-W**

- sturdy steel construction
- suitable for forklifts
- full-length fork sleeves
- 4 swivel hooks for the bag's lifting loops
- can be secured to prevent slipping from the forks

#### Individual construction on request

Fork sleeve inside dimensions in mm						
	A					
د <u>ا (</u>						
	A	В	Ċ			
ТВВ-Е	70	200	80			
TBB-W	670	130	60			

### **SHOVELS TYPE BSE / BSM**



#### BSE





BSE hydraulic construction

	<b>Volume</b> (approx.) in m <sup>3</sup>	<b>Dimensions</b> in mm (I x w x h)	<b>Trough inside dim.</b> in mm (l x w x h)	<b>Load capacity</b> in kg		e <b>ight</b> n kg
					BSE	BSM
BSE / BSM 50	0,50	1800 x 1170 x 500 (790)*	1000 x 1100 x 500	1000	198	180
BSE / BSM 75	0,75	1900 x 1270 x 550 (790)*	1200 x 1200 x 550	1500	228	210
BSE / BSM 100	1,00	2000 x 1670 x 650 (790)*	1300 x 1600 x 650	2000	320	312
BSE / BSM 150	1,50	2050 x 1870 x 600 (800)*	1500 x 1800 x 600	3000	374	368
BSE / BSM 200	2,00	2100 x 2070 x 650 (800)*	1600 x 2000 x 650	3000	425	413
BSE / BSM 250	2,50	2100 x 2570 x 650 (800)*	1600 x 2500 x 650	3000	484	472
		*hoigh	at af chaval (incl. ralazca la	(01)		

#### \*height of shovel (incl. release lever)



(Ixwxh) inmm(	(Ixwxh) inkg	in kg
) x 420 (710)* 1245 x 12	250 x 310 750	183
) x 620 (710)* 1245 x 12	250 x 510 1000	203
) x 820 ()* 1245 x 12	250 x 710 1500	223
)	x 620 (710)* 1245 x 1	x 620 (710)* 1245 x 1250 x 510 1000

\*height of shovel (incl. release lever)

#### The original BAUER shovel for handling and transporting bulk materials

- simple pick-up: insert forks
- can be emptied at any height by cable operated from the driver's seat
- body with all-round reinforced edging
- special steel blade trim
- sturdy frame
- can be secured to prevent slipping

#### **Types available**

#### BSE

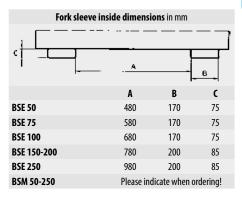
mechanical

#### **BSM**

mechanical, with trough opening for forks

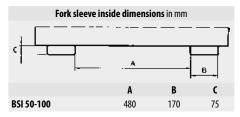
#### Individual construction on request e.g.

- hydraulic construction
- other sizes



#### The economic alternative

- simple pick-up: insert forks
- can be emptied at any height by cable operated from the driver's seat
- body with all-round reinforced edging
- special steel blade trim
- sturdy frame
- can be secured to prevent slipping



<b>Finich</b>	DAL 2000	DAL 2000	DAL 5010	DAL 6011	DAL 7005	
Finish:	RAL 2000	RAL 3000	RAL SUIZ	RAL 6011	RAL 7005	4

### SHOVEL TYPE DGS



	<b>Volume</b> (approx.) in m <sup>3</sup>	<b>Dimensions</b> in mm (I x w x h*)	Load capacity in kg	<b>Weight</b> in kg	
DGS 500	0,50	1610 x 1050 x 1370	1000	243	
DGS 700	0,70	1610 x 1210 x 1370	1000	260	
DGS 950	0,95	1610 x 1610 x 1370	1000	320	
DGS 1200	1,20	1610 x 2010 x 1370	1500	360	
	*height of shovel (without hydraulic cylinder)				

### **SHOVEL TYPE HVR**



	<b>Volume</b> (approx.) in m <sup>3</sup>	<b>Dimensions</b> in mm (I x w x h)	Load capacity in kg	<b>Weight</b> in kg
HVR 50	0,50	1645 x 1230 x 680	1600	275
HVR 75	0,75	1670 x 1630 x 685	1600	326
HVR 80 L	0,80	1705 x 1030 x 925	1600	310
HVR 100	1,00	1740 x 1830 x 775	2000	392
HVR 150	1,50	1905 x 2030 x 955	2500	474

# Hydraulic shovel with double joint and controlled movement

- sturdy frame and shovel with shield trim made of special steel
- optimised load centre
- controlled movement (forwards and backwards)
- emptied hydraulically (operated by the forklift hydraulic system)
- simple pick-up: insert forks
- can be secured to prevent slipping



Fork sleeve inside dimensions in mm

	6
A B	C
DGS 500 300 180	65
<b>DGS 700</b> 360 180	65
<b>DGS 950, 1200</b> 660 180	65

# Hydraulic shovel with 2 cylinders for controlled emptying

- sturdy frame and shovel with steel trim made of special steel
- controlled movement (forwards and backwards)
- emptied hydraulically (operated by the forklift hydraulic system)
- simple pick-up: insert forks
- can be secured to prevent slipping



Fork sleeve inside dimensions in mm

:	A Other dimensions	B	
	Α	В	C
HVR 50-80 L	420	160	65
HVR 100-150	580	195	75

Finish:

### SHEET METAL STORAGE UNITS WITH TRAYS TYPE KBR



# Space-saving, tidy storage unit for steel sheets or other materials in plate format

- frame: sturdy steel construction with retainer bar
- 6 steel trays with forks sleeves, for steel sheets measuring up to 3000 x 1500 mm
- max. loading height per tray: 120 mm
- prepared for anchoring to the ground
- 2 units KBR can be stacked i.e. max. 12 trays

Fork sleeve inside dimensions in mm

В

RAL 7005

units must be screwed together on site

	<b>Dimensions</b> in mm (I x w x h)	Load capacity in kg/tray	<b>Weight</b> in kg	C	A		
KBR 1	2240 x 1050 x 1580	1000	920		-	-	
KBR 2	2740 x 1300 x 1580	1000	1186		A	В	C
KBR 3	3240 x 1550 x 1580	1000	1472	Tray for KBR	705	195	60

RAL 5012

**RAL 3000** 

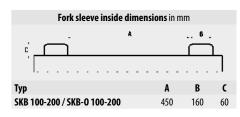
### **BROOM TYPE SKB**

Finish:

**RAL 2000** 



	<b>Dimensions</b> in mm (I x w x h)	Weight in kg
SKB 100	350 x 1000 x 410	45
SKB 150	350 x 1500 x 410	55
SKB 200	350 x 2000 x 410	65
SKB-0 100	305 x 1000 x 360	30
SKB-0 150	305 x 1500 x 360	40
SKB-0 200	305 x 2000 x 360	50



### A quick and economical way to clear parking areas, drives, paths, storage and shop floor areas, yards etc.

sturdy steel construction

RAL 6011

- fork sleeves for pick-up by a forklift truck
- can be secured to prevent slipping
- suitable for pick-up by a forklift trucks, site dumpers and other vehicles equipped with forks

RAL 3000

- durable brush elements, can be individually replaced
- spray painted

#### Types available

#### SKB

adjustable: can be positioned to the right or to the left


### SKB-0

non-adjustable

Individual construction on request

## **SNOWDOZERS TYPE SCH**





# These sturdy snowdozers are available in 4 types

- fast pick-up: insert forks
- can be secured to prevent slipping
- adjustable blade; 2 positions, to the right or left
- scraping edge screwed to the blade; quick change possible
- spray painted
- RAL 2000

#### Types available

SCH-G
SCH-S
SCH-V
SCH-F

rubber scraping edge steel scraping edge polyurethane scraping edge spring-loaded scraping edge

#### Accessories

- hydraulic blade adjuster
- Replacement scraping edge:
   -replacement steel scraping edge
   1500/1800/2100/2400 x 12 x 100 mm
   -replacement rubber scraping edge
   1500/1800/2100/2400 x 30 x 200 mm
   -replacement polyurethane scraping edge
   1500/1800/2100/2400 x 30 x 200 mm
   -replacement spring-loaded scraping edge





**Clearing width** 

adjustable

in mm

1500/1300/1100

1800/1600/1300

2100/1800/1500

2400/2100/1700

SCH-G positioned to the right

SCH 150

SCH 180

SCH 210

SCH 240

Blade

width

in mm

1500

1800

2100

2400



Weight

painted in kg

SCH-V

170

182

232

246

SCH-F

203

222

278

299

SCH-G

172

183

233

247

SCH-G positioned to the left

SCH-S

170

182

232

246

\*\* spring-loaded scraping edge

Blade

height

in mm

580\*/620/720\*\*

580\*/620/720\*\*

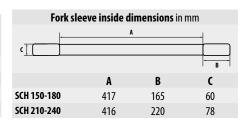
580\*/620/720\*\*

580\*/620/720\*\*

\* steel scraping edge



hydraulic blade adjuster



### **SNOWDOZER TYPE SCH-L**

Blade width

in mm

1500

1800



Blade height

in mm

585

585

Weight

in kg (painted/galv.)

120/129

129/139

All economic alternative	An	economic	alternative
--------------------------	----	----------	-------------

- fast pick-up: insert forks
- can be secured to prevent slipping
- adjustable blade to the right or to the left
- rubber scraping edge screwed to the blade; quick change possible
- spray painted or



Replacement scraping edges
 1500 x 150 x 20 mm (SCH-L 1500)
 1800 x 150 x 20 mm (SCH-L 1800)

Fork sleeve inside dimensions in mm					
	A				
¢					
			−B		
	Α	В	C		
SCH-L 1500/1800	410	168	68		

# SNOW PLOUGHS TYPE SCH-P / SCH-U

**Clearing width** 

(adjustable) in mm

1500 / 1300

1800 / 1550



SCH-P-S

SCH-L 1500

SCH-L 1800



SCH-U-S

	Blade width	Clearing width	Blade height		Weight in kg	1
	in mm	(adjustable) in mm	in mm	TypeS	TypeG	TypeV
SCH-P 150 / SCH-U 150	1500	1500/1300/1100	620	195	200	197
SCH-P 180 / SCH-U 180	1800	1800/1600/1300	620	206	212	209
SCH-P 210 / SCH-U 210	2100	2100/1800/1500	620	228	235	231
SCH-P 240 / SCH-U 240	2400	2400/2100/1700	620	252	260	256

# This sturdy snow plough automatically compensates uneven surfaces

- pendulum suspension
- shock absorbers
- uneven surfaces are no problem
- easy on the mast
- variable ground leeway thanks to adjustable runners
- adjustable blade; 2 positions, to the right and to the left

RAL 2000

- scraping edge screwed to the blade; quick change possible
- spray painted

#### **Types available**

#### SCH-P

fork sleeves above blade

#### SCH-U

••

9

fork sleeves close to the ground

S	steel scraping edge	
G	rubber scraping edge	
V	polyurethane scraping edge	
	Fork sleeve inside dimensions in mm	
	A	
¢][		
	-	-

د <u>ا</u> [			
			B
	Α	В	C
SCH-P/-U 150-180	412	165	60
SCH-P/-U 210-240	412	215	75

### **GRITTER TYPE SH**



	Funnel volume	Max. gritting range	Min. oil consumption	Max. output	Load capacity	Weight
	approx. in I	in m	in l/min	in l/min	in kg	in kg
SH	265	9	15	80	500	115

### **SPREADER TYPE STW**



STW 100 with tarpaulin



STW 260

### Suitable for salt, sand and grit

- driven by the forklift hydraulic system
- variable gritting range; can be adjusted by varying height and angle of inclination of mast
- stirring mechanism
- protective grating
- fork sleeves for pick-up by a forklift truck
- spray painted RAL 2000

#### Accessories

tarpaulin

Fork sleeve inside dimensions in mm						
	· · · ·					
۰ <u> </u>		A				
			- <u>-</u>			
	Α	В	C			
SH	670	200	70			

#### Suitable for salt and sand

- can be towed by a forklift truck or small traction engine etc.
- with solid rubber tyres (type STW 100) or with pneumatic tyres (type STW 260)
- wheel motion activates spread
- with lever to adjust spreading width and direction
- funnel spray painted RAL 3000

#### Accessories

tarpaulin



Snowdozer SCH-G with an STW 100

	Funnel volume approx. in l	Finish funnel	Max. gritting range in m	Load capacity in kg	Weight in kg
STW 100	105	painted	6	135	28
STW 260	260	painted	12	340	84

## FORKLIFT SAFETY CAGES TYPE SIKO



SIKO

	Dimensions	Floor area	Total permitted	Weight	Fork sleeve	inside dimen	sions in mm
	in mm (l x w x h)	in mm	weight in kg	in kg	A	В	C
SIKO	1090 x 1200 x 1885	800 x 1200	300	90	600	200	80
SIKO/L	1295 x 810 x 1885	1200 x 800	300	96	160	200	80

# FORKLIFT SAFETY CAGE TYPE SIKO-M





	Dimensions	Floor area	Total permitted	Weight	Fork sleeve inside dimensions in mm			
	in mm (l x w x h)	in mm	weight in kg	in kg	A	В	C	
SIKO-M	1040 x 835 x 1900	740 x 740	240	58	280	200	80	

### Forklift Safety Cages ensure safety for repairs and maintenance work

- sturdy construction made of steel tubing
- non-slip working platform
- number of persons permitted: 2
- full-length fork sleeves with safety mechanism to prevent slipping
- plate to guard against incorrect pick-up; ensures the forks are driven into the fork sleeves
- "DGUV" compliant (German Use of Work Equipment Directive) and approved by the German Association for Technical Inspection "TÜV")

#### **Types available**

#### **SIKO**

- picked up broadside by a forklift truck
- galvanized tool deposit

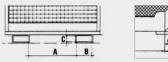
#### SIKO/L

- picked up lengthwise by a forklift truck (narrow base)
- galvanized tool deposit

#### Accessories

- 2 swivel + 2 fixed polyamide castors Ø 180 mm, one swivel castor with brake
  - construction height 225 mm

#### Fork sleeve inside dimensions in mm





### The economic alternative

sturdy construction made of steel tubing

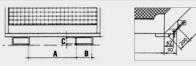


- non-slip working platform
- number of persons permitted: 2
- fork sleeves with safety mechanism
- to prevent slipping
- galvanized tool deposit
- "DGUV" compliant (German Use of Work Equipment Directive) and approved by the German Association for Technical Inspection "TÜV")



Secured by bolt to prevent slipping

Fork sleeve inside dimensions in mm



## ACCESS SAFETY PLATFORMS TYPE MB-D / MB-F / MB-K







MB-F

### **Access Safety Platforms** ensure safety for repairs and maintenance work



- number of persons permitted: 2
- fork sleeves with safety mechanism to prevent slipping
- **"DGUV" compliant (German Use of Work Equipment** Directive) and approved by the German Association for Technical Inspection "TÜV")

#### **Types available**

### MB-D

picked up broadside by a forklift truck galvanized tool deposit

#### MB-D/L

- picked up lengthwise by a forklift truck (narrow base)
- galvanized tool deposit

#### MB-F

- folding construction
- in just a few steps the platform is ready for use
- galvanized tool deposit
- picked up broadside by a forklift truck

### **MB-K-IV**

- according to DIN EN 14502-1
- load capacity 300 kg
- support legs, 135 mm ground leeway
- galvanized roof
- galvanized tool deposit inside
- standard includes a 4-leg chain
- pick up by crane
- PPE anchor points (personal protective equipment)

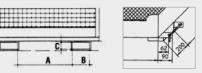
#### Accessories

- 2 swivel + 2 fixed polyamide castors Ø 180 mm, one swivel castor with brake - construction height 220 mm (not type MB-K-IV)
- PPE anchor points (personal protective equipment) not type MB-K-IV or MB-F



PPE anchor points (personal protective equipment)

#### Fork sleeve inside dimensions in mm



	<b>Dimensions</b> in mm (I x w x h)	Floor area in mm	Total permitted weight in kg	Weight in kg (painted/galv.)	Α	В	c
MB-D	1040 x 1210 x 1890	800 x 1200	300	120 / 132	600	200	80
MB-D/L	1290 x 805 x 1890	1200 x 800	300	120 / 132	160	200	80
MB-F	1100 x 1210 x 1895	1000 x 1200	300	120 / 132	600	200	80
MB-K-IV	800 x 1200 x 2305	800 x 1200	470	170 / 183	-	-	-

MB-K-IV

Finish:

**RAL 2000** 



# **ACCESS SAFETY PLATFORM TYPE MB-II**



#### Can be picked up by a forklift either broadside or lengthwise (narrow base); "stop" plates block the fork pockets not in use.

- sturdy construction made of square tube
- picked up broadside or lengthwise (narrow base)
- non-slip floor plate
- number of persons permitted: 2
- fork sleeves with safety mechanism to prevent slipping
- two folding mesh back screens
- "stop" plates block the fork pockets not in use
- galvanized tool deposit
- "DGUV" compliant (German Use of Work Equipment Directive) and approved by the German Association for Technical Inspection "TÜV")

### Accessories

- 2 swivel + 2 fixed polyamide castors Ø 180 mm, one swivel castor with brake - construction height 225 mm
- PPE anchor point (personal protective equipment)

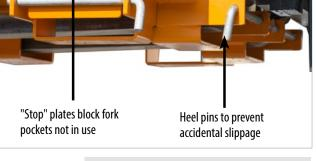


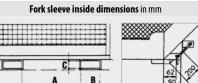
Safety chains to secure folding mesh back screens



Folding mesh back screens help save storage space

in mn	n(lxwxh) inmm	weight in kg	(painted/galv.)	Δ	D	
			(punica/guiv.)	n	D	Ľ
<b>MB-II</b> 1040 x	1300 x 2155 800 x 120	00 300	127 / 136	600 190	200 200	80 80





Finish:	RAL 2000	hot-dip galvanized

## ACCESS SAFETY PLATFORM TYPE MB-I











MB-I secured to the forklift by chain



Safety mechanism for a straddle stacker

Secured by bolt to prevent slipping from the forklift truck

		Dimensions	Floor area	Floor area Total permitted W		Fork sleeve inside dimensions in mm				
		in mm (l x w x h)	in mm	weight in kg	in kg	Α	В	C		
MB-I	MB-I/A	775 x 800 x 2050	645 x 650	180	60	165	210	85		

# ACCESS SAFETY PLATFORM TYPE MB-ST





MB-ST/T

	Dimensions	Floor area	Total permitted	Weight	Fork sleeve	inside dimen	sions in mm
	in mm (l x w x h)	in mm	weight in kg	in kg (painted/galv.)	A	В	C
MB-ST	1040 x 1335 x 1890	800 x 1200	300	130 / 142	600	200	80
MB-ST-L	1300 x 930 x 1890	1200 x 800	300	136 / 146	160	200	80
MB-ST/T	1050 x 1415 x 1890	800 x 1200	300	140 / 151	600	200	80
MB-ST/T-L	930 x 1375 x 1890	1200 x 800	300	136 / 146	160	200	80

### Access Safety Platform for straddle stackers or forklifts that ensure safety for repairs and maintenance work at height

- number of persons permitted: 1
- "DGUV" compliant (German Use of Work Equipment Directive) and approved by the German Association for Technical Inspection "TÜV")
- fork sleeves
- safety mechanism to prevent slippage for both straddle stackers and forklift trucks
- galvanized tool deposit
- 4 support legs
- finish: painted

#### Types available MB-I

MB-I/A

as described above

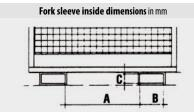


**RAL 2000** 

- PPE anchor point (personal protective equipment)
- TÜV Austria

#### Accessories

 PPE anchor point (personal protective equipment) (MB-I)



# For work at height such as storage and retrieval operations or stocktaking

- number of persons permitted: 1
- fork sleeves with safety mechanism to prevent slipping
- galvanized tool deposit

#### **Types available**

#### **MB-ST**

- two-hand control switch, flash light, cable retractor with 8 m cable, plug, socket and spare plug
- picked up broadside by a forklift truck

#### **MB-ST-L**

like the MB-ST, but picked up lengthwise (narrow base)

#### MB-ST/T

- similar to type MB-ST, but with circuit breaker for the door
- all-round safety mesh

#### MB-ST/T-L

like the MB-ST/T but picked up lengthwise (narrow base)

#### Accessories

PPE anchor point (personal protective equipment)

Finish:

RAL 2000

hot-dip galvanized

# **ACCESS SAFETY PLATFORMS TYPE MB-A / MB-B**





MB-A/L



MB-A/D





MB-A/D/L



MB-B/L

Types available
MB-A
certified by "TÜV" Austria picked up broadside by a f

le by a forklift truck PPE anchor points for protective equipment according to the current Austrian "ÖNORM" standard

**TÜV Austria** 

Access Safety Platforms ensure safety for

repairs and maintenance work number of persons permitted: 2 fork sleeves with safety mechanism to

prevent slipping

galvanized tool deposit



- MB-A/L: picked up lengthwise (narrow base)
- MB-A/D: with roof, picked up broadside

MB-A/D/L: with roof, picked up lengthwise (narrow base)

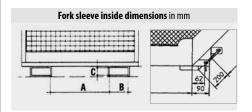
#### MB-B

- with automatic door latch
- picked up broadside by a forklift truck
- MB-B/L: picked up lengthwise (narrow base)

#### Accessories

- 2 swivel + 2 fixed polyamide castors Ø 180 mm, one swivel castor with brake
- construction height 225 mm PPE anchor points (personal protective equipment)





	<b>Dimensions</b> in mm (I x w x h)	Floor area in mm	<b>Total permitted</b> weight in kg	<b>Weight</b> in kg (painted/galv.)	A	В	C
MB-A	1050 x 1200 x 2090	800 x 1200	300	135 / 145	600	200	80
MB-A/L	1300 x 825 x 2090	1200 x 800	300	135 / 145	160	200	80
MB-A/D	1050 x 1215 x 2105	800 x 1200	300	157 / 167	600	200	80
MB-A/D/L	1300 x 825 x 2105	1200 x 800	300	157 / 167	160	200	80
MB-B	1045 x 1210 x 1890	800 x 1200	300	130 / 139	600	200	80
MB-B/L	1290 x 805 x 1890	1200 x 800	300	130/139	160	200	80

Finish:

RAL 2000 hot-dip galvanized 51

# **EXTENSIBLE CRANE ARMS TYPE KT / KTH**





Hydraulic extension function (KTH)

KTH extended and at an elevated working height

# A crane arm increases the reach of the forklift truck

- steel construction
- secured by chain to prevent slipping

#### **Extensible constructions**

- extension arm is positioned inside the shell and can be extended in 8 steps to reach full length; locked in position using the pin provided
- 14 possible positions; 2 swivel hooks

### KT

rigid construction

### KTH

- variable working height, can be fixed in each of the positions using the pin provided
- a choice of 3 angles: 15°, 30° or 45°

#### **Fixed-length constructions**

5 possible positions; 1 swivel hook

### KT-K

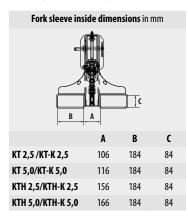
rigid construction

#### KTH-K

- variable working height, can be fixed in each of the positions using the pin provided
- a choice of 3 angles: 15°, 30° or 45°

#### Accessories

 hydraulic extension function (max. 1000 mm, for KT and KTH)





#### KT-K

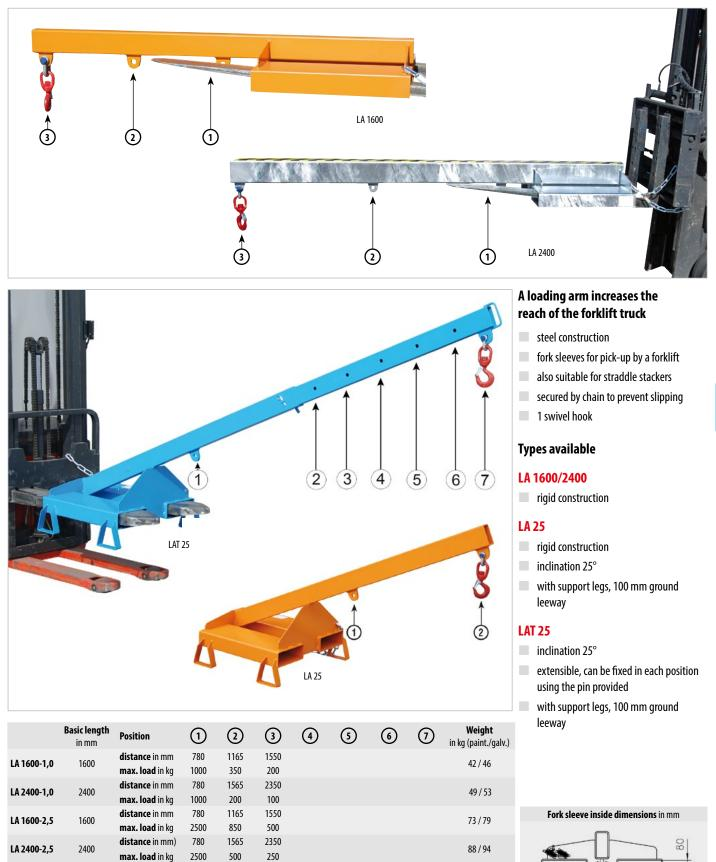
	Position	1	2	3	4	5	6	7	8	9	10	11	12	13	14	<b>Dimensions lxwxh</b>	Weight
	Distance in mm	710	1000	1290	1590	1870	2055	2255	2455	2655	2855	3055	3255	3455	3655	in mm	paint./galv. in kg
KT-K 2,5	Load capacity in kg	2500	2500	2500	1800	1400	-	-	-	-		-			-	2000 x 490 x 480	135 / 145
KT 2,5	Load capacity in kg	2500	2500	2500	1800	1400	1200	1050	950	850	770	700	650	600	560	2160 x 490 x 480	175 / 188
KT-K 5,0	Load capacity in kg	5000	3550	2750	2250	1950	-	-	-	-	-	-	-			2000 x 500 x 520	160 / 172
KT 5,0	Load capacity in kg	5000	3550	2750	2250	1950	1700	1550	1400	1300	1200	1150	1050	1000	950	2160 x 500 x 520	210 / 226
	Distance in mm	695	990	1285	1580	1825	2090	2290	2490	2690	2890	3090	3290	3490	3690		
KTH-K 2,5	Load capacity in kg	2500	2500	2500	1800	1400	-	-	-	-	-	-	-	-	-	2050 x 540 x 560	160 / 172
KTH 2,5	Load capacity in kg	2500	2500	2500	1800	1400	1200	1050	950	850	770	700	650	600	560	2200 x 540 x 560	203 / 218
KTH-K 5,0	Load capacity in kg	5000	3550	2750	2250	1950	-	-	-	-	-	-	-	-	-	2050 x 550 x 600	184 / 198
KTH 5,0	Load capacity in kg	5000	3550	2750	2250	1950	1700	1550	1400	1300	1200	1150	1050	1000	950	2200 x 550 x 600	235 / 253
				D	momh	w to cho	ck tha l	and con	a city of	the fork	lift true	k in aua	ction				

KTH-K at an elevated working height

Remember to check the load capacity of the forklift truck in question!

Finish:	RAL 2000	RAL 3000	RAL 5012	RAL 6011	RAL 7005	hot-dip galvanized

# LOADING ARMS TYPE LA / LAT



 Finish:
 RAL 2000
 RAL 3000
 RAL 5012
 RAL 6011
 RAL 7005
 hot-dip galvanized

Remember to check the load capacity of the forklift in question!

distance in mm

max. load in kg

LA 1600-5,0

LA 2400-5,0

LA 25-1,0

LAT 25-1,0

0ĦD


104 / 112

124/132

47/51

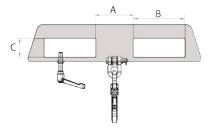
55/59

### **CRANE HOOK TYPE LH**



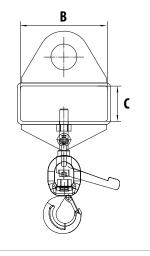


#### Fork pocket inside dimensions (drawing Type LH-II)





#### Fork pocket inside dimensions (drawing Type LH-I)



#### Pick up and transport heavy loads safely

### Types available

### LH-I

- picked up on 1 fork or by crane
- can be secured to prevent slipping
- with swivel hook
- various load capacities

### LH-II

- picked up on 2 forks
   (also suitable for straddle stackers)
- clamping lever to prevent slippage; can be fixed in 3 different positions, suitable for various fork widths
- with swivel hook
- various load capacities



#### LH-I 1,0 with Drum Traverse FT/M

	Load capacity	Dimensions	Weight	Fork p	ocket inside dimension	s in mm
	in kg	in mm (l x w x h)	in kg (painted/galv.)	Α	В	C
LH-I 1,0	1000	300 x 180 x 395	9 / 10	-	168	68
LH-I 1,5	1500	300 x 180 x 420	9 / 10	-	168	68
LH-I 2,0	2000	300 x 180 x 420	10 / 11	-	168	68
LH-I 2,5	2500	300 x 180 x 455	10 / 11	-	168	68
LH-I 3,0	3000	300 x 180 x 465	11 / 12	-	168	68
LH-II 1,5	1500	170 x 750 x 385	21/23	160	220	80
LH-II 2,5	2500	170 x 750 x 425	22 / 24	160	220	80
LH-II 5,0	5000	180 x 750 x 490	31/34	160	220	80
LH-II 7,5	7500	180 x 750 x 555	35/38	160	220	80

Finish:

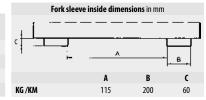
# KIPPOMAT TYPE KG / KM







	<b>Dimensions</b> in mm (I x w x h)	Tilting angle in degrees	Max. load capacity in kg	<b>Weight</b> in kg
KG-A	1845 x 1160 x 1020	135	500	200
KG-B	1845 x 1160 x 1020	135	500	195
KG-C	1845 x 1160 x 1020	160	500	160
KM	1845 x 1370 x 960	135	600	177



### **TIPPING EQUIPMENT TYPE KGM**



#### For transporting, emptying and cleaning Euro pallet cages manufactured to DIN 15155

- similar to type KM, except that the pallet cage is securely locked in position by a clamping fixture
- finish galvanised

#### **Types available**

#### KG-A

emptied hydraulically (operated by the forklift hydraulic system)

#### KG-B

 emptied manually; fitted with an adjustable dumping brake

### KG-C

emptied manually

### KM

The KM is an indispensable aid for transporting, emptying and cleaning large volume wheelie bins (1100 litres with 4 wheels) and manufactured to DIN EN 840-3

- sturdy frame with fork sleeves and tipping mechanism
- can be secured to prevent slipping
- 2 bolts (for steel bins) 2 folding fixing arms (for plastic bins) secure the bins during emptying
- a steel cable holds the lid open
- emptied hydraulically, operated by the forklift hydraulic system; operating pressure: min. 130 bars
- controlled movement (forwards and backwards)
- stepless capacity regulation valve controls emptying speed
- fixture to hook up hydraulic hoses, steel cable and safety chain
- finish galvanised

#### Easy to use with any forklift truck

- mechanical
- can be emptied at any height by cable operated from the driver's seat
- easily attached to the forklift; immediately ready for operation
- can be secured to prevent slipping

### Accessories

adjustable dumping brake

### Manufactured to your container specification.

## WHEELIE BIN JACK TYPE MH



	Max. no. of 80-360 l wheelie bins	Max. no. of 1100 I wheelie bins	<b>Dimensions</b> in mm (I x w x h)	Load capacity in kg	Weight painted in kg
MH-I	1	-	1030 x 585 x 680	200	65
MH-II	2	1	1030 x 1070 x 680	400	71
MH-III	3	-	1030 x 1595 x 680	600	79

## WHEELIE BIN TIPPING STATION TYPE MKS



	<b>Dimensions</b> in mm (I x w x h)	Load capacity in kg	Weight painted in kg
MKS-F	1570 x 980 x 1720	110	115
MKS-H	1570 x 980 x 1720	110	115
MKS-12V	1570 x 880 x 1720	110	154
MKS-230V	1570 x 880 x 1720	110	141

# A safe and efficient way to transport wheelie bins

- sturdy frame with fork sleeves
- rubber guard(s) to prevent damage to wheelie bin(s)
- gripping mechanism screwed to frame
- available for 1, 2 or 3 wheelie bins
- can be secured to prevent slipping

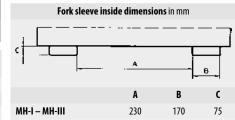
#### **Types available**

#### MH-I and MH-III

for wheelie bins manufactured to DIN EN 840-1, for plastic wheelie bins (80 - 360 litre) and 240 litre metal wheelie bins

#### MH-II

for 1100 litres wheelie bins, pick-up comb



# For emptying and cleaning 120/240 litre wheelie bins

- hydraulic or electric drive
- approx. 39 strokes required for hydraulic operation
- tilting angle up to 135°
- emptying height approx. 1480 mm
- 2 swivel + 2 fixed polyamide castors Ø 180 mm, both swivel castors with brake
   - construction height 225 mm

#### **Types available**

#### MKS-F

with foot pump

#### MKS-H

- with hand pump
- MKS-12V
- electro-hydraulic 12 V (without charger)

#### **MKS-230V**

electro-hydraulic 230 V

#### Accessories

external battery charger for electro-hydraulic
 12V drive

Finish:

RAL 5012

### **BIN EMPTIER TYPE SV**



#### A safe and efficient way of emptying 120 litre wheelie bins - easy on the back

- bin emptier suitable for Tilting Container type GU 1000 and type GU 1500 (please refer to page 9) without castors
- is hooked over the front edge of a tilting container
- safety fastening
- gas compression springs make light work of emptying

Emptying Set in use on site







Hook the unit in place....

...tilt the unit and empty the bin - it's easy!.

	Volume	Dimensions	Load capacity	Weight
	(approx.) in m <sup>3</sup>	in mm (l x w x h)	in kg	painted in kg
SV 1000		1035 x 705 x 695	60	16
SV 1500		1035 x 705 x 945	60	16
GU 1000	1,00	1640 x 1280 x 780	1500	184
GU 1500	1,50	1640 x 1280 x 1090	1500	215

### WHEELIE BIN TIPPER TYPE MK



### For emptying and cleaning 80/120 or 240 litre wheelie bins

- sturdy steel construction
- fork sleeves for pick-up by a forklift
- suitable for pick-up by forklifts, site dumpers and other vehicles with forks
- can be secured to prevent slipping and unintentional emptying
- self-locking hooks hold the wheelie bin securely in place during emptying

Fork sleeve inside dimensions in mm				
·  _L	. <u>.</u>		<u> </u>	
	Α	В	C	
MK 120	580	170	75	
MK 240	670	170	75	

	Max. no. of wheelie bins x litres	<b>Dimensions</b> in mm (I x w x h)	Load capacity in kg	Weight painted in kg	
MK 120	1 x 80/120	1000 x 930 x 925	250	61	MK 120
MK 240	1 x 240	1000 x 1020 x 1060	250	66	MK 240

Finish:	RAL 2000	RAL 3000	RAL 5012	RAL 6011	RAL 7005

## FORKLIFT TENDER SYSTEM TYPE STS



STS with anti-slip "Betosieb" boards



Transporting long materials; tight turning circle (direct pick-up)



STS with stakes



Used to transport extremely heavy and bulky components; 12 m long, load capacity 20 t

	<b>Dimensions</b> in mm (I x w x h)	Loading surface in mm (I x w)	<b>Load capacity</b> in kg	Weight painted in kg		
STS 2,5	3625x 2000 x 365	2500 x 2000	5000	570		
STS 5,0	6125 x 2000 x 365	5000 x 2000	5000	875		
Customized dimensions and other load canacities available on request!						

### Optimises material handling with a forklift. Routes can be better organised, more efficient use, i.e. higher load capacity per route

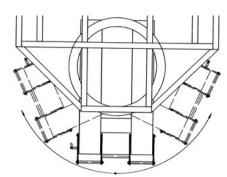
- sturdy frame made of steel tubing
- loading surface: either wooden or "Betosieb" boards
- slewing ring with fork sleeves and anti-slip feature
- 2 supporting feet
- 2 heavy duty wheels Ø 300 x 100 mm

#### Individual construction on request

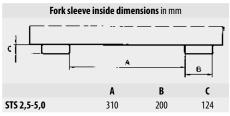
e.g. superstructures such as additional plug-in level, stakes, drop sides, shelving, sump trays







Slewing ring with fork sleeves



# LONG MATERIAL SIDECAR TYPE LSW



# Sidecar with fold-out fork pockets for transporting long material

- sturdy steel construction
- fold-out fork pockets
- four plug-in stakes
- pick up to the side of the forklift
- set of 4 polyamide swivel castors,2 of them with a brake

#### Individual construction on request

Fork pocke	t inside dimensio	ns in mm
د [	B	
	В	C
SW 1,3-2,5	200	80

	Dimensions	Dimensions	Load capacity	Weight
	fork pockets upright in mm	fork pockets folded out in mm	in kg	in kg (painted/galv.)
LSW 1,3	2070 x 1090 x 730	2070 x 1300 x 730	1350	82 / 88
LSW 2,5	2070 x 1090 x 730	2070 x 1300 x 730	2550	82 / 88

## LONG MATERIAL CARRIER TYPE LGT



### Ideal for transporting otherwise unsteady or long loads such as plastic pipes or long material

- sturdy steel construction
- forks quickly and easily inserted
- secured with a bolt to prevent accidental slipping

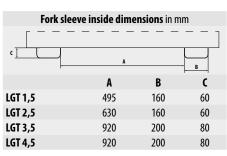
#### Individual construction on request



L



	Dimensions	Useable length	Load capacity	Weight
	(l x w x h) in mm	in mm	in kg	in kg (painted/galv.)
LGT 1,5	1390 x 2000 x 280	1200	1500	207 / 223
LGT 2,5	1390 x 3000 x 280	1200	2500	243 / 262
LGT 3,5	1410 x 4000 x 300	1200	3500	315 / 339
LGT 4,5	1410 x 5000 x 300	1200	4500	350 / 377



Finish:	RAL 2000	RAL 3000	RAL 5012	RAL 6011	RAL 7005	hot-dip galvanized

### LONG LOAD HANDLER TYPE LSL



### Load from 2 sides; makes light work of handling long loads - easy to load and unload

- sturdy steel construction
- pick-up from 2 sides
- forks easily inserted
- can be secured to prevent slipping from forks
- 2 lashing straps to secure the load



Securely held ...



Picking up long material



You can't pass through a gate with long material unless you have an LSL!



....by lashing straps



Position: load at the front for loading and unloading



Use the LSL for long material and easily pass through gates or navigate narrow aisles

				Fork	Fork sleeve inside dimensions in mm		mm
				<u>ر ا</u>		·	
	Dimensions	Load capacity	Weight		ļ	A	<u> </u>
	in mm (l x w x h)	in kg	in kg (painted/galv.)		Α	В	C
LSL	1465 x 1100 x 145	750	104 /112	LSL	495	150	60

60	Finish:	RAL 2000	RAL 3000	RAL 5012	RAL 6011	RAL 7005	hot-dip galvanized

# PLATFORM FOR OFF-CUTS TYPE RGP



# Platform used to collect and tip out materials such as off-cut grid, chip board, sheet metal


- sturdy platform with fork sleeves
- can be emptied at any height by cable operated from the driver's seat
- can be secured to prevent slipping and unintentional emptying

#### Individual construction on request

	Dimensions	Load capacity	Weight
	in mm (l x w x h)	in kg	in kg (painted/galv.)
RGP-1	1540 x 2500 x 375	2000	378 / 408
RGP-2	1790 x 3000 x 375	2000	448 / 482
RGP-3	1790 x 4000 x 375	2000	545 / 605

## CONTAINER FOR LONG MATERIALS TYPE LGK





Fork sleeve inside dimensions in mm

A

600

B

200

C

65

### plastic profiles, metal rods

- can be emptied at any height by cable operated from the driver's seat
- floor, rear wall and inclined wall reinforced (u-profiles)
- no side walls

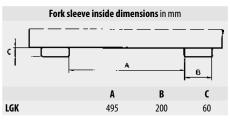
RGP 1-3

can be secured to prevent slipping and unintentional emptying

#### Accessories

- 2 swivel + 2 fixed polyamide castors Ø 180 mm, one swivel castor with brake
  - construction height 225 mm

#### Individual construction on request



Finish:	RAL 2000	RAL 3000	RAL 5012	RAL 6011	RAL 7005	hot-dip galvanized

## **GAS CYLINDER WALL BRACKETS TYPE GWH**





GWH 320-I

GWH 230-II

	Max. no. of cylinders	For gas cylinder Ø in mm	<b>Dimensions</b> in mm (I x w x h)	<b>Weight</b> in kg
GWH 140-I	1	140	200 x 90 x 50	1
GWH 140-II	2	140	420 x 90 x 50	2
GWH 140-III	3	140	640 x 90 x 50	3
GWH 230-I	1	230	290 x 135 x 50	1
GWH 230-II	2	230	600 x 135 x 50	2
GWH 230-III	3	230	910 x 135 x 50	4
GWH 320-I	1	320	380 x 180 x 50	2
GWH 320-II	2	320	780 x 180 x 50	3
GWH 320-III	3	320	1180 x 180 x 50	5

**GAS CYLINDER PALLETS TYPE SFP** 





	Storage area max. number of cylinders	<b>Dimensions</b> in mm (I x w x h)	Load capacity in kg	<b>Weight</b> in kg
SFP 4	4 x Ø 250 mm	500 x 860 x 1080	350	55
SFP 8	8 x Ø 250 mm	1100 x 860 x 1080	700	89

#### Safe storage of 1, 2 or 3 gas cylinders

- sturdy steel sheet construction, hot-dip galvanized
- with safety chain
- pre-drilled holes for wall mounting
- single, double or triple bracket to hold cylinders of Ø 140, 230 or 320 mm



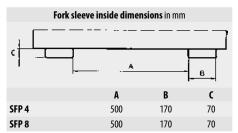
GWH 230-III

### A safe and economical way to transport up to 8 gas cylinders with less effort

- sturdy frame with fork sleeves
- with safety chains
- restrictive braces to prevent tilting sideways
- with fixture to hook up hoses and caps

Note:

Please refer to pages 120 - 124 for other products related to safe storage of gas cylinders



Finish:

## **BATTERY CHARGING STATION TYPE BL**



BL with CEEform socket 400 V charging the battery of an electric forklift truck

BL 1-3

(I x w x h) in mm 915 x 445 x 1945

Dimensions

FORK	PROT	<b>ECTION</b>	TYPE	GZS
------	------	---------------	------	-----



Dimensions in mm 200 x 995 x 100 **Weight** in kg 5 How to charge industrial truck batteries and comply with the German guidelines for risk management:

- "BGHW", "VdS" information sheet 2259
- sturdy frame, height can be adjusted
- prepared for wall mounting or anchoring to the ground

RAL 2000

- folding table for small battery chargers
- warning signs, eye wash
- shelf for gloves and safety goggles
- RCD <= 300 mA
- 2 safety sockets 16 A 230 V, fixture for charging cable
- finish: painted

#### Types available

#### BL 1

without CEEform socket

#### BL 2

with CEEform socket16A, 400V

#### BL 3

Weight

in kg

48


with CEEform socket 32A, 400V

#### Accessories

- 6 kg fire extinguisher including fixture
- fixture for water receptacle

#### Fork Protection that complies with the German vehicle registration law "StVZO" § 30 c (1)

- steel sheet construction with fork sleevessimple pick-up
- with red and white striped warning band
- can be secured to prevent slipping: length of forks max. 1200 mm
  - Please indicate the length of forks,
  - if they exceed 1200 mm
  - finish: painted RAL 3000



 B
 B

 A
 B
 C

 280
 160
 40

# FORK PALLET TYPE GZP



#### The safe way to store and handle forks

- sturdy steel construction
- storage of 4 or 8 forks per pallet, max. cross section forks 180 x 90 mm
- forks individually secured on GZP 4; secured in pairs on GZP 8
- full-length runners for storage on pallet shelves
- pick-up on all sides for a forklift or pallet truck
- finish hot-dip galvanized





4



Weight

in kg

28

29

Dimensions (I x w x h) in mm 1200 x 800 x 350 1200 x 800 x 350



## FORK LIFTER TYPE GZH

GZP 4

GZP 8



### Makes light work of changing fork tines

- the German accident prevention regulations ("UVV") stipulate the use of transport equipment for some jobs i.e. to avoid manual handling
- load capacity 150 kg
- finish: painted RAL 3000

#### **Types available**

#### **GZH-A**

max. cross section forks: 125 x 55 mm

#### **GZH-B**

max. cross section forks: 145 x 65 mm

### FORK EXTENSIONS TYPE GO / GG







#### Open construction GO

Length		1600 mm	1800 mm	2000 mm
For fork cross section (w x h) in mm	Outside dimensions (w x h) in mm	Item No.	Item No.	Item No.
80 x 40	106 x 48	4475-10-4000	4475-11-4000	4475-12-4000
100 x 40	128 x 48	4475-13-4000	4475-14-4000	4475-15-4000
100 x 45	128 x 53	4475-13-4500	4475-14-4500	4475-15-4500
100 x 50	128 x 58	4475-13-5000	4475-14-5000	4475-15-5000
120 x 40	148 x 48	4475-16-4000	4475-17-4000	4475-18-4000
120 x 50	148 x 58	4475-16-5000	4475-17-5000	4475-18-5000
125 x 45	153 x 53	4475-19-4500	4475-20-4500	4475-21-4500
125 x 50	153 x 58	4475-19-5000	4475-20-5000	4475-21-5000
150 x 50	181 x 58	4475-22-5000	4475-23-5000	4475-24-5000
150 x 70	181 x 78	4475-22-7000	4475-23-7000	4475-24-7000
	Other dimonsi	ang ayailahla an ra	auacti	

#### Other dimensions available on request!

	1600 mm	1800 mm	2000 mm
Outside dimensions (w x h) in mm	Item No.	Item No.	Item No.
106 x 66	4475-40-4000	4475-41-4000	4475-42-4000
128 x 66	4475-43-4000	4475-44-4000	4475-45-4000
128 x 71	4475-43-4500	4475-44-4500	4475-45-4500
128 x 76	4475-43-5000	4475-44-5000	4475-45-5000
148 x 66	4475-46-4000	4475-47-4000	4475-48-4000
148 x 76	4475-46-5000	4475-47-5000	4475-48-5000
153 x 71	4475-49-4500	4475-50-4500	4475-51-4500
153 x 76	4475-49-5000	4475-50-5000	4475-51-5000
181 x 76	4475-52-5000	4475-53-5000	4475-54-5000
181 x 96	4475-52-7000	4475-53-7000	4475-54-7000
	(w x h) in mm 106 x 66 128 x 66 128 x 71 128 x 76 148 x 66 148 x 76 153 x 71 153 x 76 181 x 76	Outside dimensions (w x h) in mm         Item No.           106 x 66         4475-40-4000           128 x 66         4475-43-4000           128 x 71         4475-43-4500           128 x 76         4475-43-4500           128 x 76         4475-43-5000           148 x 66         4475-44-4000           148 x 76         4475-46-5000           153 x 71         4475-49-4500           153 x 76         4475-49-5000           181 x 76         4475-52-5000           181 x 96         4475-52-7000	Outside dimensions (w x h) in mm         Item No.         Item No.           106 x 66         4475-40-4000         4475-41-4000           128 x 66         4475-43-4000         4475-41-4000           128 x 71         4475-43-4000         4475-44-4500           128 x 76         4475-43-5000         4475-44-4500           128 x 76         4475-43-5000         4475-44-5000           148 x 66         4475-46-4000         4475-47-4000           148 x 76         4475-46-5000         4475-47-5000           153 x 71         4475-49-4500         4475-50-4500           153 x 76         4475-49-5000         4475-50-5000           181 x 76         4475-52-5000         4475-53-5000           181 x 96         4475-52-7000         4475-53-7000

#### Other dimensions available on request!



Occasionally, loads which are actually longer than the forks of the forklift truck have to be lifted or transported from A to B. That's when it is essential to have fork extensions at the ready

- sturdy steel construction
- insert tines (forks) easily done, immediately ready to use
- secured by bolt
- tapered fork tips

#### **Types available**

#### **G0**

- open construction
- open at the bottom

### GG


- closed construction
- closed at the bottom



Secured by bolt

#### Please note!

The length of the existing forks must be at least 60 % of the total required length!

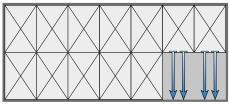


# **TWO-WHEELED PALLET PICKER TYPE PZ**



# Helps save valuable time unloading pallets from a truck

- used to draw forward pallets that the forklift cannot reach
- easy to insert into the pallet; fast and safe
- sturdy construction made of hot-dip galvanized steel
- additional painted finish on request
- requires small storage space; the handle (with grip) can be removed and disassambled
- finish hot-dip galvanized







Being inserted into the pallet

ΡZ

**Dimensions** in mm (I x w x h) 1170 x 610 **Transport Dimensions** in mm (l x w x h) 540 x 630 x 225 Drawing the pallet into the "front row" using a forklift truck

Towing Capacity in kg	Length of Chain in mm	Weight in kg
1000	1820	17

## **TYRE FITTING EQUIPMENT TYPE RM**




# Easy tyre fitting for trucks, buses and forklift trucks

- enormous time saving
- adjustable rotating pick-up
- no damage to wheel nuts
- length of the handle can be adjusted
- finish: painted RAL 5012

	Weight (kg)
RM	17


## **SHUNTING AID TYPE RH**







	<b>Dimensions</b> (I x w x h)	Length of fork sleeves	Fork sleeves inside dim.	Distance between fork sleeves		<b>d capacity</b> I kg
	in mm	in mm	(w x h) in mm	in mm	coupling ball	trailer coup
RH	405 x 550 x 170	405	168 x 68	200	100	-
RH-RM	1455 x 685 x 245	1200	200 x 80	200	-	650
RH-RMK	1525 x 685 x 340	1200	200 x 80	200	100	650
RH-RA	1450 x 685 x 280	1200	200 x 80	200	-	250
RH-RAK	1505 x 685x 340	1200	200 x 80	200	100	250



A shunting aid makes light work of manoeuvring trailers on company premises, for example on the shop floor

- sturdy fork sleeves for pick-up by a forklift truck
- safety feature to prevent slipping
- easy to connect

#### **Types available**

RH coupling ball

### **RH-RM**

with trailer coupling Rockinger RO 805 B with bolt Ø 31,5 mm

### **RH-RMK**

similar to type RH-RM, but with coupling ball

#### **RH-RA**

with automatic trailer coupling Rockinger RO 244-2 with bolt Ø 25 mm

#### **RH-RAK**

Weight

77

upling

similar to type RH-RA, but with coupling ball

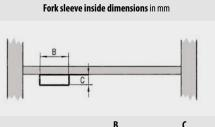
# LOADING SUPPORT TYPE VS



	<b>Dimensions</b> (I x w x h) in mm	Load capacity in kg	<b>Weight</b> in kg
VS	1600 x 1200 x 950-1200	15000	170

### Loading support to facilitate loading and unloading articulated trucks up to 25 tonnes

- sturdy steel construction with one fork sleeve
- can easily be picked up and positioned accurately - no need for the operator to leave his seat
- high stability thanks to the relatively wide construction which has 4 feet under the base
- inclined anti-slip contact surface compensates different heights of trailers and prevents the trailer from tipping over or rolling away



180

VS

60

### **DRUM LIFTER TYPE RS**



RS-II/M



#### Safe and fast handling of filled drums

- sturdy steel construction
- clear line of vision for the driver
- galvanized gripping head as a standard feature
- rubber guard(s) to prevent damage to drum(s)
- gripping mechanism screwed to frame
- incredible gripping strength
- can be secured to prevent slipping

#### Types available

#### RS/M

for filled 200 litre steel bunghole drums, steel drums with a lid, rolling hoop drums and 220 litre plastic L-ring drums

#### **RS/91**

- for filled 200 litre steel bunghole drums, steel drums with a lid, 220 litre plastic L-ring drums and plastic double L-ring drums
- with broad drum support plate

#### Accessories

- supporting feet for straddle stackers
- hydraulic grip lock

#### Individual construction on request e.g.

"ex"-zone constructions in compliance with EU directive 2014/34/EU





RS-I/M with supporting feet for straddle stackers

Finish:



RS-I/91 with hydraulic grip lock

	Max. no. of 200 l drums	Load capacity in kg	<b>Dimensions</b> in mm (I x w x h)	Weight in kg (painted/galv.)
RS-I/M	1	800	1295 x 585 x 925	94 / 103
RS-I/91	1	800	1295 x 585 x 925	94 / 103
RS-II/M	2	1600	1185 x 940 x 925	139/153
RS-II/91	2	1600	1185 x 940 x 925	139 / 153



with broad drum support plate (RS/91)

Fork sleeve inside dimensions in mm						
		A				
¢						
			<del>· B</del> ·			
	A	В	C			
		-	•			
RS-I/M	230	170	75			
RS-I/91	230	170	75			
RS-II/M	530	170	75			
RS-II/91	530	170	75			

### **DRUM LIFTER TYPE RS/D 91**



RS-I/D 91

	Max. no. of	Load capacity	<b>Dimensions</b>	Weight
	200 l drums	in kg	in mm (l x w x h)	painted in kg
RS-I/D 91	1	800	1285 x 585 x 810	94 / 103
RS-II/D 91	2	1600	1285 x 940 x 810	139 / 159

## DRUM LIFTER TYPE RS 60



RS 60-I, suitable for drums with a min. height of 500 mm and with a top rim



Special constructions available too: e.g. for 30/50 liter beer kegs

### For transporting filled plastic drums with a lid and conical drums with a lid ranging from 110 to 220 litres

- adjustable drum support plate to fit drums of various sizes
- frame construction identical to RS-/M
  - galvanized gripping head as a standard feature
- can be secured to prevent slipping

### Individual construction on request e.g.

"ex"-zone constructions in complia
 with EU directive 2014/34/EU

npliance	<mark>3</mark>	x

Fo	ork sleeve inside d	<b>imensions</b> in	mm
		A	
¢]			
			<del>∙</del>
	Α	В	C
RS-I/D91	230	170	75
RS-II/D91	534	170	75

# The drum lifter to use for filled 60 litre steel bunghole drums

- sturdy construction
- clear line of vision for the driver
- galvanized gripping head as a standard feature
- rubber guard(s) to prevent damage to drum(s)
- gripping mechanism screwed to frame
- incredible gripping strength
- can be secured to prevent slipping

### Accessories

supporting feet for straddle stacker

#### Individual construction on request e.g.

 "ex"-zone constructions in compliance with EU directive 2014/34/EU

/C	
\C	Χ/
	<u> </u>

Fork sleeve inside dimensions in mm						
	+	A	+			
د <u>] [</u>						
	Α	В	C			
RS 60-I	120	140	60			
RS 60-II	360	140	60			

	Max. no. of	Load capacity	Dimensions	Weight
	60 l drums	in kg	in mm (l x w x h)	in kg (painted/galv.)
RS 60-I	1	100	1050 x 410x 560	32 / 35
RS 60-II	2	200	1050 x 650x 550	45 / 50

### **DRUM TIPPER TYPE FD**



FD-K





	<b>Dimensions</b> in mm (I x w x h)	Tipping process by	Drum (Ø) in mm	<b>Load capacity</b> in kg	Range of rotation in degrees	<b>Weight</b> in kg (painted/galv.)
FD-K	1245 x 1100 x 610	loop chain	590	360	360	76 / 84
FD-HK	1245 x 1000 x 540	crank handle	590	360	360	72 / 78
FD-H	1245x 1000 x 475	lifting cylinder	590	360	180	75 / 83
FD-SK	650 x 1020 x 1010	loop chain	590	360	360	79 / 85

# **DRUM TIPPER TYPE FD/L**



	<b>Dimensions</b> in mm (I x w x h)	Tipping process by	Drum (Ø) in mm	Load capacity in kg	Range of rotation in degrees	<b>Weight</b> in kg (painted/galv.)
FD/L-K	1940 x 1140 x 890	loop chain	490-590	360	270	141 / 155
FD/L-HK	1940 x 1095 x 890	crank handle	490-590	360	270	135 / 149

### Pick-up, transport and controlled emptying of 200 litre steel bunghole drums and steel drums with a lid

- sturdy frame
- self-braking gear box
- drum cradle with eccentric lock
- can be secured to prevent slipping

#### **Types available**

#### FD-K

tipping process by loop chain

suitable for pick-up by a forklift truck

#### FD-HK

- tipping process by crank handle
- suitable for pick-up by a forklift truck

### FD-H

- tipping process by lifting cylinder
- suitable for pick-up by a forklift truck

#### **FD-SK**

- tipping process by loop chain
- suitable for pick-up by a forklift truck or crane



FD-H

Fork sleeve inside dimensions in mm						
<u>د</u> ] [						
		•	P	B		
		A	В	C		
FD-K/-HK/	- <b>H</b> 6	550	170	75		
FD-SK	5	530	200	85		
FD/L-K and	-HK 5	530	170	75		

How to pick up and empty steel bunghole drums, steel drums with a lid, rolling hoop drums, plastic L-ring drums, plastic double L-ring drums and plastic drums with a lid ranging from 110 to 220 litres

- similar to the FD, but with rotating drum cradle
- suitable for pick-up by a forklift truck

#### **Types available**

#### FD/L-K

tipping process by loop chain


#### FD/L-HK

tipping process by crank handle

Fork sleeve inside dimensions refer to table FD



### **DRUM TIPPER TYPE FLEX**



FLEX-HK, emptying a 200 litre steel bunghole drum



FLEX-HK, emptying a 60 litre steel bunghole drum



Dimensions

FLEX-K, emptying a 240 litre waste bin

**Tipping process** 



A multifunctional unit - used for transporting, controlled emptying, turning over and setting down drums and other receptacles. Suitable for steel bunghole drums, steel drums with a lid, steel rolling hoop drums, plastic L-ring drums and plastic double L-ring drums ranging from 60 to 220 litres and for 120/240 litre waste bins

- sturdy frame with fork sleeves
- prism drum cradle with tension belt and double worm gear
- can be secured to prevent slipping
- load capacity 300 kg
- range of rotation 360°
- suitable for pick-up by a forklift truck, dumper or crane

#### **Types available**

#### **FLEX-HK**

tipping process by crank handle


#### FLEX-K

- tipping process by loop chain
- Accessories
- Shelf Drum Pallet RP


#### Individual construction on request e.g.



"ex"-zone constructions in compliance with EU directive 2014/34/EU



Shelf Drum Pallet RP



Setting down a drum on the Shelf Drum Pallet RP

Weight

Fork sleeve inside dimensions in mm 0 75

	by	in mm (i x w x n	in kg	in degrees	in kg (painted/gaiv.)	` <u>+</u> L		
FLEX-HK	crank handle	1000 x 1070 x 405	300	360	70 / 77			
FLEX-K	loop chain	1000 x 1000 x 405	300	360	75 / 82		Α	В
RP		1115 x 580 x 140	300	360	16	FLEX	650	170

**Range of rotation** 

Load capacity

Finish:	RAL 2000	RAL 3000	RAL 5012	RAL 6011	RAL 7005	hot-dip galvanized	7

## **DRUM GRIPPER TYPE FK**



FK-II

	Max. no. of 200   drums	Load capacity in kg	<b>Dimensions</b> in mm (I x w x h)	Weight in kg (painted/galv.)
FK-I	1	500	1285 x 600 x 165	67 / 74
FK-II	2	1000	1320 x 1230 x 165	99 / 109


### **DRUM JACK TYPE FH**



FH-11 220


	<b>Max. no. of</b> 120 / 220 l drums	<b>Load capacity</b> in kg	<b>Dimensions</b> in mm (I x w x h)	<b>Weight</b> in kg (painted/galv.)
FH-I 120	1/-	300	1330 x 505 x 380	49 / 53
FH-I 220	-/1	360	1380 x 600 x 480	54 / 58
FH-II 120	2/-	600	1330 x 980 x 385	67 / 72
FH-11 220	-/2	720	1380 x 1160 x 485	76 / 82

# **DRUM TURNER TYPE FW**



### The safe way to pick up and transport 200 litre steel bunghole drums, steel drums with a lid and rolling hoop drums

- available for 1 or 2 drums
- opens automatically when set down
- can be secured to prevent slipping



### Ideal for handling 120, 150 or 220 litre plastic drums

- the gripping brackets guarantee safety during transport
- can be used to stack plastic drums with a lid without using pallets

Fork sleeve inside dimensions in mm							
FUR SIEEVE INSIGE UNITERISTORS IN THIS							
	A		+				
(]							
			B				
	Α	В	C				
FH-I 120	155	170	75				
FH-I 220	250	170	75				
FH-II 120	250	170	75				
FH-II 220	250	170	75				

### Upright or set down 200 litre steel bunghole drums and rolling hoop drums - turn drums from a horizontal position to a vertical position and vice versa

suitable for charging drum shelves etc.

F	ork sleeve inside dimensions in mm	
	<u>, А</u>	
		<u> </u>

¢			
			B
	A	В	C
FW-I	260	170	75
FW-II	590	170	75

Finish:

### **DRUM TURNING CLAW TYPE FWZ**

For lifting and transporting 60 litre or 200 litre steel bunghole drums and steel drums with a lid - in either a vertical or horizontal position

- rubber guard to prevent damage to drum (can be replaced)
- locking lever to secure in open position
- operating lever to adjust tilting position

	<b>Dimensions</b> in mm (I x w x h)	<b>Load capacity</b> in kg	<b>Weight</b> in kg (painted/galv.)
FWZ 60	320x 805x 905	100	22 / 24
FWZ 200	425x1105x1350	300	58 / 62

## **SCISSOR GRIPPER TYPE LG**



### **DRUM CLAMP TYPE FKL**



#### For handling 200 litre steel bunghole drums in an upright position

automatically secured

finish: RAL 2000

**Dimensions** in mm (I x w x h) Load capacity in kg Weight painted in kg FKL 125 x 585 x 545 350 10



Crane Hooks (please refer to page 54) ideal to complement all drum lifting gear

### **DRUM CLAW TYP LGZ**



#### For handling 200 litre steel bunghole drums in a horizontal position For handling 200 litre steel bunghole drums in an upright position

	<b>Dimens</b> in mm (I x		Load capacity in kg	<b>Weight</b> in kg (painted/galv.)		<b>Dimensions</b> in mm (l x w x h)	<b>Load capacity</b> in kg	<b>Weight</b> in kg (painted/galv.)
LG	1020 x 100	0 x 450	360	6/6	LGZ	740 x 200 x 410	300	5/5
	Finish:	RAL 200	0 galv	anized				

### **DRUM TRAVERSE TYPE FT**





## For handling drums in an upright position or for charging containers

finish galvanized

#### **Types available**

#### FT/M

suitable for 200 litre steel bunghole drums

#### FT/MK

suitable for 200 litre steel bunghole drums,
 220 litre plastic L-ring drums and plastic double
 L-ring drums

FT/M

FT/MK

	<b>Dimensions</b> in mm (Ø x H)	Load capacity in kg	<b>Weight</b> in kg
FT/M	610 x 225	300	5
FT/MK	610 x 270	300	5

### **DRUM GRIPPER TYPE 3P**



The safe way to handle a variety of drums: steel bunghole drums, steel drums with a lid, rolling hoop drums, plastic L-ring drums, plastic double L-ring drums and plastic drums with a lid ranging from 60 to 220 litres

- 3-point clamping system
- automatic eccentric lock

Finish:

- ideal for charging overpack drums or salvage drums
- adjustable positioning feature

	<b>Dimensions</b>	Load capacity	<b>Span range</b>	<b>Weight</b>
	in mm (Ø x H)	in kg	in mm	in kg (painted/galv.)
3P	630 x 900	400	270-680	17 / 19

### **DRUM GRIPPER TYPE 4P**





4P-D 120

- 4-point clamping system
- release activated by the guiding rod

#### **Types available**

#### 4P

for 200 litre steel bunghole drums, steel drums with a lid, 220 litre plastic L-ring drums and plastic double L-ring drums

#### 4P-D

for 120 or 220 litre plastic drums with a lid

	<b>Dimensions</b> in mm (I x w x h)	<b>Load capacity</b> in kg	<b>Span range</b> in mm	<b>Weight</b> in kg (painted/galv.)
4P	875 x 675 x 335	350	560-600	10/11
4P-D120	685 x 495 x 385	350	370-420	8/9
4P-D220	830 x 590 x 375	350	450-500	10 / 10

RAL 2000

galvanized

### **DRUM JACK ROLLER TYPE FHR**



#### Pick up drums and transport them safely

- suitable for charging sump trays, depots for hazardous materials, drum stacking pallets etc.
- with a towing bar
- swivel castors Ø 180 mm, fixed castors Ø 80 mm

#### **Types available**

#### FHR 600 G

for drums ranging from 110 to 220 litres: steel bunghole drums, steel drums with a lid, steel rolling hoop drums, plastic L-ring drums, plastic double L-ring drums, plastic drums with a lid, rectangular drums and conical drums with a lid as well as open drums

#### FHR 600 K

with a brace to pick up 200 litre steel bunghole drums, steel drums with a lid and steel rolling hoop drums

#### FHR 600 F

- rotate and empty drums in a controlled manner; for bung hole drums, steel drums with a lid, steel rolling hoop drums, plastic L-ring drums and plastic double L-ring drums ranging from 60 to 220 litres
- prism drum cradle with tension belt and double worm gear with crank handle
- range of rotation 360°

#### Individual construction on request e.g.

*"ex"-zone constructions in compliance with* EU directive 2014/34/EU



	Width of pallet in mm	<b>Load capacity</b> in kg	<b>Dimensions</b> in mm (I x w x h)	Width inside in mm	Lift height in mm	Weight in kg (painted/galv.)
FHR 600 G	800	300	1000 x 1125 x 1330	845	600	109 / 115
FHR 600 K	800	300	1000 x 1125 x 1330	845	600	141 / 149
FHR 600 F	800	300	1200 x 1125 x 1330	845	600	231 / 241

RAL 5012

### LIFTOMAT TYPE L



Controlled emptying of steel bunghole drums, steel drums with a lid, steel rolling hoop drums, plastic L-ring drums, plastic double L-ring drums and plastic drums with a lid ranging from 110 to 220 litres

- range of rotation up to 270°
- 2 swivel castors Ø 175 mm and 2 fixed castors Ø 200 mm made of solid rubber, both swivel castors with brake
- safe pick-up guaranteed; drum is held by the tension band at the front and spindle at the top
- with crank handle and self-braking gear box

#### **Types available**

#### L/E

electro-hydraulic construction fitted with maintenance-free battery 12V/88Ah and charger for 230 V mains connection

#### L/M

hydraulic construction with manual pump

#### Individual construction on request e.g.

"ex"-zone constructions in compliance with EU directive 2014/34/EU (L/M)



L/E 1300





L/M 600



hot-dip galvanized

L/M 1300 "ex"-zone construction

	Design	<b>Dimensions</b> in mm (I x w x h)	<b>Load capacity</b> in kg	Stroke height in mm	Lift height in mm	<b>Emptying height</b> in mm	Range of rotation in degrees	Weight in kg (painted/galv.)
L/M 600	hydraulic	1390 x 1120 x 1230	350	18	450	600	270	156 / 168
L/M 1300	hydraulic	1390 x 1120 x 1915	350	18	1100	1300	270	192 / 210
L/E 1300	electro-hydraulic	1390 x 1120 x 1915	350		1100	1300	270	220 / 238

### **TILTING CANISTER STAND TYPE KAH**



## An easy, effortless way to dispense material from canisters ranging from 5 - 60 litres

- construction made of steel sheet, not assembled
- pre-drilled holes for wall mouting
- finish galvanized



		1011 5	
	Canister sizes	Dimensions	Weight
	in l	in mm (l x w x h)	in kg
KAH-5	5	360 x 270 x 520	5
KAH-25	20/25	520 x 375 x 785	6
KAH-60	50/60	520 x 470 x 825	9

### **DRUM DOLLY TYPE FRW**

FRW-III



## A simple and safe way to manoeuvre drums up to $\emptyset\,600~\text{mm}$

- construction made of steel sheet
- 3 different types available
- 4 polyamide swivel castors Ø 100 mm, one swivel castor with brake
- finish hot-dip galvanized



FRW-II



FRW-I

	<b>Dimensions</b> in mm (I x w x h)	<b>Ø inside</b> in mm	Load capacity in kg	<b>Weight</b> in kg
FRW-I	655 x 610 x 165	600	300	10
FRW-II	650 x 620 x 210	610	300	13
FRW-III	700 x 620 x 1005	610	300	20

### **DRUM TROLLEY TYPE FP-V / FP-L**






## Less physical strength needed to pick-up 200 litre steel bunghole drums

- with suspended axel, ideal weight distribution
- stands up by itself; hardly any space needed for storage
- safe and easy, for (un)loading pallets
- **FP-L** with pneumatic typres
  - **FP-V** with solid rubber tyres
- finish galvanized

	Max. no. of 200 l drums	<b>Load capacity</b> in kg	<b>Dimensions</b> in mm (I x w x h)	<b>Weight</b> in kg
FP-V	1	350	400 x 690 x 1565	20
FP-L	1	350	400 x 690 x 1565	17

### **DOLLY TYPE GRW**



	<b>Dimensions</b> in mm (l x w x h)	Dimensions incl. handle (l x w x h)	Load capacity in kg	<b>Weight</b> in kg
GRW-I	780 x 420 x 160	1255 x 420 x 1000	450	12
GRW-II	800 x 600 x 160	1275 x 600 x 1000	450	13
GRW-III	1185 x 785 x 160	1660 x 785 x 1000	450	22

#### **Polyamide casto**

Natural coloured poly bearing, suitable for + 90°C, steel plate ca with double row ball screwed in place, bra

#### **Polyamide heavy**

Natural coloured poly suitable for tempera steel plate case, glos double row ball bear screwed in place, bra

#### Polyurethane he

Special cast wheel be surface, steel plate ca with double row ball screwed in place, bra

#### Solid rubber cast

Steel plate wheel bo with rolling element steel plate case, glos row ball bearing in fo place, brake with do

#### **Elastic solid rubb**

Item No. 259509

259510

259511

259058

259540

259541

259542

259057

259597

259598

259599

259060

259506

259507

259508

259059

259594

259595

259596

259061

259580

259582

259581

259065

259620

259621

259622

259074

259626

259627

259628

259077

Elastic solid rubber

Elastic solid rubber

Elastic solid rubber

Swivel castor

Wheel

Swivel castor with brake

Elastic solid rubber ty wheel body, galvaniz row ball bearing in fo place, brake with do

		Fixed castor	Swi	ivel castor	Swivel casto	r with brake	Whe	el
ide castors coloured polyamide, with rollin suitable for temperatures from steel plate case, glossy galvaniz ble row ball bearing in fork hea in place, brake with double sto	i - 40°C to zed finish, ad, wheel axle			0			•	
ide heavy-duty castors coloured polyamide, with ball b for temperatures from -40°C to te case, glossy galvanized finish w ball bearing in fork head, w in place, brake with double sto	+ 90°C, n, with heel axle							
ethane heavy-duty casto ast wheel body with polyureth steel plate case, glossy galvaniz ble row ball bearing in fork hea in place, brake with double sto	ane tread zed finish, ad, wheel axle	V		<b>K</b>				
<b>Ibber castors</b> te wheel body, glossy galvanize ing element bearing, solid rubt te case, glossy galvanized finish bearing in fork head, wheel axi ake with double stop function	per tyres, n, with double	Ű			N.			
solid rubber castors lid rubber tyre vulcanised on to ody, galvanized steel plate case bearing in fork head, wheel axl ake with double stop function	, with double				Č			
		-••		$\overline{\mathbf{Q}}$	<u>A</u>	<u>V</u>	<u>N</u>	
Polyamida	Fixed castor	<b>in mm</b> 100	<b>in mm</b> 40	<b>in mm</b> 125	<b>in mm</b> 135 x 110	<b>in mm</b> 105 x 80	in mm 9	<b>in kg</b> 350
Polyamide Polyamide	Swivel castor	100			122 X 110	103 X 60	9	220
•			40	125	135 x 110	105 x 80	9	350
Polvamide			40 40	125 125	135 x 110 135 x 110	105 x 80 105 x 80	9 9	350 350
Polyamide Polyamide	Swivel castor with brake Wheel	100 100 100	40 40 40	125 125	135 x 110 135 x 110	105 x 80 105 x 80	9 9	350 350 350
	Swivel castor with brake	100	40					350
Polyamide	Swivel castor with brake Wheel	100 100	40 40	125 155 155	135 x 110	105 x 80	9	350 350
Polyamide Polyamide Polyamide Polyamide	Swivel castor with brake Wheel Fixed castor Swivel castor Swivel castor with brake	100 100 125 125 125 125	40 40 40 40 40	125 155	135 x 110 135 x 110	105 x 80 105 x 80	9	350 350 200 200 200
Polyamide Polyamide Polyamide Polyamide Polyamide	Swivel castor with brake Wheel Fixed castor Swivel castor Swivel castor with brake Wheel	100 100 125 125 125 125 125	40 40 40 40 40 40 40	125 155 155 155	135 x 110 135 x 110 135 x 110 135 x 110 135 x 110	105 x 80 105 x 80 105 x 80 105 x 80	9 9 9 9	350 350 200 200 200 200
Polyamide Polyamide Polyamide Polyamide Polyamide Polyamide	Swivel castor with brake Wheel Fixed castor Swivel castor Swivel castor with brake Wheel Fixed castor	100 100 125 125 125 125 125 180	40 40 40 40 40 40 40 45	125 155 155 155 225	135 x 110 135 x 110 135 x 110 135 x 110 135 x 110 135 x 110	105 x 80 105 x 80 105 x 80 105 x 80 105 x 80	9 9 9 9	350 350 200 200 200 200 200 450
Polyamide Polyamide Polyamide Polyamide Polyamide	Swivel castor with brake Wheel Fixed castor Swivel castor Swivel castor with brake Wheel	100 100 125 125 125 125 125	40 40 40 40 40 40 40	125 155 155 155	135 x 110 135 x 110 135 x 110 135 x 110 135 x 110	105 x 80 105 x 80 105 x 80 105 x 80	9 9 9 9	350 350 200 200 200 200
Polyamide Polyamide Polyamide Polyamide Polyamide Polyamide Polyamide	Swivel castor with brake Wheel Fixed castor Swivel castor Swivel castor with brake Wheel Fixed castor Swivel castor	100 100 125 125 125 125 125 180 180	40 40 40 40 40 40 45 45 45	125 155 155 155 225 225	135 x 110 135 x 110 135 x 110 135 x 110 135 x 110 135 x 110 135 x 110	105 x 80 105 x 80 105 x 80 105 x 80 105 x 80 105 x 80	9 9 9 9 11 11	350 350 200 200 200 200 200 450 450
Polyamide Polyamide Polyamide Polyamide Polyamide Polyamide Polyamide Polyamide	Swivel castor with brake Wheel Fixed castor Swivel castor Swivel castor with brake Wheel Fixed castor Swivel castor Swivel castor Swivel castor with brake	100 100 125 125 125 125 125 180 180 180 180	40 40 40 40 40 40 40 45 45 45 45	125 155 155 155 225 225	135 x 110 135 x 110 135 x 110 135 x 110 135 x 110 135 x 110 135 x 110	105 x 80 105 x 80 105 x 80 105 x 80 105 x 80 105 x 80	9 9 9 9 11 11	350 350 200 200 200 200 450 450 450
Polyamide Polyamide Polyamide Polyamide Polyamide Polyamide Polyamide Polyamide Polyamide Polyamide Polyamide	<ul> <li>Swivel castor with brake Wheel</li> <li>Fixed castor</li> <li>Swivel castor</li> <li>Swivel castor with brake Wheel</li> <li>Fixed castor</li> <li>Swivel castor</li> <li>Swivel castor with brake Wheel</li> <li>Fixed castor</li> <li>Swivel castor</li> </ul>	100 100 125 125 125 125 125 125 180 180 180 180 180 100 100	40 40 40 40 40 40 40 40 45 45 45 45 45 45 35 35	125 155 155 255 225 225 225 225 125	135 x 110 135 x 110	105 x 80 105 x 80	9 9 9 9 11 11 11 8,5 8,5 8,5	350 350 200 200 200 200 450 450 450 450 300 300
Polyamide Polyamide Polyamide Polyamide Polyamide Polyamide Polyamide Polyamide Polyamide Polyamide Polyamide Polyamide	Swivel castor with brake Wheel Fixed castor Swivel castor Swivel castor with brake Wheel Fixed castor Swivel castor with brake Wheel Fixed castor Swivel castor Swivel castor Swivel castor Swivel castor Swivel castor	100 100 125 125 125 125 125 180 180 180 180 180 100 100 100	40 40 40 40 40 40 40 45 45 45 45 35 35 35 35	125 155 155 25 225 225 225 225	135 x 110 135 x 110	105 x 80 105 x 80	9 9 9 9 11 11 11 11 8,5	350 350 200 200 200 450 450 450 450 300 300 300
Polyamide Polyamide Polyamide Polyamide Polyamide Polyamide Polyamide Polyamide Polyamide Polyamide Polyamide Polyamide Polyamide Polyamide	Swivel castor with brake Wheel Fixed castor Swivel castor Swivel castor with brake Wheel Fixed castor Swivel castor Swivel castor Fixed castor Swivel castor with brake Wheel	100 100 125 125 125 125 125 180 180 180 180 180 100 100 100 100 100	40 40 40 40 40 40 40 45 45 45 45 45 35 35 35 35 35 35	125 155 155 225 225 225 125 125 125	135 x 110 135 x 110	105 x 80 105 x 80	9 9 9 11 11 11 8,5 8,5 8,5 8,5	350 350 200 200 200 450 450 450 450 300 300 300 300
Polyamide	Swivel castor with brake Wheel Fixed castor Swivel castor Swivel castor with brake Wheel Fixed castor Swivel castor Swivel castor Wheel Fixed castor Swivel castor Fixed castor	100 100 125 125 125 125 125 180 180 180 180 100 100 100 100 100 100	40 40 40 40 40 40 40 45 45 45 45 45 35 35 35 35 35 35 35 45	125 155 155 155 225 225 225 225 125 125	135 x 110 135 x 110	105 x 80 105 x 80	9 9 9 9 11 11 11 11 8,5 8,5 8,5 8,5 11	350 350 200 200 200 450 450 450 450 300 300 300 300 850
Polyamide heavy-dutyPolyamide heavy-duty	Swivel castor with brake Wheel Fixed castor Swivel castor Swivel castor Wheel Fixed castor Swivel castor Swivel castor Wheel Fixed castor Swivel castor	100 100 125 125 125 125 125 125 180 180 180 180 100 100 100 100 100 100	40 40 40 40 40 40 40 45 45 45 45 45 35 35 35 35 35 35 35 45 45	125 155 155 225 225 225 225 125 125 125	135 x 110	105 x 80	9 9 9 9 11 11 11 11 8,5 8,5 8,5 8,5 8,5 11 11	350 350 200 200 200 450 450 450 450 300 300 300 300 850 850
Polyamide	Swivel castor with brake Wheel Fixed castor Swivel castor Swivel castor with brake Wheel Fixed castor Swivel castor Swivel castor Wheel Fixed castor Swivel castor Swivel castor Swivel castor Swivel castor Swivel castor Swivel castor Swivel castor Swivel castor Fixed castor Swivel castor Swivel castor Swivel castor Swivel castor Fixed castor	100 100 125 125 125 125 125 180 180 180 180 100 100 100 100 100 100	40 40 40 40 40 40 40 45 45 45 45 45 35 35 35 35 35 35 35 45	125 155 155 155 225 225 225 225 125 125	135 x 110 135 x 110	105 x 80 105 x 80	9 9 9 9 11 11 11 11 8,5 8,5 8,5 8,5 11	350 350 200 200 200 450 450 450 450 300 300 300 300 850
Polyamide heavy-dutyPolyamide heavy-dutyPolyamide heavy-duty	Swivel castor with brake Wheel Fixed castor Swivel castor Swivel castor Wheel Fixed castor Swivel castor Swivel castor Wheel Fixed castor Swivel castor	100 100 125 125 125 125 125 180 180 180 180 100 100 100 100 100 100	40 40 40 40 40 45 45 45 45 45 35 35 35 35 35 35 35 45 45 45 45	125 155 155 225 225 225 225 125 125 125	135 x 110	105 x 80	9 9 9 9 11 11 11 11 8,5 8,5 8,5 8,5 8,5 11 11	350 350 200 200 200 450 450 450 300 300 300 300 300 300 850 850
Polyamide heavy-dutyPolyamide heavy-dutyPolyamide heavy-dutyPolyamide heavy-dutyPolyamide heavy-dutyPolyamide heavy-dutyPolyamide heavy-duty	Swivel castor with brake WheelFixed castorSwivel castorSwivel castor with brake WheelFixed castorSwivel	100 100 125 125 125 125 125 180 180 180 100 100 100 100 100 100 100	40 40 40 40 40 45 45 45 45 45 35 35 35 35 35 35 35 45 45 45 45 45 45	125 155 155 225 225 225 125 125 125 225 2	135 x 110 135 x 110	105 x 80 105 x 80	9 9 9 9 11 11 11 11 8,5 8,5 8,5 8,5 11 11 11	350 350 200 200 200 450 450 450 300 300 300 300 300 300 850 850 850 850
Polyamide heavy-dutyPolyamide heavy-dutyPolyamide heavy-dutyPolyamide heavy-dutyPolyurethane heavy-dutyPolyurethane heavy-dutyPolyurethane heavy-duty	Swivel castor with brake WheelFixed castorSwivel castorSwivel castor with brake WheelFixed castorSwivel castor with brake WheelFixed castorSwivel castor with brake WheelFixed castorSwivel castor<	100 100 125 125 125 125 125 125 180 180 180 100 100 100 100 100 100 100	40 40 40 40 40 40 45 45 45 45 35 35 35 35 35 35 35 45 45 45 45 45 45 45 45 40 40 40 40	125 155 155 225 225 225 225 225 225 225	135 x 110	105 x 80	9 9 9 9 11 11 11 11 8,5 8,5 8,5 8,5 11 11 11 11	350 350 200 200 200 450 450 450 450 300 300 300 300 300 300 300 550 850 850 850 650 650 650
Polyamide heavy-dutyPolyamide heavy-dutyPolyamide heavy-dutyPolyurethane heavy-dutyPolyurethane heavy-dutyPolyurethane heavy-dutyPolyurethane heavy-dutyPolyurethane heavy-dutyPolyurethane heavy-duty	Swivel castor with brake Wheel Fixed castor Swivel castor Swivel castor Fixed castor Swivel castor S	100 100 125 125 125 125 125 125 180 180 180 100 100 100 100 100 100 100	40 40 40 40 40 40 45 45 45 35 35 35 35 35 35 35 35 45 45 45 45 45 45 45 45 40 40 40 40 40 40	125         155         155         155         225         225         225         225         225         225         225         225         225         225         225         225         225         225         225         230         230         230         230         230         230         230	135 x 110	105 x 80 105 x 80	9 9 9 9 11 11 11 11 8,5 8,5 8,5 8,5 8,5 11 11 11 11 11 11 11	350 350 200 200 200 450 450 450 450 300 300 300 300 300 300 850 850 850 850 650 650 650 650
Polyamide heavy-dutyPolyamide heavy-dutyPolyurethane heavy-duty	Swivel castor with brakeWheelFixed castorSwivel castorSwivel castor with brakeWheelFixed castorSwivel castorSwivel castor with brakeWheelFixed castorSwivel ca	100 100 125 125 125 125 125 125 125 125 180 180 180 100 100 100 100 100 100 100	40 40 40 40 40 40 45 45 45 35 35 35 35 35 35 35 35 45 45 45 45 45 45 45 45 45 45 45 45 45	125 155 155 155 225 225 225 225 225 225	135 x 110         135 x 110	105 x 80         105 x 80	9 9 9 9 11 11 11 11 11 11 11 11 11 11 11	350 200 200 200 450 450 450 450 300 300 300 300 300 300 300 550 850 850 850 850 850 650 650 650 650 650
Polyamide heavy-dutyPolyamide heavy-dutyPolyurethane heavy-dut	Swivel castor with brake WheelFixed castorSwivel castor <tr< td=""><td>100 100 125 125 125 125 125 125 180 180 180 100 100 100 100 100 100 100</br></td><td>40 40 40 40 40 40 40 45 45 45 45 35 35 35 35 35 35 35 35 45 45 45 45 45 45 45 45 45 45 45 45 45</td><td>125 155 155 225 225 225 225 225 225 225</td><td>135 x 110         135 x 110</td><td>105 x 80         105 x 80</td><td>9 9 9 9 11 11 11 11 11 11 11 11 11 11 11</td><td>350 350 200 200 200 450 450 450 450 300 300 300 300 850 850 850 850 850 650 650 650 650 650 650 170 170</td></tr<>	100 100 125 	40 40 40 40 40 40 40 45 45 45 45 35 35 35 35 35 35 35 35 45 45 45 45 45 45 45 45 45 45 45 45 45	125 155 155 225 225 225 225 225 225 225	135 x 110         135 x 110	105 x 80         105 x 80	9 9 9 9 11 11 11 11 11 11 11 11 11 11 11	350 350 200 200 200 450 450 450 450 300 300 300 300 850 850 850 850 850 650 650 650 650 650 650 170 170
Polyamide heavy-dutyPolyamide heavy-dutyPolyurethane heavy-dutyPolyurethane heavy-dutyPolyurethane heavy-dutyPolyurethane heavy-dutyPolyurethane heavy-dutySolid rubberSolid rubberSolid rubber	Swivel castor with brake WheelFixed castorSwivel castor with brake	100 100 125 125 125 125 125 125 180 180 180 100 100 100 100 100 100 100	40 40 40 40 40 40 40 45 45 45 45 35 35 35 35 35 35 35 35 45 45 45 45 45 45 45 45 45 45 45 45 45	125 155 155 155 225 225 225 225 225 225	135 x 110         135 x 110	105 x 80         105 x 80	9 9 9 9 11 11 11 11 11 11 11 11 11 11 11	350 350 200 200 200 450 450 450 450 300 300 300 300 850 850 850 850 850 650 650 650 650 650 650 170 170 170
Polyamide heavy-dutyPolyamide heavy-dutyPolyurethane heavy-dut	Swivel castor with brake WheelFixed castorSwivel castor <tr< td=""><td>100 100 125 125 125 125 125 125 180 180 180 100 100 100 100 100 100 100</br></td><td>40 40 40 40 40 40 40 45 45 45 45 35 35 35 35 35 35 35 35 45 45 45 45 45 45 45 45 45 45 45 45 45</td><td>125 155 155 225 225 225 225 225 225 225</td><td>135 x 110         135 x 110</td><td>105 x 80         105 x 80</td><td>9 9 9 9 11 11 11 11 11 11 11 11 11 11 11</td><td>350 350 200 200 200 450 450 450 450 300 300 300 300 850 850 850 850 850 650 650 650 650 650 650 170 170</td></tr<>	100 100 125 	40 40 40 40 40 40 40 45 45 45 45 35 35 35 35 35 35 35 35 45 45 45 45 45 45 45 45 45 45 45 45 45	125 155 155 225 225 225 225 225 225 225	135 x 110         135 x 110	105 x 80         105 x 80	9 9 9 9 11 11 11 11 11 11 11 11 11 11 11	350 350 200 200 200 450 450 450 450 300 300 300 300 850 850 850 850 850 650 650 650 650 650 650 170 170

180

180

180

50

50

50

220

220

135 x 110

135 x 110

105 x 80

105 x 80

11


11

350

350

350

### **ENVIRONMENT / STORAGE 8.2**





### **CORRECT STORAGE OF WATER-POLLUTING SUBSTANCES**

#### **German Legislation**

WHG (Federal Water Act) / AwSV (Ordinance for facilities that handle substances hazardous to water)

The **WHG** states that facilities that work with water-polluting substances or use them (i.e. filling, storage, manufacturing, treatment etc.) must be designed and operated in such a manner as to ensure that groundwater is not contaminated. Any such facilities may only be built and operated after a positive evaluation of a suitability assessment carried out by the authority responsible.

AwSV (federal legislation; came into force 01.08.2017) Ordinance for facilities that handle substances hazardous to water

This is the first standardized ruling for Germany; it replaces all 16 individual state regulations (VawS) previously implemented.

#### **Approvals That Underline Quality and Expertise**

Our Sump Trays are manufactured in compliance with StawaR (technical requirements for sump trays made of steel and with a capacity of up to 1000 litres) or have a National Technical Approval granted by the German approval body DIBt when sump trays deviate from StawaR. Every unit is tested for leakage.

#### **European Legislation**

#### **GHS/REACH**

GHS: Globally Harmonized System of Classification and Labelling of Chemicals

Further information can be found here: https://www.unece.org/trans/danger/publi/ghs/ghs\_welcome\_e.html

REACH (Regulation (EC) No 1907/2006) Registration Evaluation Authorisation and Restriction of Chemicals

Further information can be found here: http://ec.europa.eu/environment/chemicals/reach/reach\_en.htm

#### **Retention Capacity**

Please check the safety requirements and regulations for your area! Unlike transport, there is no international legislation that controls the **storage** of hazardous materials!

Hazardous to the Aquatic Environment							
(classified according to GHS / REACH)							
Hazard Class	Hazard Pictogram	H Code	Hazard Category				
Acute		H400	GHS 1				
Chronic		H410	GHS 1				
Chronic	$\checkmark$	H411	GHS 2				
Chronic		H412	GHS 3				
Chronic		H413	GHS 4				

	Flammable Liquids							
(classified according to GHS / REACH)								
Hazard Class	Hazard Pictogram	Criteria	H Code	Hazard Category				
Extremely flammable		Flash point < 23 °C and initial boiling point $\leq$ 35 °C	H224	GHS 1				
Highly flammable		Flash point < 23 °C and initial boiling point > 35 °C	H225	GHS 2				
Flammable		Flash point $\ge 23^{\circ}$ C and initial boiling point $\le 60^{\circ}$ C	H226	GHS 3				

### STEEL SPILL TRAY FOR SMALL CANS TYPE KGW



#### KGW incl. deck with punched holes





#### Especially for the storage of small cans

- retention capacity 20 62 litres
- a choice of material for the tray: either 3 mm steel sheet or
- 2 mm stainless steel for the storage of aggressive substances

#### Accessories

- deck with punched holes
- galvanized deck with punched holes
  - stainless steel



KGW 2 with Tilting Canister Stand type KAH-25.

	<b>Dimensions</b> in mm (I x w x h)	<b>Retention capacity</b> in l	<b>Load capacity</b> in kg	Weight in kg galvanized/stainless steel
KGW 1	940 x 370 x 60	20	150	12/8
KGW 2	940 x 470 x 60	25	150	14/10
KGW 3	1000 x 600 x 70	39	150	19/13
KGW 4	1390 x 600 x 60	46	150	25/17
KGW 5	1850 x 600 x 60	62	150	33/22



- flammable liquids, GHS categories 1 3
- hazardous to aquatic environment, GHS categories 1 4

### STEEL SPILL TRAY FOR SMALL CANS ON PALLETS TYPE KGW-P



On a Euro pallet 1200x800 mm: KGW-P 1, KGW-P 1 incl. deck with punched holes and KGW-P 2 incl. deck with punched holes

	<b>Dimensions (LxBxH)</b> in mm (l x w x h)	Retention capacity in l	Load capacity in kg	Weight in kg galvanized/stainless steel
KGW-P 1	600 x 400 x 120	27	50	11/8
KGW-P 2	800 x 600 x 120	55	100	19/13
KGW-P 3	1200 x 800 x 100	91	200	32 / 22
KGW-P 4	1200 x 600 x 120	82	200	27 / 18

The safe and mobile way to store canisters and small cans on Euro or chemical pallets

- retention capacity approx. 25 80 litres
- a choice of material for the tray: either 3 mm steel sheet or
- 2 mm stainless steel for the storage of aggressive substances
- spill trays can be combined and are an exact fit for Euro pallets and chemical pallets

#### Accessories

- deck with punched holes
- galvanized
- deck with punched holes
- stainless steel



- every unit tested for leakage
- flammable liquids, GHS categories 1 3

hazardous to aquatic environment, GHS categories 1 - 4

Finish:

stainless steel

### SUMP TRAY TYPE AW 60



AW 60-3/M



AW 60-2/M





AW 60-2

	Max. no. of 60 litre drums	<b>Dimensions</b> in mm (l x w x h)	Retention capacity in l	<b>Weight</b> painted / galv. in kg
AW 60-1/M	2	800 x 500 x 290	72	34/37
AW 60-2/M	4	900 x 800 x 220	81	46 / 49
AW 60-3/M	6	1300 x 800 x 205	103	58 / 62
AW 60-1	-	800 x 500 x 290	73	28 / 30
AW 60-2	-	900 x 800 x 220	82	34/36
AW 60-3	-	1300 x 800 x 205	103	41 / 44

## Storage of max. 6 x 60 litre drums or 60 l drums in combination with canisters and small cans

- construction made of 3 mm steel sheet
- 100 mm ground leeway

#### **Types available**

#### AW 60

without grid

#### AW 60/M

- with galvanized grid
- load capacity 1000 kg/m<sup>2</sup>

#### Accessories

- Drum Supports FA 60, galvanized
- Clip-on Rotating Support RA 60 for rotating the drums, galvanized
- Can Shelves GR, galvanized
- Tilting Canister Stand KAH
- 2 swivel + 2 fixed polyamide castors, one swivel castor with brake construction height 125 mm



AW 60-2/M with Tilting Canister Stand KAH-60



AW 60-3/M with Drum Support FA 60-3



 Finish:
 RAL 2000
 RAL 3000
 RAL 5012
 RAL 6011
 RAL 7005
 hot-dip galvanized

### SUMP TRAYS TYPE WM / WO



	<b>Dimensions</b> in mm (l x w x h)	Retention capacity in l	<b>Weight</b> in kg
2	1200 x 800 x 365	243	72
4	1200 x 1200 x 290	255	91
4	1200 x 1200 x 415	440	103
-	1200 x 800 x 360	243	51
-	1200 x 1200 x 285	259	62
-	1200 x 1200 x 415	444	76
	4 - -	litre drums         in mm (l x w x h)           2         1200 x 800 x 365           4         1200 x 1200 x 290           4         1200 x 1200 x 415           -         1200 x 800 x 360           -         1200 x 1200 x 285	litre drums         in mm (l x w x h)         in l           2         1200 x 800 x 365         243           4         1200 x 1200 x 290         255           4         1200 x 1200 x 415         440           -         1200 x 800 x 360         243           -         1200 x 1200 x 285         259

### SUMP TRAYS TYPE AM / AO





A0-4/A



AM-4/B

	Max. no. of	Dimensions	Retention capacity	Weight
	200 litre drums	in mm (l x w x h)	in l	painted / galv. in kg
AM-1	1	800 x 800 x 545	243	59 / 63
AM-2	2	1200 x 800 x 415	250	71/75
AM-4/A	4	1200 x 1200 x 335	309	88 / 93
AM-4/B	4	2400 x 800 x 285	318	114 / 120
AO-1	-	800 x 800 x 545	241	47 / 51
AO-2	-	1200 x 800 x 415	265	53 / 57
AO-4/A	-	1200 x 1200 x 335	308	61/66
AO-4/B	-	2400 x 800 x 285	318	78 / 84

#### Storage of max. 4 x 200 litre drums or 200 l drums in combination with 60 litre drums and/or canisters and small cans

- construction made of 3 mm steel sheet
- 100 mm ground leeway
- for use with a pallet truck or forklift truck
- hot-dip galvanized finish

#### **Types available**

#### WM

 with galvanized grid (load capacity 1000 kg/m<sup>2</sup>)

#### WO

without grid

Accessories please refer to page 105



#### Storage of max. 4 x 200 litre drums or 200 l drums in combination with 60 litre drums and/or canisters and small cans

- construction made of 3 mm steel sheet
- 100 mm ground leeway
- conical construction
- can be stacked one inside another (grid separate)
- strengthened by reinforced edging on two sides
- for use with a pallet truck or forklift truck

#### **Types available**

#### AM


 with galvanized grid (load capacity 1000 kg/m<sup>2</sup>)

#### **A0**

without grid

Accessories please refer to page 105

RAL 7005



Finish:

RAL 2000

```
12
```

### SUMP TRAYS TYPE SERIES 2000









#### Storage of max. 4 x 200 litre drums or 200 l drums in combination with 60 litre drums and/or canisters and small cans

- construction made of 3 mm steel sheet
- with/without galvanized grid (load capacity 1000 kg/m<sup>2</sup>)
- with/without supporting feet (100 mm ground leeway)

#### Accessories

- Drum Supports type FA, galvanized
- Clip-on Rotating Supports type RA for rotating the drums, galvanized
- Can Shelves type GR, galvanized
- splash protection walls on 3 sides, made of galvanized steel sheet, height 1000 mm







2018 with splash protection walls



flammable liquids, GHS categories 1 - 3

hazardous to aquatic environment, GHS categories 1 - 4

	Max. no. of 200 litre drums	Finish	Grid	Supporting feet 100 mm ground leeway	<b>Dimensions</b> in mm (I x w x h)	Retention capacity in l	<b>Weight</b> painted / galv. in kg
2000/2001	-	painted / galvanized	-	$\checkmark$	800 x 800 x 460	222	43 / 46
2002 / 2003	1	painted / galvanized	$\checkmark$	$\checkmark$	800 x 800 x 460	221	57 / 60
2008 / 2009	-	painted / galvanized	-	-	1200 x 800 x 260	243	47 / 50
2010/2011	2	painted / galvanized	$\checkmark$	-	1200 x 800 x 260	240	66 / 71
2016 / 2017	-	painted / galvanized	-	$\checkmark$	1200 x 800 x 360	243	48 / 53
2018 / 2019	2	painted / galvanized	$\checkmark$	$\checkmark$	1200 x 800 x 360	240	69 / 73
2026 / 2027	-	painted / galvanized	-	-	1200 x 1200 x 185	259	57 / 63
2028/2029	4	painted / galvanized	$\checkmark$	-	1200 x 1200 x 185	255	86 / 92

 Finish:
 RAL 2000
 RAL 3000
 RAL 5012
 RAL 6011
 RAL 7005
 hot-dip galvanized

### SUMP TRAYS TYPE SERIES 2000



	Max. no. of 200 litre drums	Finish	Grid	Supporting feet 100 mm ground leeway	<b>Dimensions</b> in mm (I x w x h)	Retention capacity in l	Weight painted /galv. in kg
2030/2031	-	painted/galvanized	-	$\checkmark$	1200 x 1200 x 285	259	59 / 65
2032/2033	4	painted/galvanized	$\checkmark$	$\checkmark$	1200 x 1200 x 285	255	81 / 86
2040/2041	-	painted/galvanized	-	$\checkmark$	2400 x 800 x 250	279	70 / 75
2042 / 2043	4	painted/galvanized	$\checkmark$	✓	2400 x 800 x 250	273	124 / 132
2048 / 2049	-	painted/galvanized	-	$\checkmark$	1800 x 800 x 275	262	58 / 62
2050/2051	3	painted/galvanized	√	✓	1800 x 800 x 275	235	86 / 90

RAL 5012

RAL 6011

RAL 7005

hot-dip galvanized

Finish:

RAL 2000

RAL 3000

### **SPLINE SUMP TYPE PW**

	*			
			PW 200-4	V
PW 200-2		V		V
PW 200-2 Max. no. of 200 litre drums	Dimensions in mm (I x w x h)	Retention capacity	PW 200-4 Load capacity in kg	Weight painted / galv. in kg

257

435

#### Storage of max. 4 x 200 litre drums or 200 l drums in combination with 60 litre drums

- construction made of 3 mm steel sheet
- drums stand on galvanized splines
- 100 mm ground leeway
- can be stacked





every unit tested for leakage

flammable liquids, GHS categories 1 - 3 hazardous to aquatic environment, GHS categories 1 - 4

Finish:	RAL 2000	RAL 3000	RAL 5012	RAL 6011	RAL 7005	hot-dip galvanized

1200

1200

77/83

91/98

### **SUMP TRAYS TYPE ECO-S**

Λ

4

1200 x 1200 x 285

1200 x 1200 x 410

PW 200-4

PW 400-4



#### ECO-S 4/200 - shipping unit

		LC0-J 2/200		
	Max. no. of	Dimensions	<b>Retention capacity</b>	Weight
	200 litre drums	in mm (l x w x h)	in l	galvanized in kg
ECO-S 2/20	0 2	1200 x 800 x 360	232	48
ECO-S 4/20	0 4	1200 x 1200 x 280	240	70
ECO-S 4/40	0 4	1200 x 1200 x 430	440	80

A conical construction optimized for logistics; for the storage of max. 4 x 200 l drums or 200 l drums in combination with 60 litre drums and/or canisters and small cans

- construction made of 2 mm steel sheet
- 100 mm ground leeway
- galvanized grid
- (load capacity 650 kg/m<sup>2</sup>)
- conical construction
- can be stacked one inside another (grid separate)
- for use with a pallet truck or forklift truck
- shipping unit: 15 pieces per Euro pallet



### SUMP TRAYS TYPE AW 8-12



AW-12



#### Storage of max. 12 x 200 litre drums or 200 l drums in combination with 60 litre drums and/or canisters and small cans

- construction made of 3 mm steel sheet
- 100 mm ground leeway
- galvanized grid (load capacity 1000 kg/m<sup>2</sup>)

#### Accessories


- Drum Supports type FA, galvanized
- Clip-on Rotating Supports type RA for rotating the drums, galvanized
- Can Shelves type GR, galvanized

AW-10



	Max. no. of 200 litre drums	<b>Dimensions</b> in mm (I x w x h)	Retention capacity in l	<b>Weight</b> painted / galv. in kg
AW-8	8	2650 x 1300 x 210	340	190 / 200
AW-10	10	3250 x 1300 x 190	395	232 / 244
AW-12	12	3850 x 1300 x 200	480	277 / 291





Finish:

### **MODULAR SUMP TRAY TYPE MAW**



Element No. 1

Finish:

	in mm (l x v
MAW Sump Tray	1295 x 735
Element No. 1 grid including supports	715 x 1230
Element No. 2 galvanized handle + castors	635 x 60
Element No. 3 runners	1275 x 80
Element No. 4 Drum Support FA 200-1	540 x 775
Element No. 5 Clip-on Rotating Support RA 200	320 x 720
Element No. 6 galvanized surround	1295 x 740

**RAL 2000** 



RAL 5012

Element No. 3

RAL 3000

	<b>Dimensions</b> in mm (I x w x h)	<b>Weight</b> in kg painted / galv.
	1295 x 735 x 365	50 / 54
	715 x 1230 x 30	- / 19
stors	635 x 60 x 950	-/ 7
	1275 x 80 x 95	14 / 15
	540 x 775 x 445	- / 13
rt RA 200	320 x 720 x 75	-/ 7
	1295 x 740 x 1450	- / 89

### Storage of max. 2 x 200 litre drums or 200 l drums in combination with 60 litre drums and/or canisters and small cans

Modular design, choose from:

Sump Tray

construction made of 3 mm steel sheet, 100 mm ground leeway, retention capacity 242 litres

- Element No. 1 grid including supports (load capacity 1000 kg/m<sup>2</sup>)
- Element No. 2

2 swivel + 2 fixed polyamide castors Ø 100 mm, one swivel castor with brake; construction height 125 mm, handle galvanized

Element No. 3

2 runners

#### Element No. 4

Drum Support FA 200-1 for horizontal storage of 1 x 200 litre drum, in kit form

Element No. 5

Clip-on Rotating Support RA 200 for rotating the drums




every unit tested for leakage flammable liquids, GHS categories 1 - 3

hazardous to aquatic environment, GHS categories 1 - 4

Element No. 6 surround with a door that can be locked



RAL 7005





RAL 6011

89

### **SPLINE SUMPS TYPE PWE**



	Max. no. of 200 litre drums	<b>Dimensions</b> in mm (I x w x h)	Retention capacity in l	<b>Load capacity</b> in kg	<b>Weight</b> painted / galv. in kg
PWE 200-2	2	1200 x 800 x 360	245	480	49 / 52
PWE 200-4	4	1200 x 1200 x 285	261	960	59 / 63
PWE 400-4	4	1200 x 1200 x 410	440	960	68/73

### SUMP TRAYS TYPE ECO




Max. no. of Dimensions **Retention capacity** Weight 200 litre drums/1000 litre IBCs in mm (I x w x h) in I painted / galv. in kg ECO 1/200 1/-800 x 800 x 455 222 44/46 ECO 2/200 2/-1200 x 800 x 360 240 54/57 ECO 4/200 4/-1200 x 1200 x 285 261 68/71 ECO 4/400 4/-1200 x 1200 x 410 435 77/80 ECO 1/1000 -/1 1460 x 1460 x 620 1100 141 / 147 ECO 2/1000 -/2 2650 x 1300 x 435 1128 185 / 195 ECO-A 1/1000 1460 x 1460 x 1085 150 / 158 -/1 1100 233 / 244 ECO-A 2/1000 -/2 2650 x 1460 x 865 1128

RAL 2000

## Storage of max. 4 x 200 litre drums or 200 l drums in combination with 60 litre drums

- construction made of **2 mm** steel sheet
- drums stand on galvanized splines
- 100 mm ground leeway
- can be stacked



#### Storage of max. 4 x 200 litre drums or 2 x 1000 litre containers (IBCs) or 200 l drums or an IBC in combination with 60 litre drums and/or canisters and small cans

- construction made of **2 mm** steel sheet
- 100 mm ground leeway
- galvanized grid
  - (load capacity 1000 kg/m<sup>2</sup>)


#### **Types available**

- ECO
- without raised platform

#### ECO-A

with raised platform





Finish:

```
5012
```

### SUMP TRAYS TYPE AW/PE



Storage of max. 4 x 200 litre drums or 2 x 1000 litre containers (IBCs) containing aggressive substances or 200 l drums or an IBC in combination with 60 litre drums and/or canisters and small cans

- construction made of 3 mm steel sheet
- 100 mm ground leeway
- PE inlay
- fixing frame
- galvanized grid (load capacity 1000 kg/m<sup>2</sup>)

#### Accessories


- Drum Pallet FP-2, galvanized
- Drum Supports FA, galvanized
- Clip-on Rotating Supports RA, galvanized
- Can Shelves GR, galvanized

every unit tested for leakage
 flammable liquids, GHS categories 1 - 3
 hazardous to aquatic environment, GHS categories 1 - 4

91

#### Individual construction on request e.g.

other dimensions



AW-1/PE

AW 1000-2/PE



AW 1000/PE

	Max. no. of 200 litre drums/1000 litre IBCs	<b>Dimensions</b> in mm (I x w x h)	<b>Retention capacity</b> in l	<b>Weight</b> painted / galv. in kg
AW-1/PE	1/-	815 x 815 x 470	205	73 / 77
AW-2/PE	2/-	1215 x 815 x 365	225	89 / 93
AW-4/A/PE	4 / -	1215 x 1215 x 290	240	113 / 120
AW-4/B/PE	4/-	2415 x 815 x 255	250	141 / 152
AW 1000/PE	-/1	1475 x 1475 x 625	1053	211/227
AW 1000-2/PE	-/2	2665 x 1315 x 440	1084	261 / 272

Finish:	RAL 2000	RAL 3000	RAL 5012	RAL 6011	RAL 7005	hot-dip galvanized

### **STAINLESS STEEL SUMP TRAYS TYPE VAW**





VAW-2 with grid

Storage of max. 4 x 200 litre drums or 2 x 1000 litre containers (IBCs) containing aggressive substances or 200 l drums or an IBC in combination with 60 litre drums and/or canisters and small cans

- construction made of 2 mm stainless steel
- 100 mm ground leeway

#### Accessories

- galvanized grid (load capacity 1000 kg/m<sup>2</sup>)
- stainless steel grid (load capacity 1000 kg/m<sup>2</sup>)
- Drum Supports FA, galvanized
- Clip-on Rotating Supports RA, galvanized





VAW-4/A with grid

VAW-4/B with grid



VAW-1000 with grid

VAW-1000-2 with grid

	<b>Max. no. of</b> 200 litre drums/1000 litre IBCs	<b>Dimensions</b> in mm (I x w x h)	Retention capacity in l	<b>Weight</b> in kg without/with grid
VAW-1	1/-	800 x 800 x 465	222	30 / 44
VAW-2	2/-	1200 x 800 x 360	243	33 / 51
VAW-4/A	4 / -	1200 x 1200 x 285	259	38 / 68
VAW-4/B	4/-	2400 x 800 x 250	279	48 / 90
VAW-1000	-/1	1460 x 1460 x 620	1100	- / 147
VAW-1000-2	-/2	2650 x 1300 x 435	1138	- / 195



flammable liquids, GHS categories 1 - 3

hazardous to aquatic environment, GHS categories 1 - 4

### SUMP TRAYS TYPE AW





AW 450

AW 800

#### Storage of max. 10 x 200 litre drums or 3 x 1000 litre containers (IBCs) or 200 l drums or IBCs in combination with 60 litre drums and/or canisters and small cans

- construction made of 3 mm steel sheet
- 100 mm ground leeway
- galvanized grid (load capacity 1000 kg/m<sup>2</sup>)

#### Accessories

- splash protection wall on 3 sides, made of galvanized steel sheet, height 1000 mm type AW/SW
- Drum Pallet type FP-2, galvanized

#### Individual construction on request e.g.

93

other dimensions





	Max. no. of 200 litre drums/1000 litre IBCs	<b>Dimensions</b> in mm (I x w x h)	Retention capacity in l	<b>Weight</b> painted /galv. in kg
AW 450	4 / -	1460 x 1460 x 355	525	144 / 155
AW 800	4 / -	1460 x 1460 x 525	885	165 / 178
AW 1000	-/1	1460 x 1460 x 620	1100	180 / 194
AW 1000-2	-/2	2650 x 1300 x 435	1135	226/239
AW 1000-10F	10 / 2	2690 x 1650 x 375	1186	274/294
AW 1000-3	-/3	3850 x 1300 x 340	1160	314/338

Finish:	RAL 2000	RAL 3000	RAL 5012	RAL 6011	RAL 7005	hot-dip galvanized

### **SUMP TRAYS TYPE AWA**



AWA 1000

AWA 1000-2 + FP-2



AWA 1000-3



AWA 21





AWA 32 with splash protection walls

Finish:

	<b>No. of</b> raised platforms/grids	Max. no. of 1000 litre IBCs	<b>Dimensions</b> in mm (I x w x h)	Retention capacity in l	<b>Weight</b> painted / galv. in kg
AWA 1000	1/-	1	1460 x 1460 x 1090	1100	190 / 201
AWA 1000-2	2/-	2	2650 x 1460 x 865	1140	280 / 300
AWA 1000-3	3 / -	3	3850 x 1460 x 780	1165	389 / 412
AWA 21	1/1	2	2650 x 1460 x 865	1140	272 / 291
AWA 31	1/2	3	3850 x 1460 x 780	1170	336 / 360
AWA 32	2/1	3	3850 x 1460 x 780	1170	362 / 387

#### Storage of max. 3 x 1000 litre containers (IBCs) or IBCs in combination with 60/200 litre drums and/or canisters and small cans

- construction made of 3 mm steel sheet
- 100 mm ground leeway
- with raised platform or
- combination of raised platform and galvanized grid (load capacity 1000 kg/m<sup>2</sup>)

#### Accessories

- splash protection walls on 3 sides, made of galvanized steel sheet, height 1000 mm type AWA/SW
- Drum Pallet FP-2, galvanized
- Drum Supports FA, galvanized
- Clip-on Rotating Supports RA, galvanized
- Can Shelves GR, galvanized

#### Individual construction on request e.g.

other dimensions







### **MOBILE SUMP TRAYS TYPE AW 60 SR**





AW 00-1 3h			AW 60-1 SKF		
	Max. no. of drums no. x litre	<b>Dimensions</b> in mm (I x w x h) incl. handle	<b>Dim. tray only</b> in mm (I x w x h)	Retention capacity in l	<b>Weight</b> painted / galv.in kg
AW 60-1 SR	2 x 60	940 x 500 x 1075	800 x 500 x 415	72	39 / 42
AW 60-1 SRF	1 x 60	940 x 500 x 1075	800 x 500 x 415	72	49 / 52

## **SUMP TRAYS TYPE AST / AW-F**



AST

Finish:

	Max. no. of 200 litre drums	<b>Dimensions</b> in mm (I x w x h) incl. handle	<b>Dim. tray only</b> in mm (I x w x h)	Retention capacity in l	<b>Weight</b> painted/galv. in kg
AST	1	1280 x 800 x 1110	1200 x 800 x 565	250	91 / 95
AW-F 1	1	870 x 800 x 1110	800 x 800 x 695	243	69 / 73
AW-F 2	2	1200 x 800 x 1110	1200 x 800 x 565	250	78 / 82

### **MOBILE SUMP TRAYS TYPE SERIES 2000**



	Max. no. of 200 litre drums	Finish	<b>Dimensions</b> in mm (I x w x h ) incl. handle	<b>Dim. tray only</b> in mm (l x w x h)	Retention capacity in l	<b>Weight</b> painted/ galv. in kg
2004/2005	1	painted/ galv.	920 x 800 x 1115	800 x 800 x 610	221	68 / 72
2020/2021	2	painted/ galv.	1320 x 800 x 1115	1200 x 800 x 515	243	78 / 82
2050 SR / 2051 SR	3	painted/ galv.	1920 x 800 x 1115	1800 x 800 x 430	235	98 / 103

**RAL 3000** 

**RAL 2000** 

#### Mobile storage of 60 litre drums

- construction made of 3 mm steel sheet
- galvanized grid (load capacity 1000 kg/m<sup>2</sup>)
- 2 swivel + 2 fixed polyamide castors Ø 100 mm, one swivel castor with brake - construction height 125 mm, handle

#### Types available

#### AW 60-1 SR

storage of max. 2 x 60 litre drums in an upright position

#### AW 60-1 SRF

- storage of 1 x 60 litre drum in a horizontal position
- Drum Support FA 60-1, galvanized, for 60 l drums, for horizontal storage and filling, kit form

#### Storage of max. 2 x 200 litre drums

- construction made of 3 mm steel sheet
- galvanized grid (load capacity 1000 kg/m<sup>2</sup>)
- reinforced edging as grid support
- 2 swivel + 2 fixed polyamide castors Ø 180 mm, one swivel castor with brake - construction height 225 mm, handle

#### **Types available**

#### AST

Drum Support FA 200-1, galvanized

#### AW-F

#### Accessories

- for AST: Clip-on Rotating Support type RA 200 for rotating the drums, galvanized
- for AW-F: fixture and tension belt

#### Mobile storage of 200 litre drums

- construction made of 3 mm steel sheet
- galvanized grid (load capacity 1000 kg/m<sup>2</sup>)
- 2 swivel + 2 fixed polyamide castorsØ 100 mm, one swivel castor with brake - construction height 225 mm, handle

#### Accessories: tension belt

RAL 7005

#### *Applies to all products shown on this page*



95
----

hot-dip galvanized

RAL 5012

RAL 6011

AW-F 2 with fixture and tension belt

101

### **MOBILE SUMP TRAYS WITH PERFORATED PANEL TYPE LPW**



LPW 200-2 with tool deposit and drip tray



**RAL 2000** 

RAL 3000

#### Dispense oils etc. from 60 or 200 litre drums, wherever necessary - mobile, safe, simple

- 3 mm steel sheet sump tray
- galvanized grid (load capacity 1000 kg/m<sup>2</sup>)
- sturdy rear panel, perforated, galvanized steel sheet with 10 x 10 mm square holes, straight row pattern, 38 mm spacing allows tool holders to be positioned as required
- hot-dip galvanized handles

#### LPW 200-1, -2, -3

set of polyamide castors: 2 fixed and 2 swivel, (1 swivel castor with a brake) Ø 180 mm, construction height 225 mm

#### LPW 60-1, -2, -3

set of polyamide castors: 2 fixed and 2 swivel, (1 swivel castor with a brake) Ø 100 mm, construction height 125 mm

#### LPW 200-4

- with perforated tool board
- assembly board on the sump tray
- with tension belt
- castors Ø 100 mm construction height 125 mm

#### Accessories

- galvanized tool deposit
- galvanized drip tray with fixture to hook up pump nozzle



RAL 7005

hot-dip galvanized

	<b>Max. no. of</b> drums x litre	<b>Dimensions</b> in mm (I x w x h)	<b>Dim. tray only</b> in mm (I x w x h)	Retention capacity in l	<b>Weight</b> painted/ galv. in kg
LPW 60-1	1x 60	570 x 590 x 1775	500 x 500 x 505	67	52/54
LPW 60-2	2x 60	570 x 890 x 1685	500 x 800 x 415	73	64/66
LPW 60-3	2x 60	875 x 500 x 1685	800 x 500 x 415	73	56 / 58
LPW 200-1	1x 200	870 x 890 x 2110	800 x 800 x 610	222	100 / 104
LPW 200-2	2x 200	870 x 1290 x 2015	800 x 1200 x 515	243	122 / 126
LPW 200-3	2x 200	1280 x 800 x 2015	1200 x 800 x 515	243	110/114

RAL 5012

RAL 6011

Finish:

## **GREEN-LINE POLYETHYLENE SUMP PALLETS TYPE WP**



#### Safe storage of 200 litre drums and 1000 litre containers (IBCs) in compliance with regulations

- robust, made of polyethylene
- compatible with acids, alkalis, oils and other non-flammable substances
- suitable for pick-up by forklift truck
- blue

#### **Design with PE deck**

for IBCs with a wooden or plastic pallet base

WP

#### **Design with PE base pallet**

for drums or IBCs (or steel frame IBCs) with a wooden, steel or plastic pallet base

- WP-PE
- WPA-PE four-way access

#### Accessories

Dispensing Tray for Polyethylene Sump Pallets

- **VB** 1 for WP-PE 1/11
- **VB 2** for WP 2/11 and WP-PE 2/11





Dispensing Tray VB 1 (for WP-PE 1/11)

Dispensing Tray VB 2 (for WP 2/11 and WP-PE 2/11)



	Mara 200 af	DF	<b>D!</b>	D	1 <b>1 </b>	W
	Max. no. of 200 litre drums/1000 litre IBCs	PE base- pallet	<b>Dimensions</b> in mm (l x w x h)	Retention capacity in l	Load capacity in kg	<b>Weight</b> in kg
WP 1/11	-/1	-	1590 x 1455 x 715	1125	1500	80
WP 2/11	- / 2	-	2340 x 1360 x 510	1150	2500	67
WP-PE 2/2	2/-	$\checkmark$	1230 x 830 x 330	240	650	18
WP-PE 4/2	4 / -	$\checkmark$	1280 x 1280 x 275	230	1250	25
WP-PE 4/4	4 / -	$\checkmark$	1310 x 1310 x 370	410	1250	44
WPA-PE 2/2	2/-	$\checkmark$	1225 x 820 x 450	230	400	26
WPA-PE 4/2	4 / -	$\checkmark$	1220 x 1220 x 390	250	800	34
WP-PE 1/11	-/1	$\checkmark$	1760 x 1350 x 710	1100	1500	96
WP-PE 2/11	- / 2	$\checkmark$	2560 x 1350 x 500	1150	2500	118
WP-PE 8/11	8/2	$\checkmark$	2560 x 1350 x 500	1000	2500	118
Dispensing Trays						
VB 1 for WP-PE 1/11	-/-	-	525 x 545 x 835	86		8,5
VB 2 for WP 2/11 and WP-PE 2/11	-/-	-	530 x 520 x 530	86		4

## **GREEN-LINE POLYETHYLENE SUMP TRAYS FOR PALLETS TYPE KWP-P**



	<b>Dimensions</b> in mm (I x w x h)	Retention capacity in l	<b>Load capacity</b> in kg	Weight in kg
KWP-P 20	600 x 400 x 170	22	55	4
KWP-P 30	800 x 400 x 170	31	55	5
KWP-P 40	800 x 600 x 170	43	105	7
KWP-P 60	1000 x 600 x 200	63	205	10
KWP-P 100	1200 x 800 x 195	104	205	14

#### The safe and mobile way to store canisters and small cans on **Euro or chemical pallets**

- robust, made of polyethylene
- compatible with acids, alkalis, oils and other non-flammable substances retention capacity 20 - 100 litres
- can be combined, dimensions optimized to fit pallets
- blue

#### Accessories

polyethylene deck with punched holes



## **GREEN-LINE MOBILE POLYETHYLENE SUMP TRAY TYPE WPT**



#### Storage and transport, for 1 x 200 litre drum

- safe for dispensing (anti-splash)
- tension belts
- one swivel castor with brake and two fixed castors
- easy to handle, one man operation
- blue



**Dimensions** in mm (I x w x h) Retention capacity in I WPT 230 1600 x 740 x 640

Weight in kg Load capacity in kg 44 300



## **GREEN-LINE** POLYETHYLENE BUNDED SPILL FLOORING TYPE BWP

230



BWPS-PE 300 + Ramp BWR

#### Max. no. of Dimensions Retention capacity Weiaht Load capacity 200 litre drums in mm (I x w x h) in kg in kg in l **BWP-PE 150** 1260 x 860 x 150 20 1000 150 **BWP-PE 300** 4 1660 x 1260 x 150 300 40 2000 **BWPS-PE 300** 4 2610 x 895 x 150 300 48 2000 Ramp type BWR 650 x 800 x 160 9 1000 **Joining Element BWV 2** 1260 x 140 x 40 1,5 **Joining Element BWV 4** 1660 x 140 x 40 2

Safe storage of canisters, small cans and 200 litre drums in compliance with regulations

- robust, made of polyethylene
- compatible with acids, alkalis, oils and other non-flammable substances
- with removable PE grid
- blue
- Accessories

#### Ramp **BWR**

- Joining Element BWV 2
  - Joining Element BWV 4



joining element



### **DRUM STACKING PALLET TYPE FSP**



FSP-2 and Drum Lifter RS-I



FSP-2 G



FSP-4 D

Store, stack and transport drums using a pallet truck or forklift. For storage of max. 4 x 200 litre drums or 200 l drums in combination with 60 litre drums and/or canisters and small cans

- construction made of 3 mm steel sheet
- galvanized grid (load capacity 1000 kg/m<sup>2</sup>)
- 100 mm ground leeway
- stacking corners with crane eyes
- can be stacked (3 high)
- safety chain

#### **Types available**

#### FSP

open sides

#### FSP-G

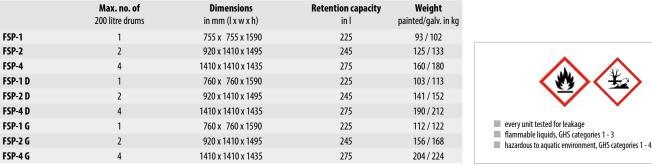
splash protection wall on 3 sides

#### FSP-D

mesh sides and back plate



FSP-2 and FSP-2 G



99

### HAZARDOUS MATERIALS CABINET WITH ROLLER SHUTTER DOOR TYPE RSG



## Storage of 60 and 200 litre drums and/or canisters and small cans

- for indoor and outdoor use
- sturdy construction made of steel sheet
- roller shutter door made of aluminium
- natural air circulation
- lockable, cylinder lock
- finish: sump tray and intermediate level galvanized, body powder coated in RAL colours as shown in the table below

#### **Types available**

#### RSG-1

with sump tray for the storage of max. 2 x 200 litre drums

#### RSG-2

with sump tray for the storage of max. 6 x 60 litre drums and with galvanized grid as storage level for canisters and small cans

#### RSG-3

with sump tray for the storage of max. 6 x 60 litre drums and with spill trays for canisters and small cans

#### RSG-4

with 4 spill trays for canisters and small cans

#### Accessories

height adjustable feet

#### RSG with feet



	Max. no. of drums	Dimensions	Retention capacity	Weight
	60   / 200	in mm (l x w x h)	in l	in kg
RSG-1	- / 2	1300 x 870 x 1610	240	162
RSG-2	6/-	1300 x 870 x 1610	91	162
RSG-3	6 / -	1300 x 870 x 1610	91+67	172
RSG-4	-/-	1300 x 870 x 1610	4 x 67	215



every unit tested for leakage
 flammable liquids, GHS categories 1 - 3
 hazardaut to austic onvicement. CHS categories 1

hazardous to aquatic environment, GHS categories 1 - 4

100	Finish cabinet body:	RAL 2000	RAL 3000	RAL 5012	RAL 6011	RAL 7005

### HAZARDOUS MATERIALS CABINET TYPE GS



GS-2 with intermediate storage level



#### Storage of max. 4 x 200 litre drums or 1 x 1000 litre container (IBC) or 200 l drums in combination with 60 litre drums and/or canisters and small cans

- for indoor use or use under cover
- sump tray made of 3 mm steel sheetgalvanized grid
  - (load capacity 1000 kg/m<sup>2</sup>)
- 100 mm ground leeway
- superstructure closed construction made of galvanized steel sheet
- lockable
- storage of drums possible even when pumps or funnels are fitted

#### Accessories

intermediate storage level for canisters and small cans

	Max. no. of	Dimensions	Retention capacity	No. of	Weight
	200 litre drums/1000 litre IBCs	in mm (l x w x h)	in l	doors	painted/galv. in kg
GS-1	1/-	840 x 690 x 1930	200	1	126 / 130
GS-2	2/-	1680 x 690 x 1780	230	2	232 / 237
GS-3	4 / -	1475 x 1460 x 1805	525	1	349 / 358
GS-4	-/1	1475 x 1460 x 2410	1085	1	426 / 438




Finish:	RAL 2000	RAL 3000	RAL 5012	RAL 6011	RAL 7005	hot-dip galvanized

### HAZARDOUS MATERIALS DEPOTS TYPE GD



GD-C, GD-B and GD-A with GR-C





RAL 2000



every unit tested for leakage

GHS categories 1 - 4

(GD-B)

RAL 5012

flammable liquids, flash point > 55°C

hazardous to aquatic environment,

	Max. no. of 200 litre drums	<b>Dimensions</b> in mm (I x w x h)	Retention capacity in l	Weight painted/galv. in kg
GD-A	2	1420 x 795 x 1370	257	151 / 161
GD-B	2	1460 x 830 x 1460	257	174 / 184
GD-C	2	1430 x 820 x 1390	257	149 / 159

RAL 3000

# Storage of max. 2 x 200 litre drums or a 200 l drum in combination with 60 litre drums and/or canisters and small cans

- sump tray made of 3 mm steel sheet
- galvanized grid
- (load capacity 1000 kg/m<sup>2</sup>)
- 100 mm ground leeway

#### **Types available**

#### GD-A

- for indoor use
- splash protection walls
- safety chain

#### GD-B

- for outdoor use
- splash protection walls
- "all weather" glass fibre reinforced plastic hood (red) with gas compression springs
- barrel lock

#### GD-C

RAL 6011

- for indoor use
- mesh walls and hood (red) to allow natural air circulation
- barrel lock



hot-dip galvanized

RAL 7005

Finish:

### HAZARDOUS MATERIALS DEPOT TYPE GD-E





	Max. no. of 200 litre drums/1000 litre IBCs	<b>Dimensions</b> in mm (I x w x h)	Retention capacity in l	<b>Weight</b> galv. in kg
GD-E 2	2/-	1535 x 1290 x 1730	222	230
GD-E 4	4 / -	1535 x 1590 x 1710	280	265
GD-E/IBC	-/1	1535 x 1590 x 2470	1110	346
GD-E/IBC 2	-/2	2835 x 1595x 2180	1145	530

#### Storage of max. 4 x 200 litre drums or 1 x 1000 litre container (IBC) or 200 l drums in combination with 60 litre drums and/or canisters and small cans

- for indoor and outdoor use
- sump tray made of 3 mm steel sheet
- galvanized grid (load capacity 1000 kg/m<sup>2</sup>)
- 100 mm ground leeway
- superstructure closed construction made of galvanized, profiled steel sheet
- natural air circulation
- hinged door, lockable
- storage of drums possible even when pumps or funnels are fitted

#### **Types available**

#### GD-E

hinged roof with 2 gas compression springs, easy to open or close

#### **GD-E/IBC**

fixed roof

#### Accessories

- Drum Supports FA, galvanized
- Clip-on Rotating Supports RA, galvanized
- Can Shelves GR, galvanized





### HAZARDOUS MATERIALS DEPOT TYPE GD-N







GD-N/R 4 and Drum Trolley FP-V

Finish:

	Max. no. of 200 litre drums	<b>Dimensions</b> in mm (l x w x h)	Retention capacity in l	<b>Weight</b> galv. in kg
GD-N 2	2	1440 x 1015 x 1615	245	236
GD-N 4	4	1440 x 1500 x 1560	275	302
GD-N/R 2	2	1440 x 1015 x 1515	245	224
GD-N/R 4	4	1440 x 1500 x 1460	275	290

#### Storage of max. 4 x 200 litre drums or 200 l drums in combination with 60 litre drums and/or canisters and small cans

- for indoor and outdoor use
- sump tray made of 3 mm steel sheet
- galvanized grid (load capacity 1000 kg/m<sup>2</sup>)
- made of galvanized steel sheet
- natural air circulation
- roof with gas compression springs
- can be locked
- storage of drums possible even when pumps or funnels are fitted

#### Types available

#### GD-N

- 2 hinged doors
- 100 mm ground leeway

#### GD-N/R

folding front door, made of aluminium, can be used as access ramp

#### Accessories

- intermediate galvanized grid (l x w) 1385 x 520 mm
   1 piece for type GD-N 2
   2 pieces for type GD-N 4
- Drum Supports FA, galvanized
- Clip-on Rotating Supports RA, galvanized
- Can Shelves GR, galvanized





- every unit tested for leakage
- flammable liquids, GHS categories 1 3
- hazardous to aquatic environment, GHS categories 1 4

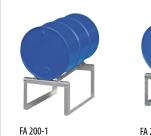
### **ACCESSORIES FOR SUMP TRAYS/HAZARDOUS MATERIALS DEPOTS**





FA 60-1

FA 60-2 + RA 60







FA 60-3





KAH-5







KAH-25 with Spill Tray for Small Cans KGW



KAH-60 with Sump Tray AW 60-2/M

		Max. no. of drums/small cans/canisters	Transport dimensions	Dimensions when in use	Weight
			in mm (l x w x h)	in mm (l x w x h)	in kg
FA 60-1	Drum Support	1 x 60 litre drum	400 x 550 x 120	355 x 545 x 455	10
FA 60-2	Drum Support	2 x 60 litre drums	800 x 550 x 120	755 x 545 x 455	14
FA 60-3	Drum Support	3 x 60 litre drums	1200 x 550 x 120	1155 x 545 x 455	21
FA 200-1	Drum Support	1 x 200 litre drum	600 x 800 x 120	540 x 775 x 445	13
FA 200-2	Drum Support	2 x 200 litre drums	1200 x 800 x 120	1155 x 775 x 445	19
RA 60	Clip-on Rotating Support	1 x 60 litre drum		295 x 490 x 80	4
RA 200	Clip-on Rotating Support	1 x 200 litre drum		320 x 490 x 80	4
FP-2	Drum Pallet	2 x 200 litre drums		1280 x 750 x 250	22
GR-A	Can Shelf, 2 storage levels	small cans	900 x 700 x 80	600 x 700 x 900	22
GR-B	Can Shelf, drum level, storage level	1 x 60 litre drum/small cans	900 x 700 x 80	600 x 700 x 900	22
GR-C	Can Shelf, 2 Drum Supports	2 x 60 litre drums	900 x 700 x 80	600 x 700 x 900	22
Tension belt		1 x 200 litre drum			2
Tension belt		2 x 200 litre drums			3
Tension belt		3 x 200 litre drums			4
KAH-5	Tilting Canister Stand	1 x 5 litre canister		360 x 270 x 520	5
KAH-25	Tilting Canister Stand	1 x 25 litre canister		520 x 375 x 785	6
KAH-60	Tilting Canister Stand	1 x 60 litre canister		520 x 470 x 825	9

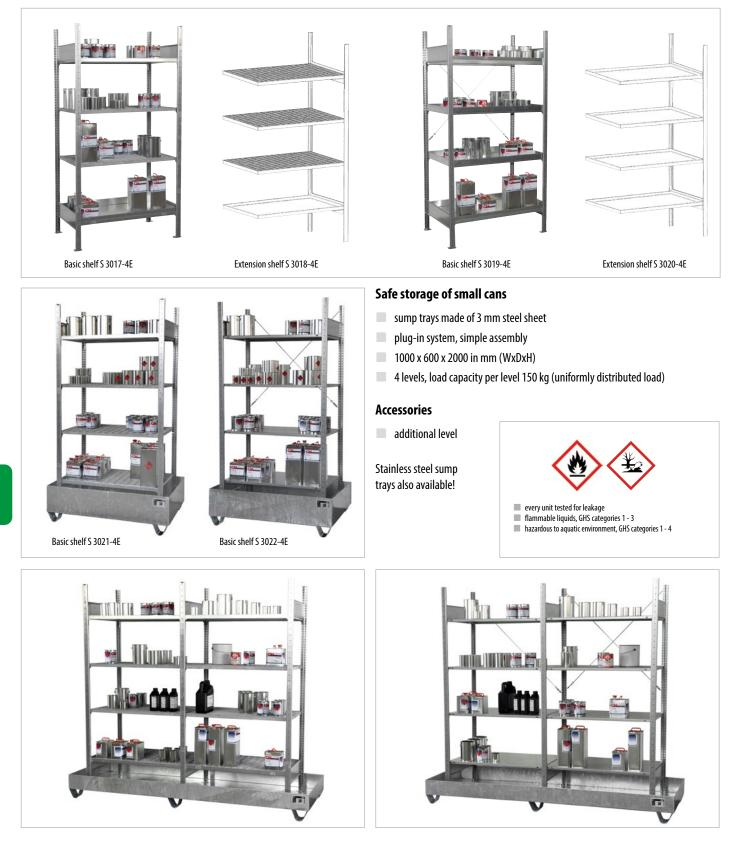
Drum Supports FA, galvanized, for 60/220 litre drums. For horizontal storage and filling; used with a sump tray that has a grid, kit form

- Clip-on Rotating Supports RA, galvanized, for rotating 60/200 litre drums, fit Drum Supports type FA
- Drum Pallets FP, galvanized, for horizontal storage of 200 litre drums; can be stacked max. 5 high; max. fork width 150 mm
- Can Shelves GR, galvanized, various types available, kit form
- Tension Belts for 1, 2 or 3 200 litre drums, for mobile sump trays with handle
- Tilting Canister Stand, type KAH
  - easy to use, less effort required; available in various sizes for 5 - 60 litre canisters
  - construction made of steel sheet
  - can be fitted to a wall
  - galvanized



Tension Belt for 2x200 litre drums

### SMALL CAN SHELVING WITH SUMPS TYPE SERIES 3000



	Design	<b>Dimensions sump</b> <b>tray</b> in mm (w x d x h)	Retention capacity in l	Weight in kg
3017-4E	Basic shelf with 4 levels (3 galvanized grids, 1 galvanized spill tray)	-	1x 30	69
3018-4E	Extension shelf with 4 levels (3 galvanized grids, 1 galvanized spill tray)	-	1x 30	61
3019-4E	Basic shelf with 4 levels (4 galvanized spill trays)	-	4 x 30	97
3020-4E	Extension shelf with 4 levels (4 galvanized spill trays)	-	4 x 30	89
3021-4E	Basic shelf with 4 levels (4 galvanized grids) + galvanized sump tray	1200 x 800 x 360	1 x 243	113
3022-4E	Basic shelf with 4 levels (4 galvanized spill trays) + galvanized sump tray	1200 x 800 x 360	1 x 243	90
3023-4E	Basic shelf plus extension, each 4 levels (2x4 galvanized grids) + galvanized sump tray	2400 x 800 x 250	1 x 279	188
3024-4E	Basic shelf plus extension, each 4 levels (2x4 galvanized spill trays) + galvanized sump tray	2400 x 800 x 250	1 x 279	143

Finish:

### **DRUM SHELVES WITH SUMP TRAYS TYPE SERIES 3000**





Basic shelf 3002



Basic shelf 3004










3013



3015



3016





flammable liquids, GHS categories 1 - 3 hazardous to aquatic environment, GHS categories 1 - 4

3012 Clip-on rotating support for 1 x 60 litre drum 3013 Clip-on rotating support for 1 x 200 litre drum 3014 Retainer bar, galvanized 3015 Can stand, galvanized 3016 Corner guard

Store drums horizontally or in an upright position and dispense from them. For max. 8 x 200 litre drums or 12 x 60 litre drums

- sump trays made of 3 mm steel sheet
- with/without galvanized grid
- 100 mm ground leeway
- retention capacity 220 litres
- upright frame
- cross beams, powder coated
- drum supports for 60 or 200 litre drums, galvanized

	Design	Max. no. of	Shelf	Sump Tray	Weight
		drums / position	in mm (w x d x h)	in mm (w x d x h)	in kg
)	Basic shelf with 2 levels, sump tray without a grid	4 x 200 litre drums horizontal	1510 x 800 x 2000	1330 x 1200 x 260	134
	Extension shelf with 2 levels, sump tray without a grid	4 x 200 litre drums horizontal	1430 x 800 x 2000	1330 x 1200 x 260	117
	Basic shelf with 3 levels, sump tray without a grid	6 x 200 litre drums horizontal	1510 x 800 x 2500	1330 x 1200 x 260	159
;	Extension shelf with 3 levels, sump tray without a grid	6 x 200 litre drums horizontal	1430 x 800 x 2500	1330 x 1200 x 260	138
Ļ	Basic shelf with 3 levels, sump tray without a grid	9 x 60 litre drums horizontal	1510 x 800 x 2000	1330 x 1200 x 260	170
	Extension shelf with 3 levels, sump tray without a grid	9 x 60 litre drums horizontal	1430 x 800 x 2000	1330 x 1200 x 260	153
i	Basic shelf with 4 levels, sump tray without a grid	12 x 60 litre drums horizontal	1510 x 800 x 2500	1330 x 1200 x 260	202
'	Extension shelf with 4 levels, sump tray without a grid	12 x 60 litre drums horizontal	1430 x 800 x 2500	1330 x 1200 x 260	182
5	Basic shelf with 1 level, sump tray with a grid	2 x 200 litre drums horizontal/4 x 200 litre drums upright	1510 x 800 x 2000	1330 x 1200 x 260	144
)	Extension shelf with 1 level, sump tray with a grid	2 x 200 litre drums horizontal/4 x 200 litre drums upright	1430 x 800 x 2000	1330 x 1200 x 260	127
	Basic shelf with 2 levels, sump tray with a grid	4 x 200 litre drums horizontal/4 x 200 litre drums upright	1510 x 800 x 2500	1330 x 1200 x 260	170
	Extension shelf with 2 levels, sump tray with a grid	4 x 200 litre drums horizontal/4 x 200 litre drums upright	1430 x 800 x 2500	1330 x 1200 x 260	161

Finish:

### PALLET RACKING TYPE PR



Description		Dimensions in mm	<b>Load capacity</b> in kg
Upright Frame	PR-S 2000	1100 x 2000 (d x h)	
Upright Frame	PR-S 3000	1100 x 3000 (d x h)	
Upright Frame	PR-S 4000	1100 x 4000 (d x h)	
Cross Beam	PR-T 1800	l: 1800	2500
Cross Beam	PR-T 2200	l: 2200	2100
Cross Beam	PR-T 2700-1	l: 2700	2400
Cross Beam	PR-T 2700-2	l: 2700	3000
Retainer Bar for Cross Beam length 1800 mm	PR-D 1800	l: 1800	
Retainer Bar for Cross Beam length 2200 mm	PR-D 2200	l: 2200	
Retainer Bar for Cross Beam length 2700 mm	PR-D 2700	l: 2700	
Galvanized Grid - Storage Level (Base)		865 x 1230 x 30	1000 kg/m <sup>2</sup>
Corner guard			



Modular design, choose from:

- Upright Frames PR-S, galvanized
- Cross Beams PR-T, powder coated, can be fitted at intervals of 50 mm
- Retainer Bar PR-D, galvanized
- galvanized grid as storage level (base level only), mesh size 30 x 60 mm, fitted over the cross beams using 4 brackets, load capacity 1000 kg/m<sup>2</sup>
- corner guards (required when racking stands in an exposed area or in aisles/thoroughfares)
- Shelf Sumps RW and Suspended Sumps EHW





PR-Set No. 1 for max. 12 x 200 litre drums consists of the following components: 2 x Upright Frame PR-S 2000 2 x Cross Beam PR-T 2700-1 2 x Retainer Bar PR-D 2700 1 x Shelf Sump RW-GR 2700-1 2 x Corner Guard (accessory)



PR-Set No. 2 for max. 12 x 200 litre drums consists of the following components: 2 x Upright Frame PR-S 3000 4 x Cross Beam PR-T 2700-1 2 x Retainer Bar PR-D 2700


1 x Shelf Sump RW 2700-1

2 x Corner Guard (accessory)



PR Set No. 3 for max. 4 x 1000 litre IBC consists of the following components: 2 x Upright Frame PR-S 3000 4 x Cross Beam PR-T 2700-2 2 x Retainer Bar PR-D 2700 1 x Shelf Sump RW 2700-3 2 x Corner Guard (accessory)

## **SHELF SUMPS TYPE RW**



Shelf Sump RW-2700-1



Shelf Sump RW-GR 2700-3



Shelf Sump RW-GR 2700-1




Shelf Sump RW 2200-2

Shelf Sump RW-2200-1



Shelf sump RW 1800



Without grid	With grid	For Cross Beam length in mm	<b>Dimensions</b> in mm (l x d x h)	Retention capacity in l	Weight painted in kg without/with grid	<b>Weight</b> galv. in kg without/with grid
RW 1800	RW-GR 1800	1800	1750 x 1300 x 250	331	80/134	86/141
RW 2200-1	RW-GR 2200-1	2200	2150 x 1300 x 225	338	91/163	98/172
RW 2200-2	RW-GR 2200-2	2200	2150 x 1300 x 505	1115	136/207	147/218
RW 2700-1	RW-GR 2700-1	2700	2650 x 1300 x 210	352	106/190	114/200
RW 2700-2	RW-GR 2700-2	2700	2650 x 1300 x 300	674	123/207	133/218
RW 2700-3	RW-GR 2700-3	2700	2650 x 1300 x 435	1135	148/226	160/239
RW 3300-1	RW-GR 3300-1	3300	3250 x 1300 x 195	240	126/232	136/244
RW 3300-2	RW-GR 3300-2	3300	3250 x 1300 x 265	540	141/247	152/261
RW 3300-3	RW-GR 3300-3	3300	3250 x 1300 x 380	1150	166/265	179/280
	RW-GR 3600-3	3600	3550 x 1300 x 355	1162	/278	/294

Integrate Shelf Sumps into existing shelving systems – a cost-effective and efficient way of bringing them up to standard and ensuring they meet the legal requirements

construction made of 3 mm steel sheet

### Types available

### RW

- Shelf Sump without grid
- 100 mm ground leeway

### **RW-GR**

- Shelf Sump with galvanized grid (load capacity 1000 kg/m<sup>2</sup>)
- 100 mm ground leeway

### Individual construction on request

for pick up using a straddle stacker

Finish: RAL 2000 RAL 3000 RAL 5012 RAL 6011 RAL 7005

109

## SHELF SUMP WITH POLYETHYLENE INLAY TYPE RW PE



Shelf Sump RW-GR 2700-1 PE



Shelf Sump RW 2700-3 PE

Without grid	With grid	For Cross Beam length in mm	<b>Dimensions</b> in mm (I x d x h)	Retention capacity in l	Weight painted in kg without/with grid	Weight galv. in kg without/with grid
RW 1800 PE	RW-GR 1800 PE	1800	1765 x 1315 x 255	298	102/159	108/165
RW 2200-1 PE	RW-GR 2200-1 PE	2200	2165 x 1315 x 230	240	116/177	123/184
RW 2200-2 PE	RW-GR 2200-2 PE	2200	2165 x 1315 x 510	1063	167/228	177/238
RW 2700-1 PE	RW-GR 2700-1 PE	2700	2665 x 1315 x 210	309	134/217	142/225
RW 2700-2 PE	RW-GR 2700-2 PE	2700	2665 x 1315 x 305	623	154/238	164/247
RW 2700-3 PE	RW-GR 2700-3 PE	2700	2665 x 1315 x 440	1077	181/260	194/271
RW 3300-1 PE	RW-GR 3300-1 PE	3300	3265 x 1315 x 195	320	159/272	169/281
RW 3300-2 PE	RW-GR 3300-2 PE	3300	3265 x 1315 x 270	617	177/289	188/299
RW 3300-3 PE	RW-GR 3300-3 PE	3300	3265 x 1315 x 385	1298	205/310	218/323

## **SUSPENDED SUMPS TYPE EHW**



Suspended Sump EHW 1800

	For Cross Beam length in mm	<b>Dimensions</b> in mm (I x d x h)	Retention capacity in l	<b>Weight</b> painted/galv. in kg
EHW 1800	1800	1750 x 1250/915 x 160	259	105 / 111
EHW 2200	2200	2150 x 1250/915 x 140	288	125 / 132
EHW 2700	2700	2650 x 1250/915 x 130	322	151 / 159
EHW 3300	3300	3250 x 1250/915 x 110	342	186 / 195
EHW 3600	3600	3550 x 1250/915 x 115	389	197 / 207

For the storage of aggressive substances. Integrate shelf sumps into existing shelving systems – a cost-effective and efficient way of bringing them up to standard and ensuring they meet the legal requirements

- construction made of 3 mm steel sheet
- polyethylene inlay
- galvanized fixing frame

### Types available

### **RW PE**


- Shelf Sump without grid
- 100 mm ground leeway

### **RW-GR PE**

- Shelf Sump with galvanized grid (load capacity 1000 kg/m<sup>2</sup>)
- 100 mm ground leeway

### Individual construction on request

for pick up using a straddle stacker



Integrate suspended sumps into existing shelving systems – a cost-effective and efficient way of bringing them up to standard and ensuring they meet the legal


- construction made of 3 mm steel sheet
- galvanized grid

requirements

(load capacity 1000 kg/m<sup>2</sup>)



Suspended Sump EHW 2700



Finish:	RAL 2000	RAL 3000	RAL 5012	RAL 6011	RAL 7005	hot-dip galvanized

## **FILLING POINTS**





		Max. no. of 60 litre drums	<b>Dimensions</b> in mm (I x w x h)	Retention capacity in l	<b>Load capacity</b> in kg	<b>Weight</b> in kg painted/galv.
Sump Tray	AW 60-1		800 x 500 x 290	73		28 / 32
Grid	GR 60-1		780 x 420 x 30			/6
Shelf	AG 60-1	1	515 x 515 x 555		65	/ 9
Sump Tray	AW 60-2		900 x 800 x 220	82		34/38
Grid	GR 60-2		820 x 780 x 30			/ 12
Shelf	AG 60-2	2	915 x 515 x 555		130	/ 10
Sump Tray	AW 60-3		1300 x 800 x 205	103		42 / 48
Grid	GR 60-3		1220 x 780 x 30			/ 18
Shelf	AG 60-3	3	1315 x 515 x 555		200	/ 13
Canister Stand	AB		100 x 510 x 150			/ 2
Drum Support	FA 60-A	1	270 x 510 x 60			/ 2
<b>Clip-on Rotating Support</b>	RA 60-A	1	270 x 510 x 80			/ 4

Finish:

### Horizontal storage and filling. For max. 9 x 60 litre drums/canisters or 60 litre drums/canisters in combination with small cans

Modular design, choose from:

- Sump Tray AW 60 made of 3 mm steel sheet, 100 mm ground leeway
- Grid GR, galvanized (load capacity 1000 kg/m<sup>2</sup>)
- Shelves AG, galvanized, in kit form, can be stacked max. 3 high
- Canister Stand AB (2 pieces per canister), galvanized, movable
- Drum Support FA 60-A for 1 x 60 litre drum, galvanized
- Clip-on Rotating Support RA 60-A, galvanized, for rotating 60 litre drums



AW 60-2 + 2xAG 60-2 + 4xFA 60-A



Tilting Canister Stand KAH 60 with Sump Tray AW 60-2/M



hazardous to aquatic environment, GHS categories 1 - 4

RAL 2000 RAL 3000 RAL 5012 RAL 6011 RAL 7005 galvanized

## SHELF UNITS FOR DRUMS AND SMALL CANS TYPE FRE





### Horizontal storage and filling. For max. 4 x 200 litre drums or in combination with 60 litre drums and/or canisters and small cans

Modular design, choose from:

- Drum Shelf FRE/M for 60 or 200 litres drums, hot-dip galvanized, with fork pockets, construction screwed together, can be stacked max. 2 high, kit form
- Can Shelf FRE-G/M for canisters and/or cans, hot-dip galvanized, with grid and fork pockets, can be stacked max. 2 high, kit form
- Can Stand GS
- Clip-on Rotating Support RA for rotating 60 or 200 litre drums
- Sump Tray from series 2000, 1200 x 800 mm and 1200 x 1200 mm, with/without grid (please refer to page 80/81)

Alternatively, choose any other sump tray from our range that measures 1200 x 800 mm or 1200 x 1200 mm e.g. Spline Sumps (please refer to page 88)

### Combine these versatile modular units and plan your storage area to meet your needs.



Spline Sump PW

		Max. no. of drums no. x litre	<b>Dimensions</b> in mm (I x w x h)	Transport dimensions in mm (l x w x h)	<b>Load capacity</b> in kg	<b>Weight</b> in kg galv.
Drum Shelf	FRE-1/M	1 x 200	910 x 790 x 780	785 x 780 x 200	500	25
Can Shelf	FRE-G1/M		910 x 790 x 780	785 x 780 x 200	500	35
Sump Tray from	Series 2000		800 x 1200 x 360			
Drum Shelf	FRE-2/M	2 x 200	1310 x 800 x 780	1180 x 785 x 200	500	30
Drum Shelf	FRE-3/M	3x 60	1310 x 800 x 780	1180 x 785 x 200	500	33
Can Shelf	FRE-G2/M		1310 x 800 x 780	1185 x 785 x 200	500	42
Sump Tray from	Series 2000		1200 x 1200 x 285			
Can Stand	GS		400 x 300 x 350		10	5
<b>Rotating Support</b>	RA 60		295 x 490 x 60			4
<b>Rotating Support</b>	RA 200		320 x 720 x 60			7



every unit tested for leakage flammable liquids, GHS categories 1 - 3 hazardous to aquatic environment, GHS categories 1 - 4

Finish:

## FILLING STATION TYPE FAS



#### FAS-4 + 2xFP-2 + KH

	Max. no. of 200 litre drums	<b>Dimensions</b> in mm (I x w x h)	Retention capacity in l	<b>Load capacity</b> in kg	<b>Weight</b> in kg
FAS-2	2	1300 x 1550 x 735	255	760	100
FAS-4	4	1300 x 2900 x 735	355	1520	169
FP-2	2	1280 x 750 x 250			22
КН		375 x 485 x 460			5

### Horizontal storage and filling; for max. 4 x 200 litre drums

- sump tray with supporting feet and carrying beams for drum pallets
- plug-in modular assembly system
- space-saving, economical transport

### Accessories

- Can Rest KH, galvanized
- Drum Pallet FP-2, galvanized



Finish:	RAL 2000	RAL 3000	RAL 5012	RAL 6011	RAL 7005

### **DRUM SHELVES TYPE FR**





FRA-2 + FR-2



Retention Dimensions Weight in kg Max. no. of drums Load capacity capacity in l in mm (l x w x h) painted/galv. no x litre in kg Sump Tray FRA-1 265 1200 x 800 x 415 56/62 Grid **GR-FRA-1 Drum Shelf** FR-1 1 x 200 980 x 580 x 850 200 -- / 38 Sump Tray FRA-2 308 1200 x 1200 x 335 65/72 Grid GR-FRA-2 **Drum Shelf** FR-2 2 x 200 1380 x 580 x 850 400 -- / 45 **Can Shelf** FRG 1380 x 580 x 850 Sump Tray FRA-3 308 1200 x 1200 x 335 65/72 Grid **GR-FRA-3 Drum Shelf** FR-3 3 x 60 1380 x 580 x 850 400 -- / 48 **Can Shelf** FRG 1380 x 580 x 850

RA

### Horizontal storage and filling; for max. 6 x 200 litre drums or 200 litre drums in combination with 60 litre drums

Modular design, choose from:

- Sump Tray FRA made of 3 mm steel sheet, 100 mm ground leeway, painted or hot-dip galvanized finish
- Grid GR-FR, galvanized, for Sump Tray type FRA
- Drum Shelves FR for 60/200 litre drums, galvanized, can be stacked max. 3 high, stacking corners with crane eyes
- Can Shelf for small cans FRG with galvanized grid for small cans, hot-dip galvanized, can be stacked max. 3 high, stacking corners with crane eyes
- Can Stand GS
- Clip-on Rotating Support RA for rotating 60/200 litre drums



every unit tested for leakage
 flammable liquids, GHS categories 1 - 3

hazardous to aquatic environment, GHS categories 1 - 4

Finish:	RAL 2000	RAL 3000	RAL 5012	RAL 6011	RAL 7005	hot-dip galvanized

## SUMP TRAY FOR SKIPS TYPE CW



### For use with skips filled with waste contaminated with emulsions, cooling lubricants, oils etc. Can be used indoors or under cover.

- for skips compliant with DIN 30720 up to 10 m<sup>3</sup>
- sturdy steel construction
- covered tray to avoid further contamination of any liquid
- 4 suction openings, protected by a removable sieve; fill level can be seen through the openings so they also function as a level indicator
- 5° inclined surface area
- crane eyes for use with crane
- easy to clean

### Individual construction on request e.g.

- for roll-on/roll-off containers compliant with standard DIN 30722
- other dimensions





CW 3





Suction opening and level indicator

	<b>Dimensions</b> in mm (I x w x h)	Retention capacity in l	<b>Surface load</b> in kg	<b>Weight</b> in kg
CW 1	2300 x 2030 x 560	1010	20000	562
CW 2	2800 x 2030 x 560	1232	20000	709
CW 3	3300 x 2030 x 560	1452	20000	810



| every unit tested for leakage | flammable liquids, GHS categories 1 - 3 | hazardous to aquatic environment, GHS categories 1 - 4

fidzaruous to aquatic environment, uns categories 1 - 4

## **GROUND PROTECTION SPILL TRAYS BSW 21-24**



8 x BSW + 6 x AR + 1 x AE + 3 x KV + 10 x WV (Accessories: Drum Trolley type FP-V, Drum Shelves type FR)

## Ground protection spill trays for storage and filling; can be driven on


- max. surface load 5000 kg/m<sup>2</sup>
- max. wheel load 500 kg
- pallet and forklift truck accessible

#### Modular design, choose from:

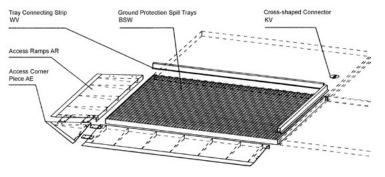
- Ground Protection Spill Trays BSW construction height 78 mm, with galvanized grid
- Access Ramps AR
- Access Corner Piece AE
- Cross-shaped Connector KV, galvanized
- Tray Connecting Strip WV, galvanized

	Ground Protection Spill Trays			Access Ramps			Access Corner Pieces	Cross-shaped Connectors	Tray	Connecting St	trips	
	BSW 21	BSW 22	BSW 23	<b>BSW 24</b>	AR 21	AR 22	AR 23	AE 24	KV 24	WV 21	WV 22	WV 23
Dimensions in mm (lxwxh)	1350x1350x78	1900x1350x78	2850x1350x78	2850x1900x78	1350x500x78	1900x500x78	2850x500x78	500x500x78	Ø 120 height 16	1350x55x30	1900x55x30	2850x55x30
Retention capacity in I	135	190	185	400	-	-	-	-	-	-	-	-
Weight in kg	115	160	238	347	31	42	63	6	0,5	2	3	4

## **GROUND PROTECTION SPILL TRAYS BSW 121-126**



8 x BSW + 6 x AR + 1 x AE + 3 x KV + 10 x WV (Accessories: Drum Trolley FP-V, Drum Shelves FR)



## Ground protection spill trays for storage and filling; can be driven on

similar to BSW 21-24 but a different height. Construction height: 123 mm (BSW 121 - 126)

### Accessories

- metal skirting to connect to the wall, galvanized
- for more accessories please refer to page 105



- every unit tested for leakage
- flammable liquids, GHS categories 1 3
   hazardous to aquatic environment, GHS categories 1 4
- nazaruous to aquatic environment, GHS categories 1 4

	Ti	ray Conne	Cross-shaped Connector		
	WV 121	WV 122	WV 123	WV 124	KV 24
Length mm	500	1000	2000	2500	Ø 120 H 16

BSW 121         BSW 122         BSW 123         BSW 124         BSW 125         BSW 126         AR 121         AR 122         AR 123         AR 124         AE 124           Dimensions in mm (kwm)         50x0x0x123         100x0x0x123         100x0x0x123         200x10x0x123         250x0x0x123         50x012x023         100x112x023         200x112x023         250x112x023         250x112x023         1120x112x023         250x112x023         1120x112x023         250x112x023         1120x112x023         250x112x023         250x112x023         1120x112x023         250x112x0123         120x112x023         250x112x023         120x112x023         250x112x023         120x112x023         250x112x023         120x112x023         250x112x0123         120x112x023         250x112x0123         120x112x023         250x112x0123         120x112x023         250x112x0123         120x112x0123         120x112x0		Ground Protection Spill Trays				Access Ramps			Access Corner Piece			
Retention capacity in I         29         59         119         238         148         297         -		BSW 121	BSW 122	BSW 123	BSW 124	BSW 125	BSW 126	AR 121	AR 122	AR 123	AR 124	AE 124
	Dimensions in mm (lxwxh)	500x500x123	1000x500x123	1000x1000x123	2000x1000x123	2500x500x123	2500x1000x123	500x1120x123	1000x1120x123	2000x1120x123	2500x1120x123	1120x1120x123
Weight in kg 25 46 80 155 111 187 26 50 97 120 23	Retention capacity in I	29	59	119	238	148	297	-	-	-	-	-
	Weight in kg	25	46	80	155	111	187	26	50	97	120	23



On request:

stainless steel

## **GROUND PROTECTION SPILL TRAY FOR USE UNDER MACHINES BSW**



## For use under machines, bespoke design, according to the customer's specification


Modular design, choose from:

- Ground Protection Spill Trays with galvanized grid
- Access Ramps AR
- Access Corner Pieces AE
  - Cross-shaped Connector KV, galvanized
  - Tray Connecting Strip WV, galvanized



- flammable liquids, GHS categories 1 3
- hazardous to aquatic environment, GHS categories 1 4

## **GROUND PROTECTION FLOOR ELEMENTS**



Ground protection floor elements with a recess for a column and with a threshold ramp



Ground protection floor elements made of stainless steel



Folded threshold, can be driven on

Drain channel with grate

German legislation (VAwS and WHG) stipulates that facilities that handle waterpolluting substances i.e. loading or unloading operations etc. must be equipped with adequate containment protection. Ground Protection Floor Elements fulfil these requirements and also help prevent mechanical damage to the floor.

- bespoke design to suit the location
- short lead times mean short downtimes
- steel or stainless steel elements
- various material strengths
- steel plates are welded together on site and fixed to the ground using dowels
- layed and fitted to a firm, level surface
- non-slip surface that can be walked on
- adequate load capacity for pallet trucks; suitably designed, floor elements can also be driven on by a truck or forklift

### Accessories

- threshold ramps
- folded or curved thresholds that can be driven ondrain channel with grate
- a layer of impact sound insulation material or thermal insulation material between the Ground Protection Floor Elements and the original floor surface
- metal skirting to connect to the wall
- emergency showers, exhaust systems
- grid gratings

## **DIESEL FILLING POINT TYPE TAW**



TAW with a crash guard



### Private filling point for diesel and biodiesel for indoor use or under cover

- sturdy steel construction
- non-slip surface that can be walked on
- must be anchored to solid ground
- thresholds on 3 sides, can be driven on

#### Accessories

- crash guard
- metal skirting to connect to the wall

### Individual construction on request

- size according to customer specification
- as many thresholds as required
- spray painted your choice of colour from the RAL colour code chart
  - stainless steel



TAW with a crash guard



TAW with a crash guard

	<b>Dimensions</b> in mm (I x w x h)	Retention capacity in l	<b>Weight</b> approx. in kg
TAW 1	4000 x 2000 x 50	303	412
TAW 2	5000 x 2500 x 50	490	631
TAW 3	6000 x 3000 x 50	723	884



every unit tested for leakage
 diesel fuel compliant with DIN EN 590 and DIN EN 14214
 flammable liquids, GHS category 3
 hazardous to aquatic environment, GHS category 2

RAL 7036

## **DIESEL FILLING POINT TYPE KPS**



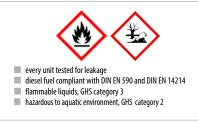
	<b>Dimensions</b> in mm (I x w x h)	Retention capacity in l	<b>Weight</b> approx. in kg
KPS 1	4000 x 2000 x 50	303	478
KPS 2	5000 x 2500 x 50	490	712
KPS 3	6000 x 3000 x 50	723	984

## **DIESEL FILLING POINT TYPE KPM**



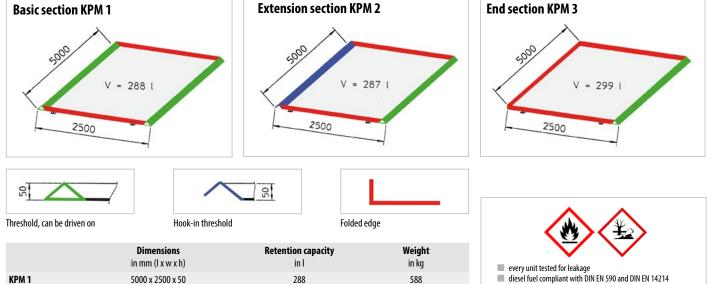
### Private filling point for diesel and biodiesel for indoor use or under cover

similar to TAW, but with a plug-in splash protection wall as a standard feature: galvanized steel sheet, 1000 mm high, must be assembled on site by customer



### Private filling point for diesel and biodiesel for indoor use or under cover

- sturdy steel construction
- modular construction, easy to extend
- mobile, easy to transport
- each element is easily hooked up to the next
- non-slip surface, can be walked on
- prepared for anchoring to the ground
- threshold(s), can be driven on



567

570

287

299

hazardous to aquatic environment, GHS category 2

KPM 2

KPM 3

Finish:

RAL 7036

5000 x 2500 x 50

5000 x 2500 x 50

diesel fuel compliant with DIN EN 590 and DIN EN 14214 flammable liquids, GHS category 3

## **GAS CYLINDER CONTAINER TYPE GFC-M**



GFC-M



### Outdoor storage of gas cylinders, kit form with assembly instructions

- sturdy frame construction according to "TRGS 510"
- hinged door that can be locked
- prepared for anchoring to the ground

### **Types available**

### **GFC-M**

without roof

### **GFC-M-DF**

- without roof
- double hinged doors that can be locked, particularly useful for handling gas cylinder pallets

### GFC-M/D

with roof

### GFC-M/D-DF

- with roof
- double hinged doors that can be locked, particularly useful for handling gas cylinder pallets

### Accessories

- fixture with safety chain for safe storage of gas cylinders Ø 230 mm in an upright position
- galvanized grid floor, particularly useful on uneven ground
- galvanized rack type GFG for gas cylinders up to 11 kg, can be stacked; kit form, saves space

#### GFC-M/D-DF





37

Fixture with safety chain

Size	<b>Dimensions</b> in mm (I x w x h) without/with roof	<b>Max. no. of</b> cylinders Ø 230 mm	Weight in kg type: GFC -M / -M/D / -M-DF / -M/D-DF
GFC-M0	1085 x 1085 x / 2170	16	/ 124 / /
GFC-M1	2100 x 1085 x 2070 / 2160	32	179 / 201 / 179 / 201
GFC-M2	2100 x 1500 x 2070 / 2160	48	194 / 222 / 194 / 222
GFC-M3	2400 x 1500 x 2070 / 2160	60	217 / 254 / 213 / 250
GFC-M4	3100 x 1500 x 2070 / 2160	78	242 / 285 / 247 / 290
GFC-M5	3100 x 2100 x 2070 / 2160	104	282 / 344 / 287 / 349



2x type GFG, stacked

Finish:

GFG

hot-dip galvanized

1300 x 1000 x 850

119

## **GAS CYLINDER CONTAINER TYPE GFC-E**





## Outdoor storage of gas cylinders, fully assembled, fork pockets for pick-up by forklift truck

- sturdy frame construction according to "TRGS 510" with roof and floor
- double hinged doors that can be locked

### **Types available**

### GFC-E/T

with stud plate floor (load capacity 1000 kg/m<sup>2</sup>)

### GFC-E/G

with grid floor (load capacity 1000 kg/m<sup>2</sup>)

### Accessories

- fixture with safety chain; for safe storage of gas cylinders Ø 230 mm, in an upright position, with safety chain
- galvanized rack type GFG for the storage of gas cylinders up to 11 kg, can be stacked (2 high), kit form, saves space
- access ramps
- dividing wall

GFC-E/G (with dividing wall)



Access ramp



Fixture with safety chain



GFC-E/G (with dividing wall)

37

	<b>Dimensions</b> in mm (l x w x h)	<b>Max. no. of</b> gas cylinders Ø 230 mm	Weight in kg GFC-E/T / GFC-E/G
GFC-E MO	1085 x 1140 x 2170	16	210 / 194
GFC-E M1	2115 x 1155 x 2260	32	365 / 336
GFC-E M2	2115 x 1570 x 2260	45	432 / 393
GFC-E M3	2535 x 1575 x 2260	60	484 / 438
GFC-E M4	3135 x 1570 x 2260	78	583 / 518
GFC-E M5	3135 x 2170 x 2260	104	777 / 688

GFG

Finish:

1300 x 1000 x 850

## **GAS CYLINDER CONTAINER TYPE GFC-B**



### Outdoor storage of gas cylinders, fully assembled, F90 fire-resistant walls and roof; **DIN 4102 compliant**

- sturdy frame construction according to "TRGS 510" with roof and floor
- wire mesh hinged door that can be locked
- stud plate floor
- prepared for anchoring to the ground

### Accessories

- fixture with safety chain; for safe storage of gas cylinders Ø 230 mm in an upright position
- galvanized rack type GFG for the storage of gas cylinders up to 11 kg, can be stacked (2 high); kit form, saves space
- fire-resistant dividing wall, F90

GFC-B M5



GEC-B M2

Dimensions (approx.) in mm (l x w x h)         Max. no. of gas cylinders Ø 230 mm         Weight (without dividing wall) (approx.) in kg           GFC-B M0         1185 x 1090 x 2205         9         330           GFC-B M1         2120 x 1175 x 2265         28         545           GFC-B M2         2125 x 1570 x 2265         35         640           GFC-B M3         2425 x 1570 x 2265         45         776	
GFC-B M1         2120 x 1175 x 2265         28         545           GFC-B M2         2125 x 1570 x 2265         35         640	
GFC-B M2         2125 x 1570 x 2265         35         640	
CEC D M2 2/25 x 1570 x 2/25 / 15 776	
<b>GFC-B M4</b> 3120 x 1570 x 2295 60 875	
<b>GFC-B M5</b> 3125 x 2175 x 2270 96 1150	
<b>GFG</b> 1300 x 1000 x 850 37	

<b>P</b> <sup>2</sup> · · · <b>J</b>	DU 2000	D41 2000			D41 7005	B41 0002	
Finish:	RAL 2000	RAL 3000	RAL 5012	RAL 6011	RAL 7005	RAL 9002	121

## **GAS CYLINDER CONTAINER TYPE GFC**



GFC + AR

	<b>Dimensions</b> in mm (I x w x h)	Max. no. of gas cylinders Ø 230 mm	<b>Weight</b> in kg
GFC-1	3060 x 1360 x 2290	48 single cylinders or 2 pallets with 12 cylinders or 1 pallet with 12 cylinders + 24 single cylinders	496
GFC-2	3060 x 1360 x 2290	48 single cylinders or 2 pallets with 12 cylinders or 1 pallet with 12 cylinders + 24 single cylinders	556

## **GAS CYLINDER DEPOTS TYPE GFD**



### Outdoor storage of gas cylinders according to "TRGS 510"

- sturdy frame construction
- roof and rear wall made of steel sheet
- double hinged doors that can be locked
- doors and side walls made of wire mesh
- galvanized grid floor
- foot plates for anchoring to the ground
- fixture with safety chain

### **Types available**

### GFC-1

with grid floor (load capacity 1000 kg/m<sup>2</sup>)

### GFC-2

with stud plate floor 1000 kg/m<sup>2)</sup>

### Accessories

Access Ramp type AR

### Indoor and outdoor storage of gas cylinders according to "TRGS 510"

- with rear wall, floor and intermediate level
- kit form easy to assemble

### **Types available**

### GFD-G

- galvanized steel sheet
- closed construction
- with lock

### **GFD-L**

- galvanized steel sheet
- natural air circulation, i.e. punched holes in the door and side walls
- with lock

### GFD-R

- mobile, drive to wherever required
- with 2 handle bars and 2 wheels
- door and walls made of wire mesh
- door can be locked using a padlock (not part of the scope of supply)

	<b>Dimensions</b> in mm (l x w x h)	No. of doors / design	Max. no. of 11 kg gas cylinders	Weight in kg painted / galvanized
GFD-G 1	840 x 690 x 1475	1 / closed	10	/ 91
GFD-G 2	1680 x 690 x 1475	2 / closed	20	/ 182
GFD-L 1	840 x 690 x 1475	1 / punched holes	10	/ 75
GFD-L 2	1680 x 690 x 1475	2 / punched holes	20	/ 150
GFD-R 2	575 x 500 x 1580	1 / wire mesh	2	48/52
GFD-R 4	915 x 500 x 1580	1 / wire mesh	4	62/66

Finish:

**RAL 3000** 

012

RAL 6011

## **GAS CYLINDER WALL BRACKETS TYPE GWH**



	Max. no.	For gas cylinder Ø (mm)	Dimensions	Weight
	of cylinders	(IIIII)	in mm (l x w x h)	in kg
GWH 140-I	1	140	200 x 90 x 50	1
GWH 140-II	2	140	420 x 90 x 50	2
GWH 140-III	3	140	640 x 90 x 50	3
GWH 230-I	1	230	290 x 135 x 50	1
GWH 230-II	2	230	600 x 135 x 50	2
GWH 230-III	3	230	910 x 135 x 50	4
GWH 320-I	1	320	380 x 180 x 50	2
GWH 320-II	2	320	780 x 180 x 50	3
GWH 320-III	3	320	1180 x 180 x 50	5

## **DRAINING UNIT FOR DRUMS TYPE MR**



# Interstors Differsions <thDiffersions</th> <thDiffersions</th>

## **GREEN-LINE** SAFETY CABINET TYPE SIW



### sturdy steel sheet cons

- sturdy steel sheet construction, hot-dip galvanized
   with safety chain
- pre-drilled holes for wall mounting

Safe storage of 1, 2 or 3 gas cylinders

single, double or triple bracket to hold cylinders of Ø 140, 230 or 320 mm



GWH 230-III

# For draining 60 and 200 litre steel bunghole drums

- sump tray made of 3 mm steel sheet
- galvanized handle swing to upturn the drum
- fixture to fit 60/200 litre steel drums
- manual operation max. 30 kg
- galvanized plug-in drip tray incl. 3/4" drain cook

### Accessory

drum opener made of stainless steel for 3/4" and 2" bung covers



- every unit tested for leakage
- flammable liquids, GHS categories 1 3
   hazardous to aquatic environment, GHS categories 1 4
- nazardous to aquatic environment, GHS categories 1 -

### Safe storage of canisters and small cans

sturdy steel construction, GS-mark


doors powder coated

- reinforced hinged doors with bascule lock (3 rods) bascule lock and safety lock cylinder
- cabinet body powder coated (inside and out) RAL 7035
  - RAL 5010
- removable spill trays, galvanized, 70 mm high, can be fitted at 30 mm intervals

every unit tested for leakage
liquids with a flashpoint > 55° C
hazardous to aquatic environment, GHS categories 1 - 4

	Dimensions in mm (w x d x h)	Retention capacity in l	Weight in kg
SIW 1005	1000 x 500 x 900	2 x 20	85
SIW 2005	1000 x 500 x 1800	4 x 20	123

# **STORAGE CONTAINERS FOR HAZARDOUS MATERIALS**



## SHELF CONTAINERS TYPE CEN



2 storage levels, access from one side



### Safe storage of flammable and environmentally hazardous substances – regulation compliant, for indoor and outdoor use

- sturdy steel frame construction with a sump tray and galvanized grids
- sump tray: material strength 5 mm
- ground leeway 100 mm
- natural ventilation
- with double wing doors or sliding doors
- guide track for the sliding doors (also serves as crash guard for the sump) standard feature for containers with 3 storage levels, otherwise an optional extra
- prepared for anchoring to the ground
- with crane lifting eyes to facilitate loading/ unloading and securing loads

### **Types** available

please refer to page 127

### Accessories

- earthing / potential equalisation
- electrically operated rolling gate
- lighting (explosion proof lighting also available)
- fire extinguishing systems as specified
- Drum Supports FA, galvanized (please refer to page 105)
- Can Shelves GR, galvanized (please refer to page 105)
- PE inlays for sump trays
- stainless steel sump trays

2 storage levels, access from two sides



Shelf Containers are also available in other sizes and a variety of **RAL colours. Individual project** engineering on request. Please contact us - we'll be glad to help.



3 storage levels, access from two sides

Finish:	RAL 2000	RAL 3000	RAL 5012	RAL 6011	RAL 7005	RAL 9002

<u>Shelf Containers</u> 2 storage levels access from one side									
	CEN 29-2	CEN 29-2 IBC	CEN 33-2 IBC	CEN 36-2	CEN 59-2	CEN 59-2 IBC	CEN 65-2 IBC	CEN 75-2	CEN 81-2
Storage capacity EP / CP3 / IBC *	6/4/-	-/-/4	-/-/6	8/-/-	12/8/-	-/-/8	-/-/12	16/8/-	16/12/-
Ext. dimensions (WxDxH)	3175 x 1500	3175 x 1500	3510 x 1500	3910 x 1500	6245 x 1550	6245 x 1550	7100 x 1550	7800 x 1550	8400 x 1550
apx. in mm	2980	3465	3485	3190	2980	3465	3395	3150	3150
Int. dimensions (wxdxh) apx. in mm	2970 x 1270 1250	2970 x 1270 1400	3300 x 1270 1400	3600 x 1270 1250	2920 x 1270 1250	2920 x 1270 1400	3250 x 1270 1400	3550 x 1270 1250	3850 x 1270 1250
Retention capacity in I	484	1187	1000	480	640	2000	1380	1500	1600
Type of doors	double wing doors	double wing doors	double wing doors	double wing doors	sliding doors	sliding doors	sliding doors	sliding doors	sliding doors
Shelf Containers 3 storage levels access from one side two-part construction to facilitate transportation									
	CEN 29-3	CEN 29-3 IBC	CEN 33-3 IBC	CEN 36-3	CEN 59-3	CEN 59-3 IBC	CEN 65-3 IBC	CEN 75-3	CEN 81-3
Storage capacity EP / CP3 / IBC *	9/6/-	-/-/6	-/-/9	12/-/-	18/12/-	-/-/12	-/-/18	24/12/-	24/18/-
Ext. dimensions (WxDxH)	3275 x 1500	3275 x 1500	3610 x 1500	3910 x 1500	6345 x 1550	6345 x 1550	7200 x 1550	7800 x 1550	8400 x 1550
apx. in mm Int. dimensions (wxdxh)	4415 2970 x 1270	4965 2970 x 1270	4985 3300 x 1270	4550 3600 x 1270	4415 2920 x 1270	4965 2920 x 1270	4950 3250 x 1270	4550 3550 x 1270	4550 3850 x 1270
apx. in mm	1250	1400	1400	1250	1250	1400	1400	1250	1250
Retention capacity in l	480	1000	1000	480	960	2000	1800	1500	1600
Type of doors	double wing doors	double wing doors	double wing doors	double wing doors	sliding doors	sliding doors	sliding doors	sliding doors	sliding doors
<u>Shelf Containers</u> 2 storage levels access from two sides									
Storage capacity	CEN 29-2b	CEN 29-2b IBC	CEN 33-2b IBC	CEN 36-2b	CEN 59-2b	CEN 59-2b IBC	CEN 65-2b IBC	CEN 75-2b	CEN 81-2b
EP / CP3 / IBC *	12/8/-	- / -/ 8	- / -/ 12	16/-/-	24 / 16 / -	- / -/ 16	- / -/ 24	32 / 16 / -	32 / 24 / -
Ext. dimensions (WxDxH)	3275 x 2950	3275 x 2950	3610 x 2950	4010 x 2950	6345 x 2950	6345 x 2950	7200 x 2950	7800 x 2950	8400 x 2950
apx. in mm Int. dimensions (wxdxh)	2980 2970 x 1290 (2x)	3465 2970 x 1290 (2x)	3485 3300 x 1290 (2x)	3190 3600 x 1290 (2x)	3070 2920 x 1290 (2x)	3370 2920 x 1290 (2x)	3395 3250 x 1290 (2x)	3150 3550 x 1290 (2x)	3150 3850 x 1290 (2x)
apx. in mm	1250 (28)	1400	1400	1250	1250	1400	1400	1250 (22)	1250
Retention capacity in I	640	2000	2000	960	2000	2000	2760	3000	3200
Type of doors (both sides)	double wing doors	double wing doors	double wing doors	double wing doors	sliding doors	sliding doors	sliding doors	sliding doors	sliding doors
Shelf Containers 3 storage levels access from two sides two-part construction to facilitate transportation									
64	CEN 29-3b	CEN 29-3b IBC	CEN 33-3b IBC	CEN 36-3b	CEN 59-3b	CEN 59-3b IBC	CEN 65-3b IBC	CEN 75-3b	CEN 81-3b
Storage capacity EP / CP3 / IBC *	18/12/-	-/-/12	-/-/18	24 / - / -	36/24/-	-/-/24	-/-/36	48 / 24 / -	48 / 36 / -
Ext. dimensions (WxDxH)	3275 x 2950	3275 x 2950	3610 x 2950	3910 x 2950	6345 x 2950	6345 x 2950	7200 x 2950	7800 x 2950	8400 x 2950
apx. in mm	4415	4965	4985	4540 2600 x 1200 (2x)	4415 2920 x 1290 (2x)	5000	4950	4550 2550 x 1200 (2x)	4550 2850 x 1200(2x)
Int. dimensions (wxdxh) apx. in mm	2970 x 1290 (2x) 1250	2970 x 1290 (2x) 1400	3300 x 1290 (2x) 1400	3600 x 1290 (2x) 1250	2920 x 1290 (2x) 1250	) 2920 x 1290 (2x) 1400	3250 x 1290 (2x) 1400	3550 x 1290 (2x) 1250	3850 x 1290(2x) 1250
Retention capacity in I	960	2000	2000	960	1920	4000	3600	3000	3200
Type of doors (both sides)	double wing doors	double wing doors	double wing doors	double wing doors	sliding doors	sliding doors	sliding doors	sliding doors	sliding doors

## **DEPOT CONTAINERS TYPE CEH**





Depot Containers are also available in other sizes and a variety of RAL colours. Individual project engineering on request.

Please contact us - we'll be glad to help.

### Insulated storage container - safe, compliant, temperature controlled storage of flammable materials and materials that pose a threat to the environment. For use indoors or outdoors.

- sturdy steel frame construction with a sump tray and galvanized grids
- sump tray: material strength 5 mm
- ground leeway 100 mm
- various types of insulation (e.g. non combustible fire classification A1, DIN 13501-1 compliant)
- with double wing doors or sliding doors
- guide track for the sliding doors (also serves as crash guard for the sump)
- prepared for anchoring to the ground
- with crane lifting eyes to facilitate loading/ unloading and securing loads

### Accessories

- natural or technical ventilation
- earthing / potential equalisation
- heating/air conditioning/air circulation fan to improve warm air distribution (explosion proof systems also available)
- electrically operated roll up door
- lighting (explosion proof lighting also available)
- fire extinguishing systems as specified
- Drum Supports FA, Can Shelves GR galvanized (please refer to page 105)
- PE inlays for sump trays
- stainless steel sump trays
- Note: Heating Chambers - please refer to page 133



every unit tested for leakage
 flammable liquids, GHS categories 1 - 3
 hazardous to aquatic environment, GHS categories 1 - 4

	CEH 29-2	CEH 29-2 IBC	CEH 36-2	CEH 38-2	CEH 59-2	CEH 59-2 IBC	CEH 75-2	CEH 81-2
Storage level	2	2	2	2	2	2	2	2
Storage capacity *								
EP / CP3 / IBC **	6/4/-	-/-/4	-/-/6	8 / - / -	12/8/-	-/-/8	-/-/12	16 / 12 / -
Ext. dimensions *** (WxDxH)	3220 x 1500	3220 x 1500	3850 x 1500	4150 x 1500	6440 x 1550	6440 x 1550	7800 x 1550	8400 x 1550
apx. in mm	3030	3510	3550	3140	3030	3510	3490	3190
Int. dimensions (wxdxh)	2970 x 1290	2970 x 1290	3500 x 1290	3800 x 1290	2920 x 1270	2920 x 1270	3550 x 1290	3850 x 1290
apx. in mm	1250	1400	1400	1250	1250	1400	1400	1250
Retention capacity in l	484	1187	1000	480	640	2000	1500	1600
Type of doors	double wing doors	double wing doors	double wing doors	double wing doors	sliding doors	sliding doors	sliding doors	sliding doors

\* storage capacity can vary, depending on the type heating system chosen

\*\* EP = Euro pallet CP3 = chemical pallet IBC = Intermediate Bulk Container

\*\*\* External dimensions and internal shelf widths vary, depending on the type of insulating material used (thickness) and type of heating system chosen

Finish:	RAL 2000	RAL 3000	RAL 5012	RAL 6011	RAL 7005	RAL 9002	12

## **DEPOT CONTAINERS TYPE CR / CRN / CRH**











### Walk-in container, for indoor or outdoor use; storage space or a workplace for dispensing/ decanting; also pallet truck accessible

- sturdy steel frame construction with a sump tray and galvanized grids
- double wing doors or sliding doors
- double wing doors with emergency panic lock
- sump tray: material strength 5 mm
- retention capacity calculated to comply with legal requirements
- with crane lifting eyes to facilitate loading/ unloading and securing loads

### Types available

### CR

as described above

### CRN

natural ventilation

### CRH

insulated

### Accessories

- with natural or technical ventilation
- heating/air conditioning/air circulation fan to improve warm air distribution (explosion proof systems also available)
- shelving systems / pallet racking
- local exhaust ventilation (workplace fume/dust extraction)
- emergency shower / emergency cabinet
- gas detector
  - earthing / potential equalisation
- windows
- PE inlays for sump trays
- stainless steel sump trays



- every unit tested for leakage
   flammable liquids, GHS categories 1 3
- hazardous to aquatic environment, GHS categories 1 4

## FIREPROOF CONTAINERS TYPE CB





### Safe storage and handling of flammable or poisonous materials, for indoor and outdoor use

- fire resistant from inside and outside, class REI 90 DIN 13501-2 compliant
- sturdy steel frame construction with a sump tray and galvanized grids
- sump tray: material strength 5 mm
- self-closing vents
- mechanical, self-closing T90 wing doors
- with crane lifting eyes to facilitate loading/ unloading and securing loads
- prepared for anchoring to the ground
- potential equalisation
- fan for Ex Zone 2

### Accessories (please refer to page130)



every unit tested for leakage
 flammable liquids, GHS categories 1 - 3

RAL 7005

hazardous to aquatic environment, GHS categories 1 - 3

## FIREPROOF CONTAINERS TYPE CB





CB 200

CB 500-IBC



CB 1000

Fireproof Containers are also available in other sizes and a variety of RAL colours. Individual project engineering on request.

Please contact us - we'll be glad to help.

### Accessories

- doors fitted with magnetic door holder and automatic door closer activated in the event of a fire
- switch cabinet with control keys
- a variety of inlays for sump trays
- fireproof vents
- fire alarms/fire extinguishing systems
- connection for foam fire extinguishing systems
- fan for Ex Zone 1 incl. exhaust air monitoring function
- explosion proof heating/air conditioning
- explosion proof lighting systems, switches and sockets
- shelving systems / pallet racking
- visual and acoustic alarms
- gas detector
- local exhaust ventilation (workplace fume/dust extraction)

		a //
the man of		A 0 11
	1	1



RAL 9002

	CB 200	CB 300-IBC	CB 400	CB 500	CB 500-IBC	CB 1000	CB 1000-IBC
No. of storage levels	1	1	2	2	2	2	2
Storage capacity EP / CP3 / IBC *	2/1/-	3/2/2	4/2/-	6/4-	6 / 4/ 4	12/8/8	12/8/8
Ext. dimensions (WxDxH) apx. in mm (not including any additional compo- nents such as a switch cabinet)	2530 x 2000 x 2570	3280 x 2000 x 2750	2530 x 2000 x 3700	3600 x 2000x 3700	3600 x 2000 x 3950	6780 x 2000 x 3700	6780 x 2000x 3950
Int. dimensions (wxdxh) apx. in mm	1900 x 1350 x 1700	2650 x 1350 x 1700	1825 x 1250 x 1275	2900 x 1250 x 1240	2900 x 1250 x 1375	2900 x 1250 x 1240	2900 x 1250 x 1375
Retention capacity in I	370	1100	750	1100	1100	2200	2200
Type of doors	double hinged doors	double hinged doors	double hinged doors	double hinged doors	double hinged doors	2 x double hinged doors	2 x double hinged doors
* EP = Euro pallet CP3 = chemical pallet	IBC = Intermediate	e Bulk Container					

Finish:

|--|

## WALK-IN FIREPROOF CONTAINERS TYPE RCB



Walk-in, insulated container, for indoor or outdoor use; storage space or a workplace for dispensing/decanting. For flammable, oxidising or poisonous materials

- fire resistant from inside and outside, class REI 90 DIN 13501-2 compliant
- sturdy steel frame construction with a sump tray and galvanized grids
- sump tray: material strength 5 mm
- self-closing vents
- mechanical, self-closing T90 wing doors with panic lock on the long side (can also be fitted on the short side on request)
- crane lifting eyes to facilitate loading/unloading and securing loads
- prepared for anchoring to the ground
- potential equalisation
- fan for Ex Zone 2

### Accessories

- access ramp made of non-slip steel sheet
- fan for Ex Zone 1 incl. exhaust air monitoring function
- doors with magnetic door holder and automatic door closer activated in the event of a fire
- siren/lamp
- lighting
- Small Can Shelving, Drum Supports FA, galvanized



	RCB 5	RCB 10-L	RCB 15-L	RCB 20-L
Storage space apx. in m <sup>2</sup>	5	10	15	20
<b>Ext. dimensions (WxDxH)</b> apx. in mm (not including any additional components such as a switch cabinet)	2480 x 2800 x 2650	4500 x 2880 x 2650	6820 x 2880 x 2650	9000 x 2880 x 2650
Int. dimensions (wxdxh) apx. in mm	2260 x 2250 x 2140	4280 x 2250 x 2140	6600 x 2250 x 2140	8780 x 2250 x 2140
Retention capacity in l	530	1080	1700	2250
Door located on	-	long side	long side	long side



every unit tested for leakage
 flammable liquids, GHS categories 1 - 3
 hazardous to aquatic environment, GHS categories 1 - 4

RCB 5 with Small Can Shelving and lighting

## FIREPROOF CONTAINERS – INDIVIDUAL CONSTRUCTIONS











## HEATING CHAMBERS TYPE WK



### **Field of Application**

- heat substances, temperature range from frost free to 150° C
- melt materials
- "temper" material i.e. modify properties
- maintain a constant material temperature

### A Variety of Designs

- various heating systems (electric / steam / warm water / thermal fluid etc.)
- control systems: fault sensor, temperature display, time switch, systems that use lost heat
- approved sumps, made of various materials (steel, stainless steel, PE)
- special coating inside/outside
- suitable for: Euro or chemical pallets, IBCs, 60/200 litre drums, canisters and small cans

### **Salient Features**

- DIBt National Approval Z-38.5-103 (German Approval Authority)
- energy-efficient thanks to customized insulation
- highly effective -> low operating costs
- bespoke chamber dimensions (w/h/d)
- optimal, uniform warm air distribution warm air is blown into the chamber through the air ducts and baffle plates (across the entire width of the container)
- sturdy locking mechanisms, e.g. double wing door with cam lock
- Heating Chambers are easy to transport (non-stationary) and can be positioned to deliver maximum benefit to an existing manufacturing process
- "Our standard is made to measure"
   individual constructions according to customer requirements

### Heat treat substances in preparation for manufacturing processes; store temperature sensitive components

- maintain a constant storage temperature
- for indoor and outdoor use
- each unit is an individual construction energy efficiency and optimal operation guaranteed

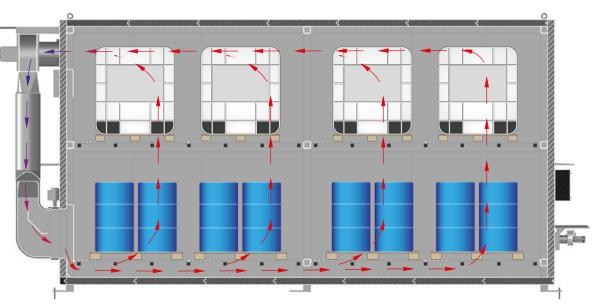
### Accessories

- temperature sensors for stored material
- lighting
- ventilation
- inspection window
- for Ex Zones
- control technology according to the customer's requirements



every unit tested for leakage
 flammable liquids, GHS categories 1 - 3
 hazardous to aquatic environment, GHS categories 1 - 4

## **HEATING CHAMBERS TYPE WK**



Ideal, uniform distribution of warm air - highly effective



## COLLECTION POINTS TRGS 520 COMPLIANT (German legislation, Technical Rules for Hazardous Substances)





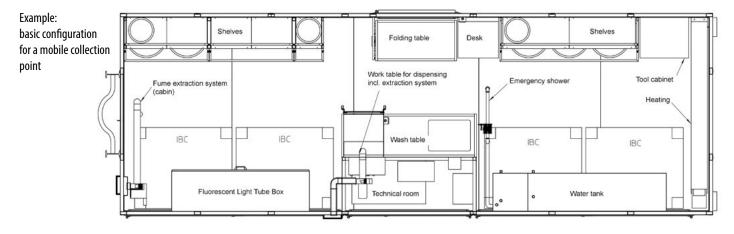


## Collection of hazardous materials produced by households, TRGS 520 compliant.

- mobile or stationary unit
- size of reception area and workspace can be varied
- can be infinitely extended
- equipped according to the given requirement
- insulated reception area; workspace not insulated
- exterior fireproof walls (90 minutes) where safety clearance is not given
- retention capacity according to the relevant legal requirement and stipulations for the location in question

# Complete solutions from one source

- cost-effective planning
- negotiations with authorities/approvals
- supply and assembly



## COLLECTION POINTS TRGS 520 COMPLIANT (German legislation, Technical Rules for Hazardous Substances)





### Accessories

- office integrated into workspace
- window(s) with shutters
- mobile reception desk
- extraction systems for workspace
- emergency eye wash and shower equipment
- shelving systems
- pallet racking
- explosion proof heating
- explosion proof air conditioning
- explosion proof electrical equipment, including lighting, switches, sockets, etc.
- emergency cabinet
- wash basin
- safety cabinet
- reception area covered by a roof





Explosion proof electric heating



every unit tested for leakage
 flammable liquids, GHS categories 1 - 3
 hazardous to aquatic environment, GHS categories 1 - 4

## HAZARDOUS MATERIALS STORAGE FACILITIES









Safe storage of materials that pose a threat to the environment (e.g. flammable or poisonous materials, oxidising agents, acids, alkalis etc.) - in compliance with the relevant legislation

- mobile, can be extended
- covered area for loading and unloading
- insulated to protect from frost
- with fire compartments
- integrated decanting/transfer workspace
- trapezoidal roofing sheets, translucent roof panels etc.
- wide range of fire fighting water containment systems
- storage areas for skips
- various types of sump tray available:
  - steel / stainless steel
  - PE inlays
  - coatings
- steel or concrete construction depending on the conditions on site and monies available

### Accessories

- gangways with sealed floor
- integrated doors close the gangways
- heating / air conditioning lighting for gangways
- (explosion proof systems available) fire extinguishing systems according to
- the given specification / fire warning systems emergency shower / emergency cabinet
- fire-fighting water containment barriers gas detector
- other safety equipment according to the given specification
- earthing / potential equalisation





every unit tested for leakage flammable liquids, GHS categories 1 - 3 hazardous to aquatic environment, GHS categories 1 - 4

## **HAZARDOUS MATERIALS STORAGE FACILITIES**







## **MINI-CONTAINER-SYSTEM TYPE MCS**







MC 500 with fork pockets

	Volume in m <sup>3</sup>	<b>Dimensions</b> in mm (l x w x h)
MC 500	0,5	1000 x 1200 x 500
MC 1000	1,0	1000 x 1200 x 1045
MCG		300 x 1536 x 1300



MC 1000 with grab MCG

	-		
<b>me</b> n <sup>3</sup>	<b>Dimensions</b> in mm (I x w x h)	Load capacity in kg	<b>Weight</b> painted/galv. in kg
5	1000 x 1200 x 500	2000	106 / 122
0	1000 x 1200 x 1045	2000	138 / 150

### For separate collection of recyclables and waste materials

- conical construction with all round reinforced edging
- integrated pick-up points for use with a grab
- recessed crane eyes
- saves space
- can be stacked inside one another
- light weight
- controlled emptying using the hydraulic grab MCG

### Accessories

- fork pockets for pick-up by forklift truck
- aluminium snap-on cover, lockable (NOT stackable)
- grab MCG, hydraulic, tilt angle 150°
- trolley with 2 swivel + 2 fixed polyamide castors Ø 180 mm, one swivel castor with with brake - construction height 225 mm



MC with aluminium snap-on cover



Trolley for MC



Recessed crane eyes



MC 1000 with fork pockets



240 / ----

2000

## **HAZARDOUS MATERIALS CONTAINERS 8.2**



Special Waste Containers for solids and 142-143,147 paste-like substances

2.40

Special Waste Containers for solids, paste-

like substances and hazardous liquids









Supply and Disposal Containers 153-156



F FI

146

**Mobile Filling Stations** 



**Special Waste Containers** 



**Used Battery Containers** 



## **CARRIAGE OF DANGEROUS GOODS**



Among others, the following laws, regulations and guidelines must be observed when transporting materials that pose a threat to the environment.

"ADR"	European Agreement concerning the International Carriage of Dangerous Goods by Road
"RID"	Regulations concerning the International Transport of Dangerous Goods by Rail
"IMDG-Code"	International Maritime Dangerous Goods Code
"GGVSEB"	German Regulations concerning the International Carriage of Dangerous Goods by Road, Rail and Inland Waterways

Packaging Group Level Equivalent	Packing Group	Degree of Danger
Х	I	high
Y	Ш	medium
Z	Ш	low



1.5/26.32

IBC Intermediate Bulk Container

DIBt

German Centre of Competence for Construction

## Did you know that ...?

Large Packaging i.e. IBCs are subject to periodic inspection and testing at intervals of not more than two and a half years and five years. Stipulations are laid out in ADR 6.5.4.4 and BAM GGR 002.

We are an officially recognised inspection body, designated by BAM (Senior Scientific and Technical Federal Institute).



		S BAM
		aug-baged appendiction
A	NERKENNUNG / RECOGNITION	12222 Berley 7 +49 32 8000 0
N	R. / NO. D/BAM 4186	<ul> <li>-rbad allow 7 2227</li> </ul>
-	-	
Wer.	es Qualitätssicherungsprogramms für die Henstellung" von packungen" zur Beförderung gefährlicher Göter quality ansener programm für the manufacture" of rögelter är mit manuset at die genaus guess	
ι	Rechtsgrundlagen und Verfahrenzegeln / Logal boos auf promium	ules
u	Cefaingutverorbrung Straße, Eisenbahn und Binvenschriftlahr in d Bekanntmachung vom 80. Marz 2017 (BCBL 15. 70, 993), die Auch. Versindnung vom 7. Dezembar 2017 (BCBL 15. 3853) geändent worde burntma 9. und 4 der Versinbung	Artiket Za der n ist, § 8 Absatz 1
12	(BGBL 15. 3862, 2018 15. 131), § 12 Absatz 1 Nummer 4 dei Vierondhu	7. Dezember 2017
u	Senten regulation covering the transport of dampinus patch to well Lachtainkehn-Zulassungs-Ontourung in der Fassung der Belaurstnach (BGB 1: 5: 1220), die zuletzt durch Artikei 1 der Verordnung (Artensteinkehne normalise kein sit, § 78 Abakt 3 der Verordnung Germatinnenken normalise kein keinen der Artensen vorein beidt	

- 482) goldhoft worden ist, § 78 Abautz 3 ger Verschung, G. S. Sanger, S. Sanger
- Schmanzgenzumstern Lanatregets reSER- som 28. April 2019 (MdB, 2019, S. 434), gultig ab 01. Detaber 2019 Euclideren and the exclusion after CAVER, MILER
   Gefährigsbreget BAM-GCR 001, versiftereicht im Anton- und Mitteilungsbratt der BAM

## **SPECIAL WASTE CONTAINER TYPE SAP-1**





SAP 800-1 with dual code (Please see Accessories)

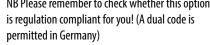
Finish:

### For the international transport of solids and paste-like substances according to ADR/RID and the IMDG code, packing groups I, II and III

- IBC according to DIN standard 30741, part 1
- construction made of 2 mm steel sheet, lid and base frame 2.5 mm steel sheet
- reinforced edging
- full-length fork sleeves
- sturdy stacking corners with crane lifting eyes
- suitable for pick-up by a pallet truck, forklift or crane
- spring-loaded lid with a seal
- 2 lid fasteners, lockable
- automatic lid lock in 270° position
- lid support in 70° position
- max. density 1.5 kg/l
- finish hot-dip galvanized or with additional painted finish (outside only)

### Accessories

- PE foil bags (50 bags/roll)
- PE inlay
- embossed company name
  - dual code NB Please remember to check whether this option is regulation compliant for your (A dual code is





SAP 800-3 with 2 lid fasteners (1 lockable)

### S UN-APPROVALS 11A/X/D/BAM 6007-BAUER/4960/ 4A/X/S/D/BAM 6917-BAUER

	Volume in l	<b>Dimensions</b> in mm (I x w x h)	Can be stacked	Total permitted weight in kg	Weight in kg
SAP 450-1	450	1200 x 1000 x 835	3 high	825	155
SAP 600-1	640	1200 x 1000 x 1053	3 high	1124	164
SAP 800-1	800	1200 x 1000 x 1235	3 high	1375	175
SAP 800-3	800	1200 x 1000 x 1235	3 high	1375	175

## **SPECIAL WASTE CONTAINER TYPE SAP**







SAP 800 with PE inlay (please see Accessories)

### For the international transport of solids and paste-like substances according to ADR/RID and the IMDG code, packing groups I, II and III

- IBC according to DIN standard 30741, part 1
- construction made of 3 mm steel sheet, lid and base frame 2.5 mm steel sheet
- reinforced edging
- full-length fork sleeves
- sturdy stacking corners with crane lifting eyes
- suitable for pick-up by a pallet truck, forklift or crane
- 4 lid fasteners, lockable
- spring-loaded lid with a seal
- automatic lid lock in 270° position
- lid support in 70° position
- max. density 1.5 kg/l
- finish hot-dip galvanized or with additional painted finish (outside only)

### Accessories

- PE foil bags (50 bags/roll)
- PE inlay
- embossed company name
- dual code
  - NB Please remember to check whether this option is regulation compliant for you! (A dual code is permitted in Germany)

### Individual construction on request e.g.

stainless steel



PE foil bags on a roll (please see Accessories)

### **S** UN-APPROVALS

(H) 11A/X/D/BAM 0410-BAUER/5148/ (H) 4A/X/S/D/BAM 10012-BAUER

	<b>Volume</b> in l	<b>Dimensions</b> in mm (I x w x h)	Can be stacked	Total permitted weight in kg	<b>Weight</b> in kg
SAP 450	450	1200 x 1000 x 835	3 high	868	185
SAP 600	640	1200 x 1000 x 1053	3 high	1175	200
SAP 800	800	1200 x 1000 x 1235	3 high	1430	215

## LARGE SALVAGE PACKAGING TYPE SAG



SAG 2100



SAG 2100 - Salvaging using a crane

SAG 800 - Salvaging using a forklift fitted with a Loading Hook type LH-I and a Drum Traverse type FT/MK





	<b>Volume</b> in l	<b>Ext. dimensions</b> in mm (I x w x h)	<b>Int. dimensions</b> in mm (I x w x h)	Can be stacked	Total permitted weight in kg	<b>Weight</b> in kg
SAG 800	800	1200 x 1000 x 1235	1040 x 840 x 925	3 high	1008	225
SAG 1500	1563	1565 x 1365 x 1235	1400 x 1200 x 925	2 high	1887	345
SAG 2100	2135	1565 x 1365 x 1560	1400 x 1200 x 1250	2 high	2486	390
SAG 2700	2870	1565 x 1365 x 1950	1400 x 1200 x 1640	2 high	3335	522

For handling damaged, broken or leaking packages of hazardous materials. For the international transport of liquids, solids or paste-like substances according to ADR/RID and the IMDG code, packing groups II and III.

- construction made of 3 mm steel sheet
- reinforced edging
- full-length fork sleeves
- sturdy stacking corners with crane lifting eyes
- suitable for pick-up by a pallet truck, forklift or crane
- 12 lid fasteners, lockable
- lid with special seal
- marking "SALVAGE" on two sides

### **Types available**

### **SAG 800**

- according to DIN standard 30741, part 1
- base frame and lid made of 2.5 mm steel sheet, with strengthening plates
- spring-loaded lid and lid support
- automatic lid lock in 270° position

### SAG 1500

- base frame and lid made of 3 mm steel sheet, with strengthening plates
- spring-loaded lid and lid support
- lid with integrated crane lifting eyes

### SAG 2100

- base frame and lid made of 3 mm steel sheet, with strengthening plates
- spring-loaded lid and lid support
- lid with integrated crane lifting eyes
- folding step on two sides

### SAG 2700

- base frame and lid made of 3 mm steel sheet, with strengthening plates
  - lid with integrated crane lifting eyes
  - folding step on two sides
  - lid with fork pockets to facilitate handling

### Accessories

PE foil bags (25 bags/roll)

### **S** UN-APPROVALS

SOAT/Y/D/BAM 14727-BAUER/4960/
 SOAT/Y/D/BAM 14809-BAUER/6010/
 SOAT/Y/D/BAM 14808-BAUER/6010/
 SOAT/Y/D/BAM 14807-BAUER/6010/

# **SPECIAL WASTE CONTAINER TYPE SAS**



For the international transport of waste aerosols according to ADR/RID and the IMDG code, packing groups II and III

- steel construction according to DIN standard 30741, part 1
- all-round louvre vents (splash water protected)
- water-tight up to 100 mm, measured from the floor of the container
- reinforced edging
- full-length fork sleeves
- sturdy stacking corners with crane lifting eyes
- suitable for pick-up by a pallet truck, forklift or crane
- lid fastener, lockable
- spring-loaded lid with a seal
- automatic lid lock in 270° position
- lid support in 70° position

SAS

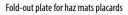
	Volume	Dimensions	Can be	Total permitted weight	Weight	<b>S</b> UN-APPROVALS
	in m <sup>2</sup>	in mm (l x w x h)	stacked	in kg	in kg	(I) FOA M/D/DANA 12004 DAUED/4000/
SAS 800	0,8	1200 x 1000 x 1235	3 high	678	178	(H) 50A/Y/D/BAM 12806-BAUER/4000/

# **TRANSPORT BOX FOR AEROSOL CANS TYPE STB 1000**



STB 1000







Lid lock

	<b>Volume</b> in l	<b>Dimensions</b> in mm (I x w x h)	
STB 1000	1000	1200 x 1000 x1235	





PE foil bag

Absorbent felt

<b>Dimensions</b>	Can be	Total permitted	<b>Weight</b>
n mm (l x w x h)	stacked	weight in kg	in kg
200 x 1000 x1235	3 high	732	180

### For the international transport of aerosols according to ADR/RID and the IMDG code, packing groups II and III

- sturdy steel construction based on DIN standard 30741, part 1 with integrated sump tray, liquid-tight welding, inset, wire mesh panels (20 x 20 mm)
- galvanized lid, can be opened from both sides, with 2 lid fasteners
- lid lock in 270° position
- full-length fork sleeves
- suitable for pick-up by pallet trucks or forklifts
- fold-out plate for haz mats placards on two opposite sides
- absorbent felt is clamped to the floor using a special fixture and can easily be changed using the lever

#### Accessories

- PE foil bag (needled), air permeable
- absorbent felt

# **9** UN-APPROVALS

(H) 50A/Y/D/BAM 12019-BAUER/3000/

# HAZARDOUS MATERIALS CONTAINERS TYPE SC



#### For the international transport of hazardous liquids, solids or paste-like substances according to ADR/RID and the IMDG code, packing groups I, II and III

- cylindrical construction with square frame for stacking, low filling height, easy to clean
- fill opening Ø 610 mm
- Iockable dome cover with 8 butterfly bolts, can be held in 90° position
- suitable for pick-up by a pallet truck, forklift or crane
- transport dimensions (800x800 mm)

#### Accessories

funnel with stainless steel sieve

	Volume in l	<b>Dimensions</b> in mm (I x w x h)	Can be stacked	Total permitted weight in kg	<b>Weight</b> in kg
SC 240	240	800 x 800 x 1095	3 high	534	134
SC 285	285	800 x 800 x 1250	3 high	542	142

S UN-APPROVALS	
(h) 1A2/X/D/10089 +90+91+92-BAUEF	2

# SPECIAL WASTE CONTAINER TYPE ASF/P 100-2





Funnel with filling pipe



eve



Lid seal

For the international transport of hazardous liquids, solids or paste-like substances according to ADR/RID and the IMDG code, packing groups I, II and III. Collection and storage of flammable liquids with a flashpoint >55°C

- steel construction according to DIN standard 30742
- cylindrical construction
- fork pockets
- sturdy stacking corners with crane lifting eyes
- suitable for pick-up by a pallet truck, forklift or crane
- safety dome cover (DN 396) with 6 butterfly bolts and a seal
- automatic lid lock in 180° position
- the entire width is used for filling and emptying
- max. density 2.0 kg/l

## Accessories

funnel with filling pipe and sieve (can be used as a collecting container for flammable liquids of GHS-categories 1-3). This ruling applies to Germany, please check legislation for your area.

## **S** UN-APPROVALS

(H) 1A2/X1.7/250/D/BAM 8724-BAUER (H) 1A2/X/S/D/BAM 8723-BAUER

Finish:

	Volume in l	<b>Dimensions</b> in mm (I x w x h)	Total permitted weight in kg	<b>Weight</b> in kg
ASF/P 100-2	88	540 x 440 x 925	231	52

hot-dip galvanized

# **SPECIAL WASTE CONTAINER TYPE SP**



#### For the international transport of hazardous solids and paste-like substances according to ADR/RID and the IMDG code, packing groups II and III


- construction made of 2 mm steel sheet
- base frame, suitable for pick-up by pallet trucks or forklifts
- top frame with stacking corners and crane lifting eyes
- removable lid with seal and fastenings, can be locked

**S** UN-APPROVALS

(H) 1A2/Y/D/BAM 8821+22-BAUER

	<b>Volume</b> in l	<b>Dimensions</b> in mm (I x w x h)	Can be stacked	Total permitted weight in kg	<b>Weight</b> in kg
SP 100	100	550 x 550 x 745	4 high	185	33
SP 240	240	730 x 730 x 975	3 high	370	79

# **HAZARDOUS MATERIALS CONTAINER TYPE SF**



# **SPECIAL WASTE CONTAINER TYPE ASK 540-4**



# For the international transport of hazardous liquids according to ADR/RID and the IMDG code, packing groups II and III

- IBC according to DIN standard 30741, part 1
- outer container made of steel sheet, inside surface painted with acid-resistant paint
- changeable PE-inner with screw-on lid
- reinforced edging
- full-length fork sleeves
- sturdy stacking corners with crane lifting eyes
   suitable for pick-up by a pallet truck, forklift or
- crane
- spring-loaded lid with a seal
- 2 lid fasteners, lockable
- automatic lid lock in 270° position
- lid support in 70° position
- dipstick to register any leakage
- max. density 1.9 kg/l



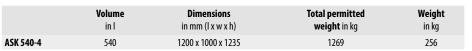
Steel outer container and PE-inner with screw-on lid



Dipstick to register any leakage



Automatic lid lock





Full-length fork sleeves



Stacking corners with crane lifting eyes



Spring-loaded lid with a seal

S UN-APPROVALS
(h) 31HA1/Y/L/SNCH/16A001/BAUER/3000/

Finish: hot-dip galvanized

# **SPECIAL WASTE CONTAINER TYPE SAF**



### For the international transport of hazardous liquids according to ADR/RID and the IMDG code, packing groups II and III

- according to DIN standard 30741, part 2
- sturdy construction made of 3 mm steel sheet
- fill opening Ø 457 mm with lockable dome cover
- dome cover, either centered or off-centre
- pressure relief valve 3/4", 0.5 bar
- 2" coupling with plug
- suitable for pick-up by a pallet truck, forklift or crane
- max. density 1.5 kg/l

#### Accessories

- funnel with stainless steel sieve
- embossed company name
- wing nut wrench

#### Individual constructions on request e.g.

stainless steel

SAF 1000



Centered dome



Off-centre dome cover



SAF 450



Funnel with stainless steel sieve (accessory)



Wing nut wrench (accessory)





SAF SAF with Sump Tray type AW 1000 (please refer to page 94)

## **S** UN-APPROVALS

(R) 31A/Y/D/BAM 0151-BAUER/3585/ (R) 31A/Y/D/BAM 7338-BAUER/3585/

Finish: hot-dip galvanized

# **DUO-CONTAINER TYPE DC**





DC 450

### For the international transport of hazardous liquids according to ADR/RID and the IMDG code, packing groups II and III

- according to DIN standard 30741, part 2
- comprised of an inner and an outer container
- no sump tray required
- fill hole Ø 457 mm with lockable dome cover
- pressure relief valve 3/4", 0.5 bar
- 2 x 2" coupling with plug
- dipstick to register any leakage
- folding step
- suitable for pick-up by a pallet truck, forklift or crane
- max. density 1.8 kg/l
- collection and storage both indoors and outdoors

#### **Types available**

#### DC 450 approved for

- liquids that are hazardous to the aquatic environment, GHS categories 1 4
- when fitted with a funnel and sieve (please see Accessories), the Duo-Container can also be used as a collecting container for flammable liquids of GHS categories 1 - 3

#### DC 1000 approved for

flammable liquids with a flashpoint > 55° C

#### Accessories

- funnel with stainless steel sieve
- embossed company name
- wing nut wrench

#### Individual constructions on request e.g.

stainless steel

# **S** UN-APPROVALS

(H) 31A/Y/D/BAM 12672-BAUER/10200/ (H) 31A/Y/D/BAM 12673-BAUER/10200/

	<b>Volume</b> in l	<b>Dimensions</b> in mm (I x w x h)	Can be stacked	<b>Total permitted weight</b> in kg	<b>Weight</b> in kg
DC 450	450	1200 x 1000 x 860	3 high	1100	290
DC 1000	1000	1200 x 1000 x 1545	3 high	2230	430

Wing nut wrench

Funnel with stainless steel

sieve

# **COLLECTING CONTAINER TYPE ASB**



ASB 450-I



ASB 450-II



ASB 250

For the international transport of hazardous liquids according to ADR/RID and the IMDG code, collection and storage of flammable liquids of GHS-categories 1 - 3

- outer container serves as a containment sump with lid
- lockable lid with gas compression springs
- inner tank (screwed to outer)
- fill hole Ø 400 mm
- funnel and stainless steel sieve
- dipstick to register any leakage
- pressure relief valve 34"
- suitable for pick-up by a pallet truck, forklift or crane
- can be used indoors or outdoors
- max. density 1.8 kg/l

#### Accessories

## Finish

	Inner tank	Outer tank
	4 mm	2 mm
1.	hot-dip galvanized	hot-dip galvanized
2.	stainless steel	hot-dip galvanized
3.	stainless steel	stainless steel

fill or suction pipe with 2" coupling, threaded coupling and cap

- inner tank with sump under suction pipe
- 1" threaded coupling with plug
- embossed company name

<b>S</b> UN-APPROVALS
-----------------------

#### 🛞 31A/Y/D/BAM 0137-0142-BAUER/4000

	Volume in I	<b>No. of</b> inner tanks x litre	<b>Dimensions</b> in mm (I x w x h)	Can be stacked	<b>Weight</b> in kg
ASB 250	250	1 x 250	790 x 815 x 830	3 high	193
ASB 450-I	450	1 x 450	1200 x 885 x 830	3 high	263
ASB 450-II	450	2 x 225	1200 x 885 x 830	3 high	310

Finish:

hot-dip galvanized stainless steel

151

# HAZARDOUS MATERIALS CONTAINER TYPE SCD



For the international transport of hazardous
liquids according to ADR/RID and the IMDG
code, packing groups II and III as well as
collection and storage

- outer container (with frame) serves as a containment sump
- with inner tank (screwed in), stacking frame and dome cover
- fill hole Ø 610 mm
- Iockable dome cover with 8 butterfly bolts, can be held in 90° position
- funnel with fill pipe
- with dipstick to register any leakage
- max. density 1.8 kg/l
- suitable for pick-up by a pallet truck, forklift or crane

#### Accessories

embossed company name

	Volume in l	<b>Dimensions</b> in mm (I x w x h)	Can be stacked	Filling height in mm	Total permitted weight in kg	<b>Weight</b> in kg
SCD 240	240	800 x 800 x 1095	3 high	938	627	195
SCD 285	285	800 x 800 x 1250	3 high	1093	725	212

# TANK CONTAINER TYPE TCB



	Volume	<b>Dimensions</b>	Can be	<b>Total permitted weight</b>	<b>Weight</b>
	in l	in mm (I x w x h)	stacked	in kg	in kg
TCB 1000	1000	1200 x 1000 x 1600	3 high	1780	280

hot-dip galvanized

# **9** UN-APPROVALS

(H) 31A/Y/D/BAM 12669-BAUER/4470/ (H) 31A/Y/D/BAM 12670-BAUER/4470/

# For the international transport of hazardous liquids according to ADR/RID and the IMDG code, packing groups II and III

- according to DIN standard 30741, part 2
- construction made of 3 mm steel sheet, floor: 5 mm
- discharge via 2" drain-cock in floor
- dome cover with 6 ring nuts, lockable
- fill hole Ø 457 mm
- 3/4" pressure relief valve 0.5 bar
- suitable for pick-up by a pallet truck, forklift or crane
- folding step
- max. density 1.5 kg/l

#### Accessories

embossed company name

### Individual constructions on request e.g.

- stainless steel
- 2 x 2" coupling with plug

# **S** UN-APPROVALS

Finish:

# **COLLECTING CONTAINER FOR WASTE OIL TYPE ASO-D 800**



# Collection, storage and disposal of waste oil and flammable liquids with a flashpoint > 55° C

- double wall design container/sump combination.
   Sturdy, safe steel outer provides 100% spill containment; dipstick to register any leakage
- synthetic lid can be locked in position; container can be locked using a latch (available as an accessory, it is not part of the standard scope of supply)
- inner container with a 40 litre fill tray accross the entire surface area; helps reduce the risk of dirtying and facilitates filling
- level indicator
- dipstick to control the fill level
- 1 <sup>1</sup>/<sub>2</sub>" aeration valve
- 2" tank truck coupling including immersion pipe for suction discharge
- for use indoors or outdoors
- National Technical Approval Z-38.11-70 DIBt compliant

#### Accessories

- air pipe
- latch

ASO-D 800



Fill tray and 2" tank truck coupling



Level indicator / overfill safety feature



ASO-D 800 with air pipe



Aeration valve



Dipstick to control the fill level



Synthetic lid that locks in position and can be locked using a latch

	Volume	Dimensions	Total permitted weight	Weight
	in l	in mm (l x w x h)	in kg	in kg
ASO-D 800	800	1200 x 1220 x 1070	1000	194

# **MOBICONT TYPE M 800**







Filling/extraction lid

Square lock

Funnel for filling

# Supply and disposal of flammable liquids with a flash point > 55° C.

# International transport of hazardous liquids according to ADR/RID and the IMDG code, packing groups II and III

- sturdy, conical outer container made of 3 mm steel sheet that protects inner container and provides 100% spill containment
- dipstick to test for leakage
- 100 mm ground leeway
- sturdy, changeable inner tank made of PE
- suitable for pick-up by a pallet truck, forklift or crane
- easy to clean

#### Accessories

- 2-part galvanized lid, with stacking corners, can be locked
- square lock or cylinder lock
- filling/extraction lid with 2 x 2", 1 x <sup>1</sup>/<sub>2</sub>" and 1 x 3/4" thread
- 2 swivel + 2 fixed polyamide castors
   Ø 180 mm, one swivel castor with brake
   construction height 225 mm
- manual or electric pumps
- level indicator

- funnel for filling
  - further accessories available on request

M 800 with manual pump



M 800 with electric pump



Mobile oil supply for machines

154



**9** UN-APPROVALS

## 🖁 31HA1/Y/D/BAM 14263-BAUER/3344/

	Volume in l	Dimension	s in mm (l x w x h)	Can be stac	ked Wei	<b>ght</b> painted / galv. in kg
M 800	800	1200 x	1000 x 1145	3 high		220 / 240
Finish:	RAL 2000	RAL 3000	RAL 5012	RAL 6011	RAL 7005	hot-dip galvanized

# **MOBICONT TYPE MO 800**





Volume in l

800



- (1) encased hose retractor reel with 8 m hose DN 13
- (2) electric pump 230 V, cable with plug, including suction hose
- (3) level indicator for storage
- (4) 2" filling coupling
- (5) manual flow counter
- (6) 1" aeration/vent valve
- (7) 1" stopcock

**Dimensions** in mm (I x w x h) 1200 x 1000 x 1635

#### Mobile oil supply for manufacturing, approval for storage and transport

- sturdy, conical outer container made of 3 mm steel sheet that protects inner container and provides 100% spill containment, including dipstick to test for leakage
- sturdy, changeable inner made of PE, with screw-on lid Ø 215 mm
- drip tray
- suitable for pick-up by a pallet truck, forklift or straddle stacker

#### Accessories

 2 swivel + 2 fixed polyamide castors Ø 180 mm, one swivel castor with brake – construction height 225 mm

### **S** UN-APPROVALS

### 🛞 31HA1/Y/D/BAM 14263-BAUER/3344/

Weight painted / galv. in kg 251 / 276

# **MOBICONT TYPE MW 800**

M0 800







MW as "twin tank system" for additional capacity (individual construction)



#### Individual constructions on request

					S UN-APPROVALS
	Volume in l	Dimensions in mm (I x w x h)	Can be stacked	Weight painted /galv. in kg	(1) 2111A1 N/D/DAM 14262 DAUED/2244/
MW 800	800	1285 x 1015 x 1310	3 high	271 / 286	(H) 31HA1/Y/D/BAM 14263-BAUER/3344/

Finish: RAL 2000 RAL 3000 RAL 5012 RAL 6011 RAL 7005 hot-dip galvanized	
	Finish:

Heating fuel supply for hot air heaters,

- both indoors and outdoors
- sturdy, conical outer container made of 3 mm steel sheet that protects inner container and provides 100% spill containment, including dipstick to test for leakage
- sturdy, changeable inner tank made of PE
- filling/extraction lid with 2 x 2", 1 x ½" and 1 x 3/4" thread
- suitable for pick-up by a pallet truck, forklift or crane
- galvanized lid, lockable, with stacking corners and lid support - covers the containment sump
- square lock or cylinder lock

#### Accessories

- tank heating (with expertise issued by the German "TÜV")
- 2 swivel + 2 fixed polyamide castors
   Ø 180 mm, one swivel castor with brake
   construction height 225 mm
- filling/extraction lid with fittings such as
  - (1) filling coupling
  - (2) tank heating
  - (3) Euroflex 3 tank fitting
  - (4) anti-siphon valve
  - (5) aeration/vent valve
  - (6) level indicator

# **MOBICONT TYPE MD 800**



MD 800 with electric pump



### Mobile diesel supply for building site vehicles, machinery, equipment etc. International transport of hazardous liquids according to ADR/RID and the IMDG code, packing groups II and III

- sturdy, conical outer container made of 3 mm steel sheet that protects the inner container and provides 100% spill containment
- including dipstick to test for leakage
- 100 mm ground leeway
- sturdy, changeable inner made of PE
- filling/extraction lid with 2" filling coupling, vent valve, suction hose, stopcock for the pump connection, screw-in dipstick
- lockable hood with gas compression springs
- suitable for pick-up by a pallet truck, forklift or crane

#### Accessories

- manual or electric pumps
- 2 swivel + 2 fixed polyamide castors
   Ø 180 mm, one swivel castor with brake
  - construction height 220 mm
- level indicator
- limit indicator
- loading traverse
- further accessories on request

MD 800 with manual pump





S UN-APPROVALS

# (H) 31HA1/Y/D/BAM 14263-BAUER/3344/

MD 800 with manual pump		MD 800 with lo	ading traverse			
	Volume in l		Dimensions in mm (I x	w x h)	<b>Weight</b> p	oainted /galv. in kg
MD 800	800		1225 x 1025 x 1625	i	:	253 / 278
6 Finish:	RAL 2000	RAL 3000	RAL 5012	RAL 6011	RAL 7005	hot-dip galvanized

# MINI-TANK TYPE MT 235



MT 235 with manual pump

	Volume	Dimensions	Can be	Total permitted weight	Weight	S UN-APPROVALS
	in l	in mm (l x w x h)	stacked	in kg	in kg	(h) 31A/Y/D/BAM 12671-BAUER/4470/
MT 235	235	800 x 800 x 1250	3 high	725	220	(n) 5 TA/ Y/D/ DAMI 120/ I-DAUEK/44/U/

# FUEL CONTAINERS TYPE MT-E 300-430



	Volume in l	<b>Dimensions</b> in mm (l x w x h)	Floor area in mm (l x w)	Total permitted weight in kg	<b>Weight</b> (empty) without pump in kg
MT-E 300	300	1060 x 877 x 888	1000 x 800	535	171
MT-E 430	430	1060 x 877 x 888	1000 x 800	685	171

Suitable for filling building site vehicles and machinery, equipment etc. For the international transport of hazardous liquids according to ADR/RID and the IMDG code, packing groups II and III. For the storage of flammable liquids of GHS-categories 1 - 3

- outer container has a frame and provides 100% spill containment
- inner tank (screwed to outer container) with stacking frame, dome cover and fittings
- dipstick to register any leakage
- 2" coupling for pump
- filling coupling with threaded connection
- aeration valve
- can be locked
- suitable for pick-up by a pallet truck, forklift or crane
- for indoor and outdoor use

#### Accessories

- manual and electric pumps
- level indicator

Mobile, single-walled tank for diesel and fuel oil supply for building site vehicles and machinery. ADR 1.1.3.1. c) compliant (exemptions related to the nature of the transport operation).

- sturdy welded construction
- Iockable spring-loaded lid
- 100 mm ground leeway
- swivel crane eyes for crane handling and securing loads
- 2" threaded coupling with cap
- pressure relief valve and air aeration valve
- 1" pump coupling with stopcock
- 12V 24V pump, with automatic nozzle and a 4.0 m long hose

#### Accessories

- manual or electric flow counter
- level indicator

# FUEL CONTAINERS TYPE MT 450-1000



MT 450 with electric pump



MT 1000 with electric pump



	<b>Volume</b> in l	<b>Dimensions</b> in mm (I x w x h)	Floor area in mm (l x w)	Total permitted weight in kg	Weight (empty) without pump in kg
MT 450	450	1060 x 880 x 890	1000 x 800	775	239
MT 600	600	1360 x 880 x 890	1300 x 800	990	280
MT 1000	1000	1660 x 880 x 1100	1600 x 800	1557	356

Mobile diesel and fuel oil supply for building site vehicles, machinery, equipment. For the international transport of hazardous liquids according to ADR/RID and the IMDG code, packing groups II and III

- outer container provides 100% spill containment including dipstick to register leakage
- inner tank (screwed to outer container) i.e. can be renewed, with opening for cleaning
- lockable spring-loaded lid
- 100 mm ground leeway
- swivel crane eyes for crane handling and securing loads
- 2" threaded coupling with cap, 1" pump coupling with stopcock
- pressure relief valve and airation valve
- no haz mats licence required for Germany
   check YOUR stipulations!

#### Accessories

- manual pump
- electric pumps 12 V / 24 V / 230 V
- manual or electric flow counter
- level indicator
- limit indicator
- loading traverse

# S UN-APPROVALS

hot-dip galvanized

Finish:

# **USED BATTERY CONTAINERS**



SAP 600 K



#### SAP 601 K

|--|--|

# **SAP 600 K**

### For the international transport of used batteries

- sturdy construction made of 3 mm steel sheet according to DIN standard 30741, part 1
- lockable spring-loaded lid and support in 70° position
- lid locks automatically in 270° position
- changeable PE-inner that fits over container rim, resistant to sulphuric acid; robust and hard-wearing
- lid: inside surface coated
- suitable for pick-up by a pallet truck, forklift or crane
- battery case as stipulated in packing instructions P 801 and P 801a

#### Individual construction for lithium-ion batteries on request



**S** UN-APPROVALS

🛞 11 A/Y/D/BAUER/BAM 0348/4445/


# **SAP 601 K**

### The correct way to collect and store batteries

- sturdy construction made of 3 mm steel sheet
- changeable PE inlay that fits over container rim, resistant to sulphuric acid; robust and hard-wearing
- lid support in 70° position
- suitable for pick-up by pallet trucks or forklifts
- battery case as stipulated in packing instructions P 801 and P 801a

	Volume in l	<b>Dimensions</b> in mm (l x w x h)	Can be stacked	Total permitted weight in kg	<b>Weight</b> in kg
SAP 600 K	620	1200 x 1000 x 1055	3 high	1224	214
SAP 601 K	620	1120 x 960 x 920	3 high	1124	156

# LITHIUM-ION STORAGE CONTAINER TYPE LIL





# Safe storage of damaged or defective Li-lon batteries

- sturdy construction made of steel sheet
- lockable, spring-loaded lid with handle
- lid support in 70° position (LIL 220, LIL 280)
- changeable inner container
- ideal fire protection provided by PyroBubbles<sup>®</sup> (patented material) used to fill the cavity between the inner and outer container and also under the lid.
- 100 mm ground leeway for pick-up by a pallet truck or forklift
- stacking corners, can be stacked 3 high
- 1 or 2 lid fasteners (depending on the size)

#### Accessories

2 swivel + 2 fixed polyamide castors
 Ø 100 mm, one swivel castor with brake
 – construction height 125 mm (all sizes EXCEPT LIL 30)



LIL 280

LIL 90 with castors

	Volume in l	<b>Inside dimensions</b> (I x w x h) in mm	<b>External dimensions</b> (I x w x h) in mm	Can be stacked	Load capacity in kg	<b>Weight</b> in kg
LIL 30	30	215 x 365 x 390	400 x 600 x 750	3 high	100	78
LIL 90	90	415 x 565 x 390	600 x 800 x 750	3 high	200	131
LIL 220	220	1015 x 565 x 390	1200 x 800 x 750	3 high	400	217
LIL 280	280	1015 x 745 x 370	1200 x1000 x750	3 high	400	261

# **TRANSPORT PALLET TYPE TP**



TP

Dimensions in mm (I x w x h) 1200 x 1000 x 1200

# LOADING AID TYPE LAB



### **Especially designed for transporting** drums - max. 8 x 120 l - or 8 units Special Waste Container type ASF/P 100-2

Weight in kg 127

- sturdy frame with full-length fork sleeves
- suitable for pick-up by a pallet truck or forklift
- cage comprising 3 wire mesh sides and double doors with a latch and locking mechansim at the front
- door stop engages in 180° position
- metal bands fitted to rear and side walls so loads can be secured
- can be stacked with hazardous materials containers measuring 1200 x 1000 mm according to DIN standard 30741









Latch (at the top)

	<b>Inside dimensions</b> (I x w x h) in mm	<b>External dimensions</b> (I x w x h) in mm	<b>Extra load</b> in kg	<b>Total permitted weight</b> in kg	<b>Weight</b> in kg
LAB	930 x 1036 x 1360	1200 x 1000 x 1600	4000	2150	150

# FLUORESCENT TUBE BOX TYPE AL



	Max. no. of fluorescent strips	Dimensions in mm (I x w x h)	Can be stacked	<b>Weight</b> in kg
AL-D 150	approx. 320 pieces Ø 25 mm / approx. 150 pieces Ø 37 mm	1700 x 465 x 585	3 high	27
AL-D 200	approx. 320 pieces Ø 25 mm / approx. 150 pieces Ø 37 mm	2100 x 465 x 585	3 high	31

# FLUORESCENT TUBE BOX TYPE SL



	Max. no. of fluorescent light tubes	<b>Dimensions</b> in mm (I x w x h)	Can be stacked	<b>Weight</b> painted /galv. in kg
SL 150	approx. 1100 pieces Ø 25 mm / approx. 500 pieces Ø 37 mm	1700 x 770 x 1125	3 high	161 / 174
SL-D 150	approx. 1100 pieces Ø 25 mm /approx. 500 pieces Ø 37 mm	1700 x 770 x 975	3 high	148 / 160
SL 200	approx. 1100 pieces Ø 25 mm / approx. 500 pieces Ø 37 mm	2100 x 770 x 1125	3 high	189 / 203
SL-D 200	approx. 1100 pieces Ø 25 mm / approx. 500 pieces Ø 37 mm	2100 x 770 x 975	3 high	174 / 188
SL-N 220	approx. 450 pieces Ø 25 mm / approx. 200 pieces Ø 37 mm	2300 x 800 x 530	3 high	138 / 150

# Collection and transport of used fluorescent strips

- tested and ADR/RID 1.1.3.10 c) compliant
- SNCH test certificate
- sturdy construction made of aluminium
- light weight unit
- 100 mm ground leeway for pick-up by a pallet truck or forklift
- stacking corners
- folding handle at each end
- removable lid
- 2 lockable lid fasteners



# Collection and transport of used fluorescent strips

- tested and ADR/RID 1.1.3.10 c) compliant
- SNCH test certificate
- sturdy construction made of steel sheet
- 100 mm ground leeway for pick-up by a pallet truck or forklift
- stacking corners with lifting crane lifting eyes
- lockable

#### **Types available**

#### SL

with galvanized door

#### SL-D

with galvanized door and lid, manual lid stay

### SL-N

- with galvanized lid and gas compression springs
   separate compartment for energy saving light bulbs
- removable dividing wall
   also suitable for long tanning tubes

#### Accessories

- retrofit kit for non-ADR compliant boxes type SL and SL-D
- removable tray for separate collection of batteries, energy saving bulbs, accumulators etc. for SL-D

RAL 6011

# **EXAMPLES OF CUSTOMIZED PRODUCTS**













